Varieties of Grain Crops 2024

Table of Contents

Regional Variety Testing Locations	2
Testing Varieties in Saskatchewan	4
What Are Plant Breeders' Rights?	5
Seed Quality and Seeding Rates	6
Interpreting Seed Test Results	7
Seed Quality and Seed-Borne Diseases	8
Plant Disease Resistance	9
Fusarium-Damaged Kernels	9
Relative Maturity	
General Seed Facts	11
Safe Rates of Seed-Placed Fertilizer	11
Cereal Crops	
Wheat	12
Durum Wheat	14
Triticale	
Fall Rye	
Winter Wheat	
Interpreting Resistance to Sprouting in Wheat	
Malting Barley	
Feed and Food Barley	
2024-2025 Recommended Malting Barley Varieties	
Oat	
Canary Seed	22
Other Crops	
Buckwheat, Caraway, Coriander, Fenugreek, Safflower,	22
Quinoa	23
Pulse Crops Lentil	24
Chickpea	
Field Pea	
Dry Bean	
Soybean (Herbicide-Tolerant)	
Soybean (Conventional)	
Inoculants and Nitrogen Fixation	
Faba Bean	
Oilseed Crops	00
Flax	31
Camelina	
Mustard	
Sunflower	
Key Factors for Selecting a Canola Variety	
Forage Crops	
Annual and Perennial Forages	36
Breeding Institutions and Seed Distributors	

Symbols and Abbreviations Used:

- § Variety may not be described in 2025
- --- Insufficient test data to describe
- na Not applicable
- Applied for PBR protection at time of printing (UPOV'91)
- Plant Breeders' Rights (UPOV'78) at time of printing
- Plant Breeders' Rights (UPOV'91) at time of printing
- VUA Variety Use Agreement in effect

Relative Maturity: VE = Very Early, E = Early, M = Medium, L = Late, VL = Very Late

Agronomic Rating: VG = Very Good, G = Good, F = Fair, P = Poor, VP = Very Poor

Disease Resistance: R = Resistant, MR = Moderately Resistant, I = Intermediate Resistance, MS = Moderately Susceptible, S = Susceptible

The information contained herein is provided by the Saskatchewan Advisory Council on Grain Crops. To reproduce this information in whole or in part, permission must be obtained from the council. Please contact the Ministry of Agriculture, Crops and Irrigation Branch, c/o Matthew Struthers at 306-787-4664, or *matt.struthers@gov.sk.ca*.

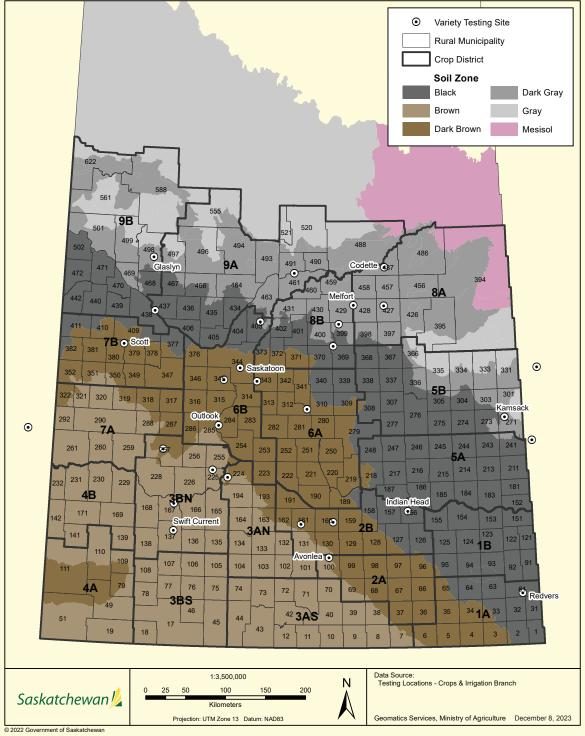
Accessing Public Release Varieties

Breeder seed of public release varieties is available to anyone (including producers and seed growers) for multiplication, increase and marketing. There are no royalties or seed marketing agency fees attached to use or sale of seed produced from breeder seed of public release varieties. While subsequent seed production may be Pedigreed, this is the buyer's choice and the buyer may increase the seed of public release varieties in any way they wish (only pedigreed seed can be sold by variety name, for most major crop kinds). To purchase breeder seed of public release varieties, contact the breeding institution listed in the Breeding Institution and Seed Distributors listings on pages VR37 to VR39.

Legal Disclaimer

This guide is for informational purposes only. The information presented is based on aggregated data and observations, but significant individual variations may occur due to conditions such as farm management practices, climate, soil type and geographical location. While reasonable care was exercised in the preparation of the guide, no guarantees or warranties regarding the accuracy, reliability or completeness of the information are given. This guide may not reflect the newest information available and may not be regularly updated. It is the sole responsibility of the user to evaluate the accuracy and appropriateness of the information.

Regional Variety Testing Locations



The cropland of Saskatchewan has been divided into four areas based roughly on agro-climatic conditions. Crop yields can vary from area to area. In choosing a variety, producers will want to consider the yield data in combination with marketing and agronomic factors. **Area 1:** Drought is a definite hazard and high winds are common. Sawfly outbreaks often occur in this area. Cereal rust may be a problem in the southeastern section.

Area 2: Drought and sawfly may be problems in the western and central sections of the area. Cereal rust may be a problem in the southern section.

Area 3: Sawfly can also be a problem. Drought is not as likely to be a problem in this area, particularly in the east. Cereal rust may occur in the eastern portion. The frost-free period can be fairly short in the northern section.

Area 4: Rainfall is usually adequate for crop production. However, early fall frosts and wet harvest conditions are frequent problems. Note About Dividing Lines:

The dividing lines do not represent distinct changes over a short distance. The change from one area to another is gradual.

Regional Variety Testing in Saskatchewan relies on support from many organizations, including:

















The Saskatchewan Advisory Council on Grain Crops (SACGC) and the Saskatchewan Variety Performance Group (SVPG) coordinate, supervise and review the collection, analysis and reporting of information in this booklet. Membership consists of representatives from:

- Saskatchewan Ministry of Agriculture
- · Seed Companies
- Saskatchewan Seed Growers' Association
- Crop Commissions

- · Agriculture and Agri-Food Canada
- Crop Development Centre
- University of Saskatchewan
- Saskatchewan Crop Insurance Corporation

SACGC and SVPG gratefully acknowledge the contributions of all individuals and organizations involved in the generation and publication of this information.

Testing Varieties in Saskatchewan

By The Ministry of Agriculture

Regional testing of crop varieties is conducted to provide producers with information on the agronomic performance of varieties under different agro-climatic conditions. Saskatchewan producers will continue to have the opportunity to evaluate the newest grain crop varieties and their suitability for production in different regions of the province. Many funders contribute to variety testing in Saskatchewan.

The Ministry of Agriculture provides \$100,000 toward a testing program that is based on industry-government partnership. Technical and in-kind support is also provided by Agriculture and Agri-Food Canada, Saskatchewan Crop Insurance Corporation and The Western Producer, publisher of the *2024 SaskSeed*[®] *Guide*.

The Saskatchewan Variety Performance Group (SVPG) administers the program for spring cereals, fall rye and flax. SVPG is composed of representatives from the seed industry, producers, breeders and government agencies. The Saskatchewan Seed Growers' Association administers the funds for SVPG. Crop coordinators manage the data and provide expertise for their respective crops. An entry fee system is used, in which variety owners or companies with the distribution rights to a particular variety pay a portion of the cost of having the variety tested. The Saskatchewan Seed Growers' Association, Saskatchewan Wheat Development Commission, Saskatchewan Barley Development Commission. Saskatchewan Oat Development Commission, SaskFlax and Saskatchewan Cattlemen's Association collectively

Grower dollars at work testing varieties of grain crops across Saskatchewan. Variety results are reviewed and approved by SACGC to ensure information published is based on sound scientific principles.

provide more than \$200,000 to the core program. Supplementary funds enhance the core program.

Saskatchewan Pulse Growers (SPG) funds the pulse and soybean regional variety trials for Saskatchewan growers. For the 2023 trials, this funding was approximately \$354,200 which is partially off-set by entry fees for varieties entered into the trials. SPG collaborates with 14 research organizations at 23 locations to conduct the trials, including the Crop Development Centre at the University of Saskatchewan, Agriculture and Agri-Food Canada research stations, provincial AgriARM sites, the Canada-Saskatchewan Irrigation Diversification Centre, New Era Ag Research, Chinook Applied Research Association, Parkland Crop Diversification Foundation, SM Ag Research, Palliser Triangle Research, Discovery Ag Research and the Conservation Learning Centre.

The results from all variety trials of all crop kinds tested are reviewed by the Saskatchewan Advisory Council on Grain Crops (SAC-GC), which also updates disease and other agronomic information and approves the data prior to inclusion in this publication.

Relative yield of varieties

Trials are conducted using uniform protocols and standard check varieties. Data is collected from as many sites as are available and statistically analyzed. Results in this publication are aggregated over a number of years and on an area basis for most crops.

Grain yield is a function of genetic and non-genetic factors. Variety trials are designed to measure yield differences due to genetic causes. It is important to minimize variability due to non-genetic factors such as moisture, temperature, transpiration, weeds, diseases and other pests. Experimental design uses replication (repeated plantings of the varieties) and randomization (the position of the varieties within the test is assigned by chance) to estimate the precision with which the genetic factors can be measured.

Relative yield is the yield of one variety expressed as a percentage of the check variety. Yields obtained in these trials are not identical to those obtained in commercial production. However, the relative ranking of these varieties compared to the check variety, obtained over a number of years at several locations, would remain the same regardless of whether the grain yield was measured in small plots or large-scale fields. Relative yield is the best estimate of expected yield advantage in the areas indicated.

Considerations For New Variety Selection

There are various factors to consider when selecting a new variety and it all depends on what your main priority is. Some factors to consider include:

- Market Identify your target market and make sure the variety selected matches the specifications and quality expected by your buyers, such as seed size, colour, functionality and other attributes.
- Maturity Identify realistic expectations on maturity needed to achieve optimum yield and quality in your region.
- Disease resistance Select varieties with better resistance for high-risk areas or fields. Resistance helps with disease management, but may or may not reduce the reliance on fungicide application.
- Herbicide tolerance Consider the weeds or volunteers that may be present in the field to determine if herbicide-tolerant options are a good choice.
- Seed size If seed size does not affect the market choice, then consider the seeding costs of the variety. Smaller-seeded varieties
 are usually cheaper to seed and have fewer production issues with plugging seeding equipment and other operations. Faba beans
 are a good example where seed size may be an important consideration.
- Crop growth habit and other physiological factors Factors such as growth habit (determinate or indeterminate), plant height, standability, harvest management and quality parameters such as resistance to sprouting, seed coat breakage and bleaching.
- Yield This is often the highest priority, as it directly relates to the ultimate goal of net return. In some cases, the advantages and higher performance of new varieties may not necessarily translate into higher yield, due to environment or management practices. If all other factors have been considered, then use yield potential as the deciding factor.

What Are Plant Breeders' Rights?

By The Ministry of Agriculture

The goal of the Plant Breeders' Rights (PBR) legislation is to encourage investment and innovation in the crops sector. There are many ways to accomplish this, but the International Union for the Protection of New Varieties of Plants (UPOV)-based PBR balances the interests of the farmer and the breeder. This gives the farmer fair access to the use of purchased seed and the breeder can expect a royalty from every farmer buying seed of the breeder's variety.

PBR protection helps ensure that companies and institutions that invest in plant breeding can keep reasonable control of their varieties and secure fair compensation for their efforts. Some of the benefits of PBR include:

- Access to new and improved plant varieties and improving the bottom line for producers. Enhanced protection under the revised PBR Act will encourage the introduction of new varieties from other countries (once registered in Canada), as well as stimulate investments in variety development in Canada.
- Farmers may save seed for use on their own farms if the original seed was obtained legitimately. However, seed may not be sold for sowing, without the consent of the breeder.

Plant breeders' rights are a form of intellectual property rights that allow plant breeders to protect new varieties of plants. When plant breeders' rights are granted, the breeder gets exclusive rights in relation to propagating material (e.g. seed) of their new plant variety. Sale, trade, exchange, or any other UPOV is the International Union for the Protection of New Varieties of Plants. To be a member, a country must have legislation that aligns with a ratified UPOV convention. There are 78 UPOV member countries, 61 of which have ratified UP-OV'91-compliant legislation.

transfer of the seed for propagation purposes is prohibited by law without the written permission of the breeder or their agent.

Varieties protected by PBR are identified with one of two logos. Varieties protected prior to Feb. 27, 2015, are identified by:



and those protected on or after Feb. 27, 2015, are identified by:



Varieties previously protected by PBR remain under the same rules as before. Varieties protected since Feb. 27, 2015, are protected under the new PBR Act.

The new PBR Act provides additional mechanisms for the breeder to seek compensation for the unauthorized use of protected varieties. It has always been illegal to sell PBR-protected seed without the consent of the breeder. Now, it is also illegal to purchase seed without the consent of the breeder, meaning both the seller and purchaser can be liable if the seed sale is not approved. The best way to ensure that the seed is being purchased legally is to purchase certified seed. Producers should look for the blue certified seed tag and keep it in their records as long as they grow grain derived from that original seed purchase.

Canada's initial PBR Act facilitated access to new and improved varieties for farmers. With the updated PBR Act, farmers will benefit from even greater access to new or improved crop varieties and breeders will be better able to protect the investments in the development of new varieties.

For more information, visit www.seeds-canada.ca or contact the PBR Office at pbr.pov@inspection.gc.ca.

Plant Breeders' Rights status can change throughout the year. Significant efforts are taken to ensure the correct logo is applied at the time of printing this guide. The PBR Office maintains an online database (*www.inspection.gc.ca*) that can be accessed to verify accuracy and/or changes to PBR status.

A Variety Use Agreement (VUA) will be applied to specific varieties as determined by plant breeders and their seed distributors. When producers purchase a VUA variety and then divert some of that grain at harvest for seed use and plant it the following spring, they will declare that use in the VUA Platform and will then be invoiced a Variety Use Fee for use of the variety. This royalty



fee, which is set at the time of certified seed purchase, will be invoiced to the producer every year that farm saved seed of the VUA variety is grown.

Varieties with a VUA will be designated in this guide with VUA symbol following entry in the data tables. The VUA platform is managed by Seeds Canada. For more information, visit:

www.seeds-canada.ca/variety-use-agreement.

Seed Quality and Seeding Rates Are Crucial to a Good Plant Stand

By The Ministry of Agriculture

Seed quality and seeding rates are important for establishing good plant stands and unlike the weather, are two factors we can control. Plant population sets the stage for the yield potential of a crop. Research has shown that each crop has an optimum plant density range that producers should target when seeding their crop. Rates may be adjusted depending on the conditions in the field, date of seeding, weed pressure, seedplaced fertilizer and other pressures that may affect emergence or plant stand.

Determining the quality of the seed starts with a seed test prior to buying seed or seeding the crop. Sending a seed sample to a qualified lab can provide information on germination, vigour, diseases present, purity and thousand kernel weight (TKW). All of these factors help inform growers of whether the seed is suitable for planting and influence seeding rates for that seed lot. Germination tells us how many seeds are expected to germinate and vigour gives an indication of how well the seedlings will thrive under stressful conditions. TKW provides the seed size, which is vital when calculating seeding rates to target optimum plant populations. Average TKW for varieties are listed in the Varieties of Grain Crops, but individual seed lots can vary tremendously. Having the actual TKW for the seed lot being grown is important for the accuracy of seeding rates.

Changes in the canola seed industry require you to pay closer attention to seeding rates, or to change how you approach seeding. Companies are selling seed based on categories of seed size, represented by thousand seed weight (TSW).

Сгор	Target Plant Population (per m²)	Target Plant Population (per ft²)	TKW (grams)
Wheat – hard red spring	250	24	31 – 38
Wheat – CPS	250	24	39 – 50
Durum	210 – 250	20 – 24	41 – 45
Wheat - SWS	210 - 250	20 – 24	34 – 36
Barley – 2 row	210 – 250	20 – 24	40 - 50
Barley – 6 row	210 – 250	20 – 24	30 – 45
Oat	350	35	30 – 45
Triticale – spring	310	29	42 – 48
Brown and Oriental Mustard	70 – 120	7 – 11	2 – 3
Yellow Mustard	70 – 120	7 – 11	5 – 6.5
Canola	60 - 100	6 – 9	2.5 – 7.5
Flax	300 - 400	30 – 40	5 – 6.5
Pea	85	8	125 – 300
Faba bean	45	4	350 – 425
Lentil	130	12	30 - 80
Chickpea	44	4	220 – 450
Soybean ¹	44 – 57	4 – 5	n/a
Canary seed ²	n/a	n/a	6 – 7
Camelina	210	20	1 – 1.8
Hemp (green)	100 – 125	10 – 12	12 – 18
Hemp (fibre)	300 – 375	30 – 35	12 – 18
Quinoa ²	n/a	n/a	2.8

¹ Soybeans are seeded based on seeds per acre and it is recommended to target 200,000 seeds per acre with air drills and 180,000 seeds per acre with planters. The soybean emergence rates are higher with planters than airdrills due to airflow causing some damage to sensitive seeds.

² Target plant stands are not well established for Canary seed and quinoa. Canary seed target 35 to 45 kg/ha (500 to 750 seeds/m²). Quinoa target 10 kg/ha (10 lbs./ac.).

The majority of canola seed today falls into a TSW range of 4.0 to 5.9g. The TSW is currently listed on a bag, but each bag is equal weight and price; thus, the number of seeds between bags with different TSWs might be inconsistent. Bag weights will differ between each TSW category, but the number of seeds per bag will be much more consistent across TSWs listed on the bags; germination and vigour will not differ. Pricing should remain consistent, as well, regardless of bag weight. The important consideration to note is that seeding rate must be adjusted accordingly to achieve consistent establishment (and plant stand density) across any of the TSWs.

Calculating Seeding Rates

Thousand kernel weight (TKW), germination rate and target plant populations are needed when calculating the seeding rate. Crops and varieties can vary significantly in seed size, especially pulses and not knowing your TKW could mean seeding too heavily and spending more on seed than needed, or seeding too lightly and limiting yield potential. Emergence rate is more difficult to estimate, as it is dependent on germination and environmental conditions.

Expected seedling survival is typically five to 20 per cent less than the germination rate with pulses and cereals — more under ideal conditions and less under adverse conditions. For canola, expected survival rates range from 40 to 60 per cent. Factors to take into account when determining the expected seedling survival are seeding date, soil temperature, moisture and texture, as well as seed quality and possible soil-borne diseases and insect pressures. The amount of seed-placed fertilizer and the seeding depth are factors that can also affect seedling survival. The formula below should be used to determine the target seeding rate:

(target population per square metre x TKW* in grams) Seeding Rate kilograms per hectare (kg/ha) =

% field emergence or survival (in whole number, i.e. 85)

To convert to pounds per acre, multiply the seeding rate (in kg/ha) by 0.89

*TKW = Thousand Kernel Weight

For example: With **CDC Amarillo** yellow peas, the target plant population is 85 plants/m². A seed lot with TKW of 235 grams and germination at 98 per cent under good emergence conditions (using 88 per cent emergence, which is 10 per cent less than the germination rate) would have a target seeding rate of: $85 \times 235 / 88 = 227$ kg/ha, or 202 lbs./ac. or 3.4 bu./ac.

Interpreting Seed Test Results

By Jason Danielson, Discovery Seed Labs

Seed testing can give an indication of how fit your seed is for planting. Tests should be done for germination, vigour and disease. This package of tests can help you better understand how suitable seed will be for spring.

The germination test will give you an indication of the percentage of seeds that will grow in an ideal growth environment. The vigour test indicates the percentage of seed that will grow in adverse conditions. Even though the vigour assay is not standardized between seed labs, the results should be indicative of the seed's fitness when grown in harsher conditions. Combining the information from the germination and vigour tests will give you a good snapshot of the fitness of your seed.

Ideally, the germination rate from your sample should be higher than 85 per cent. The vigour should be close to the germination value; but if there is variation, it should be no greater than 10 percentage points. A large difference could be an indication of issues in the seed, especially if storage conditions over the winter months are not ideal.

Challenging harvest conditions can decrease the viability of the crop for seed. A germination test in the fall may not be representative of the germination in the spring, after several months of storage. A fall germination test can be helpful in determining seed needs for the upcoming year. A germination test closer to spring is recommended to ensure the seed remains sound for spring planting.

Grain dryers can be used on crops intended for seed, but the grain dryer must be kept at temperatures safe for the seed. High temperatures in grain dryers can reduce germination. For more information on grain drying and storage, visit *www.saskatchewan.ca* and search "drying grain."

If forced to use seed with a lower germination rate, you will have to increase the seeding rate to reach your target plants per square foot. Keep in mind that you cannot just increase the seeding amount by the percentage you are off from 100 per cent as not all of the seeds you are adding to the increased seeding rate will germinate. A seeding rate calculator can be a helpful tool to determine the correct seeding rate.

Significant time between when your test was completed and when seeding will occur can result in your germination and vigour values dropping. You can retest your seed in the spring to determine if germination has changed from the initial test in the fall.

When performing your own germination tests, it can be challenging to determine if a seed has germinated and is healthy, versus a seed that develops weak roots that won't grow into a plant. Other issues such as fresh and hard seeds, in addition to seed dormancy, can lead to inaccurate results. A certified seed analyst is trained to conduct seed tests.

There are different diseases of interest depending on the crop that you are seeding. For cereals, the main diseases to test for are *Cochliobolus sativus* (root rot), *Ustilago nuda* (smut) and *Fusarium* (root rot) — both *Fusarium graminearum* and total. Although *F. graminearum* is not the most aggressive *Fusarium* species for seedling blight, any areas that have not had fusarium head blight (FHB) caused by *F. graminearum* should avoid introducing it. The *Fusarium* total reported on the seed test includes *F. graminearum*.

For pulses, the diseases of interest are *Ascochyta* (leaf blight), *Anthracnose*, *Botrytis* (grey mould) and *Sclerotinia* (white mould). The amount of disease pressure during the last growing season will determine what you will likely have available for quality of seed.

A good practice is to always use the best seed you can source. In good years you should look for seed with little to no presence of disease. In challenging years when the disease is higher, it is important to still source the best seed available and be sure to use seed with good germination.

When using seed with high disease and low germination, more seed is needed to achieve the target plants per square foot. Increasing the seeding rate increases the amount of disease inoculum that you are adding to your soil. A seed treatment can be a good investment in a variety of scenarios, including when using seed with higher disease levels.

Soil Germination Test

It is important to communicate if the crop intended for seed has been treated with pre-harvest glyphosate. Otherwise, the seed will be tested in a normal germination test and the glyphosate may adversely affect germination. This adds an additional cost because the sample will have to be retested for germination. If there is a possibility of glyphosate on the seed, a soil germination test should be requested to "tie up" any glyphosate that might be on the outside of the seed so it does not have adverse effects when the seed is germinating.

Some crop desiccants are registered for use on crops intended for seed production. Glyphosate is not a desiccant. Glyphosate is not recommended for any crop that is to be used for seed. Glyphosate at pre-harvest can cause germination and possibly vigour problems if the herbicide was applied before the seed was fully mature. Crops sprayed with pre-harvest glyphosate may germinate, but the seedling could be stunted and deformed. Crops treated prematurely are off-label and have the potential to threaten export markets.

Seed Samples

The quantity of seed tested is minuscule compared to the size of the seed lot that it represents. Improper sampling is the greatest source of error in seed testing. Make certain the sample is representative of the entire seed lot. To collect a representative sample, gather more seed than needed for a given test. Hand sample or use a probe so that all areas of the seed lot are represented. If the seed is in a bin, sample it from the top, centre, sides and bottom. Do not take your seed sample from beside the bin door. It might be more appropriate to collect subsamples as the seed is being transferred from a truck or bin. After collecting the seed, thoroughly mix it.

Regardless of how accurately the technical work is, the results can only show the quality of the sample submitted for analysis. Consequently, every effort must be made to ensure the samples sent to the analyst accurately represent the composition of the lot in question.

Seed Quality and Seed-Borne Diseases

By The Ministry of Agriculture

Use of seed from cereal crops infected with *Fusarium* species may result in poor emergence. Such seed should be treated with a registered fungicide before planting. Use of infected seed may introduce *Fusarium* diseases into unaffected areas. Tolerance for *Fusarium* vary with species. Refer to the Ministry of Agriculture publication *Seed Quality and Seed-Borne Diseases of Cereal Crops* for more information.

Smuts that attack wheat, barley, oat and rye can be controlled by seed treatment. If seed from a crop in which bunt or smut was observed must be used for seed, seed should be tested and seed treatment should be considered. If the presence of smut is uncertain, varieties rated susceptible (S) should be treated every year, those rated moderately susceptible (MS) every second year and those rated intermediate resistance (I) every third year.

Only systemic fungicides will control true loose smut of barley and wheat and stem smut of rye. Pathogens causing the other types of smut (covered, false loose, oat smut and bunt) are carried on the outside of the seed and can be controlled by non-systemic seed treatments. The virulent form of blackleg of canola is widespread in Saskatchewan. Seed treatment with a recommended fungicide can reduce the level of disease. Use of canola seed commercially coated with an appropriate seed treatment is a convenient alternative to on-farm seed treatment.

Pulse growers should use seed that has been tested for seed-borne diseases such as ascochyta, anthracnose and botrytis. Tolerances for seed infection vary with the pulse crop, the disease, weather conditions of the region and the availability of a seed treatment. If infection of the crop from sources other than seed is likely, using seed with low infection levels becomes less important. In regions with frequent rainfall and high humidity, tolerances will be lower.

For ascochyta blight of lentil, use of seed with up to five per cent seed infection is acceptable in the Brown and Dark Brown Soil Zones, but zero per cent is desirable in the Black Soil Zone. A seed treatment for ascochyta-infected lentil seed is available and is recommended if seed infection levels approach five per cent. In pea, up to 10 per cent seed infection with ascochyta is acceptable. In chickpea, zero per cent ascochyta seed infection is recommended because of the high rate of transmission of the disease from the seed to the emerging seedlings and its highly destructive nature. Refer to Saskatchewan Agriculture's publication *Seed Quality and Guidelines for Seed-Borne Diseases of Pulse Crops.*

Handle delicate seeds (i.e. pulses) with care, as seed coats are susceptible to damage—run augers full and slow and watch fan speeds on airseeders. Use a seed treatment if seeds have a high level of disease, show signs of mechanical damage, or the forecast is for wet, cool environmental conditions that may delay emergence. Kabuli chickpeas must have seed treatment or reduced emergence will occur.

Root rots can include a complex of pathogens such as *Fusarium spp.*, *Rhizoctonia solani*, or *Pythium spp*. and more recently, *Aphanomyces euteiches*. There is no indication of differences in susceptibility between varieties or crops for most of the root rot pathogens, with the exception of *Aphanomyces*. Currently all pea and lentil varieties are susceptible to *Aphanomyces* root rot. Current faba bean and chickpea varieties have partial resistance and along with soybean,

Seed-Borne and Seedling Diseases and Actions to Minimize Impact

Crop	Disease Pathogen	Economic Threshold	Action If Over Threshold
Field Peas Lentils	Aphanomyces euteiches (Root Rot)	Soil-borne only	Consider seed treatment if disease history is present
Field Peas	Ascochyta complex	10% on seed	Use seed treatment
	Acceptute Iontia	5% on seed	Use seed treatment
Lontilo	Ascochyta lentis	10% on seed	Do not use seed
Lentils	Stemphylium botryosum	May be detected on seed tests	Unknown
	Colletotrichum lentis (Anthracnose)	May be detected on seed tests	Not considered high risk of seed to seedling transmission
Chickpeas	Ascochyta rabiei	0.3% on seed	Do not use seed
Faba Beans	Colletotrichum sp. (Anthracnose) Seed rot/damping off: Fusarium, Pythium, Rhizoctonia	Unknown	Consider seed treatment if disease history
Soybeans	Seed rot/damping off: Fusarium, Pythium, Rhizoctonia, Phamapsis, Phytophythora	Unknown	Consider seed treatment if disease history
Field Peas	Seed rot/seeding blight (pathogens unspecified)	Unknown	Use seed treatment
Chickpeas	Seed rot/damping off: Botrytis + Fusarium	10% on seed	Use seed treatment
Lentils	Seed rot/damping off: Rhizoctonia, Botrytis, Fusarium, Pythium	Soil-borne only	Consider seed treatment if disease history and/or will be seeding under cool, moist soil conditions

could be considered other nitrogen-fixing crops that have resistance to *Aphanomyces*.

With soybeans, the best management practices for *Phytophthora* stem rot include selecting varieties with genetic resistance and using a seed treatment that is labeled for control.

Wireworms that attack all grain crops, pea leaf weevil in pea and faba beans and flea beetles that attack canola and mustard can be controlled by seed treatments containing insecticides.

The degree of control with seed treatments depends on five factors:

- 1. active ingredients
- 2. rate of application
- seed- and soil-borne fungal diseases or insects present
- 4. environmental conditions
- 5. quality of seed coverage.

Check individual product labels for specifics.

Adequate coverage is important to ensure each seed is protected and the seeds are completely covered (especially important with contact type seed treatments).

Read the label carefully before using any seed treatment. Information on their use and recommended rates is found in the Ministry of Agriculture publication *Guide to Crop Protection*. Carryover stocks of treated seed should be tested for germination before planting. Treated seed must not be delivered to an elevator or used for feed.

Plant Disease Resistance

By The Ministry of Agriculture

Resistance to the most important diseases in Western Canada is assessed in most crops as part of the variety registration process. The methods used to assess resistance in each crop are different. In some cases, spores of the pathogen are applied to plants in the greenhouse or in the field. In other cases, assessment is based on naturally occurring infection in the field. Each variety for the applicable crops is rated on a five-point scale of Resistant (R), Moderately Resistant (MR), Intermediate Resistance (I), Moderately Susceptible (MS) and Susceptible (S).

Because of variation in disease levels from year to year, each new variety is assigned a rating relative to a few existing varieties that serve as disease level standards or checks. Varieties differ in resistance because of differences in their genetic makeup and/or differences in the genetic makeup of the pathogen that causes the disease. However, the genetic makeup of a pathogen can change over time and can enable the pathogen to overcome the resistance in a variety. In such cases, a variety with good resistance can quickly display poor resistance to a particular disease. Unfortunately, because not all varieties are tested side-by-side every year, the ratings of older varieties may be less reliable.

Preserving the efficacy of disease resistance genes in current crop varieties is the most economical method of plant disease control. Disease resistance can be prolonged with good agronomic and integrated pest management practices. Crop type, variety and fungicide rotation are important methods of preserving the effectiveness of disease resistance genes and fungicides. Disease resistance genes usually become ineffective due to short rotations and the prolonged use of one crop variety on a large acreage. A number of factors can affect the level of disease symptoms observed at a given location in a given year. Environmental conditions such as moisture and temperature, the genetic makeup of both the variety and the pathogen and the amount of the pathogen present can all affect the level of disease. Although a variety with Intermediate (I) resistance can show disease symptoms under favourable conditions, a Susceptible (S) variety would have much more disease under the same conditions.

For example, ascochyta blight of chickpea is a very aggressive fungal disease. It can completely kill Susceptible (S) varieties within two weeks of symptoms first appearing. Chickpea varieties currently grown commercially in Saskatchewan have Intermediate (I) ascochyta blight ratings. This resistance weakens as plant development nears the flowering stage.

Fusarium-Damaged Kernels

By The Ministry of Agriculture

Fusarium head blight has become more common in Saskatchewan. Producers will find out the level of fusarium-damaged kernels (FDK) and perhaps DON (deoxynivalenol) on their grain from the elevator. However, *Fusarium* infection levels are needed to determine seed quality.

FDK does not provide the whole story regarding *Fusarium* infection. FDK is a measure of grain quality, not seed quality. Seed can be infected by *Fusarium* even when FDK are not present.

Fusarium spp. can infect the plant at different stages of the kernel development. Early infection may lead to an aborted floret, while later infection may leave spores on the kernel without showing visual symptoms. Tombstone kernels (FDK) are infected between those extremes. Because there is no correlation between FDK and *Fusarium* infection of the seed, FDK cannot be used to predict *Fusarium* infection levels. A disease test is needed to determine if seed has *Fusarium* spores on it that could cause seedling blight or root rot.

Fusarium infection on the seed can sometimes be managed with a seed treatment. *Fusarium graminearum* is a particularly aggressive form of fusarium head blight, so recommendations are to prevent its introduction into new areas.

Seed treatments are used to manage seedling blights caused by *Fusarium spp*. The primary source of fusarium head blight infection is infected residue. Seed is not considered a contributing factor to fusarium head blight. In areas where *F. graminearum* is not established, seed with more than five per cent *F. graminearum* is not recommended for planting. Seed with two to five per cent *F. graminearum* should be treated with an appropriate seed treatment.

F. graminearum now has a wide distribution in Saskatchewan, so, for most producers, a seed treatment should be used when total *Fusarium* species is greater than 10 per cent.

If seed is tested early in winter, germination should be retested again in the spring, especially if disease is present. Germination can decrease during storage.

For more information, refer to the Ministry of Agriculture publication *Seed Quality and Seed-Borne Diseases of Cereal Crops.*

Relative Maturity

By The Ministry of Agriculture

Ratings

Maturity is measured from seeding to physiological maturity, which is the stage at which the crop is at the appropriate ripeness for swathing. The actual number of days to reach maturity depends on local climatic conditions and to some extent, on management practices.

Some of the tables in this booklet express the relative maturity in days while others use a five-category scale: VE, E, M, L and VL (very early, early, medium, late, very late). The limits for each category can vary from crop to crop. In barley, for example, AAC Synergy would be M, with L and E varieties plus or minus one to two day and VL and VE varieties beyond this range.

Comparisons

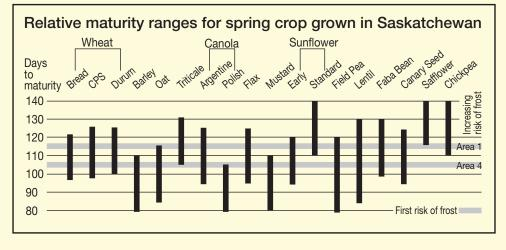
The relative maturity of varieties of different crops is important when making plans for seeding.

The chart on the right compares the relative maturity ranges for crops grown in Saskatchewan. Within each crop there are early and late maturing varieties. Whether a crop matures before the first killing frost depends on seeding date, management practices and environmental factors. Not all crops have a wide area of adaptation.

It is noted that climatic conditions can cause a wide variability in crop maturity.

Understanding Soybean Maturity Ratings

Soybean maturity ratings are currently based on three approaches: corn heat units, maturity groupings and days to maturity. The preferred ways to measure soybean maturities are through maturity group classifications or days to maturity. The maturity group (MG) rating system classifies sovbean varieties from MG 000 in northern areas to MG IX in southern areas of North America, based on latitude ranges and photoperiod sensitivity. Each MG region covers one or two degrees of latitude, or about 200 to 300 km from north to south. For Saskatchewan, soybeans are most suited with 00 and 000 MG. Each MG can have subgroupings with a zero to nine decimal number following the group (or zone) number and these decimal places equate to slight increases in maturity. In the 00 maturity ratings, a subgroup of 00.1 would be earlier maturing than 00.9. Note that these MG ratings are not entirely standardized between seed companies. Check with your seed supplier to better understand MG ratings. Days to maturity is a direct measure of the days each variety takes to reach physiological maturity and is averaged across locations. The lower the number, the earlier-maturing the variety was across the sites tested. This value is obtained through the Regional Variety Testing Program and is an independent rating. Growers are advised to use all maturity information available to choose appropriate varieties for their area.



Average Days fro	om Seeding to Physiological Maturity
Peas	Medium (M) = 90 days; add three to four days for each rating beyond medium
Lentils	Early (E) = 100 days; Very Late (VL) = 110 days based on May 1 seeding
Chickpeas	Kabuli 110 – 120 days; Desi 110 days
Faba Beans	104 – 107 days
Dry Beans	E = 100 days; Late (L) = 110 days based on May 20 seeding
Soybeans	118 – 128 days

Irrigated Variety Performance

Due to the limited testing for irrigation production many of the crop commodities grown under intensive irrigation do not meet the qualifications necessary for inclusion into the provincial Varieties of Grain Crops. However, the Irrigation Crop Diversification Corp (ICDC) does conduct variety evaluations under irrigation for all commonly grown irrigated crops. Results of these trials are summarized annually into a publication entitled "Crop Varieties for Irrigation" which can be found at *www.irrigationsaskatchewan.com/icdc* under ICDC Publications.

General Seed Facts

By The Ministry of Agriculture

Pedigreed Seed

Use certified seed regularly. This assures that the seed has high genetic purity and high germination and is relatively free from weeds and other crop seeds.

Re-Use of Hybrid Seed

Seed grown from a hybrid variety (regardless of crop or variety) should not be re-used, since a 20 to 25 per cent yield reduction can occur in the next generation. This reduction is due to loss of hybrid vigour and possible occurrence of male-sterile plants. Lack of uniformity for maturity and quality traits can also occur.

Seed Cleaning

Seed should be cleaned carefully to remove weed seeds, trash, small or broken kernels, ergot and sclerotia. Not all seed-cleaning plants are equipped to clean grain to acceptable seed standards.

Crop Rotation

Seeding into stubble of the same crop kind will increase disease risk, particularly in higher rainfall areas. Residue of infected crops may harbour disease pathogens. Maintain a diverse crop rotation.

Ergot

Ergot attacks all varieties of rye, triticale, wheat and barley, as well as most common grass species. Oat is rarely attacked and all broadleaf species are immune. Grain containing 0.1 per cent ergot is considered poisonous and should not be used for food. Refer to the Ministry of Agriculture publication *Ergot of Cereals and Grasses*.

Damp and Frozen Seed

Seed that is stored damp or tough may be low in germination and may lack adequate vigour. Grain that will be used for seed should be dried, if necessary, soon after harvest. The drying temperature should be below 37 C for batch driers and 43 C for recirculating and continuous driers. Ensuring the grain is dried at a low temperature will help to maintain a viable embryo and germination rates. Frozen grain should always be tested for germination by a seed-testing laboratory before planting. Such grain will frequently produce a high percentage of abnormal seedlings.

Wheat Midge

All wheat classes, including durum and triticale, are susceptible to wheat midge. Producers in infested areas should be prepared to spray fields with recommended insecticides if necessary, unless varieties are midge-tolerant. Consider the use of midge-tolerant varieties. Refer to the Ministry of Agriculture publication *Wheat Midge - Overview and Control Methods*.

Seeding Guidelines

Сгор	Recommended Minimum Average Soil Temperature at Seeding Depth (C)	Estimated Seeding Dates for Saskatchewan	Recommended Seeding Depth (cm/in)
Peas	5	Mid-April to Mid-May	3 – 8 / (1.2 – 3.2)
Lentils	5	Mid-April to May	2.5 - 7.5 / (1 - 3)
Chickpeas—Kabuli	7	Prior to May 25	3.5 – 6 / (1.5 – 2.5)
Chickpeas—Desi	10	Prior to May 25	3.5 – 6 / (1.5 – 2.5)
Faba Beans	3 - 5	Mid-April to Mid-May	5.1 – 7.6 / (2 – 3)
Dry Beans	12	May 25 to June 5	5 - 6 / (2 - 2.5)
Soybeans	10	May 10 to May 25	1.9 – 3.8 / (.75 – 1.5)

Source: Ministry of Agriculture

Safe Rates of Seed-Placed Fertilizer

By The Ministry of Agriculture

Phosphorus (P) is an important plant nutrient. Phosphorus promotes the development of extensive root systems and vigorous seedlings. Encouraging vigorous root growth is an important step in promoting good nodule development and nitrogen fixation for all legumes and growth of all crops. It also plays an important role in promoting earlier and more uniform maturity in all crops. Maximum safe rates of actual seed-placed phosphate fertilizer vary by crop and are based on knife openers with a one-inch spread, nine-inch row spacing and good to excellent soil moisture. For wider rows and/or narrower seed spread behind the opener, or under dry conditions, the maximum safe rates would be lower. These recommendations are based on monoammonium phosphate (11-52-0), which has a relatively low salt index and should not be used for other fertilizers. The table at right summarizes the maximum safe rates of seed-placed phosphorus (P_2O_5) fertilizer in narrow row systems based on knife openers with a one-inch spread, nine-inch row spacing and good to excellent soil moisture. Wider row spacing and/or narrow-er seed spread openers would have reduced tolerance and safe rates should be adjusted lower.

Crop	Actual P₂O₅ (lbs./ac.)
Cereals	50
Canola	25
Canary seed	30
Flax	15
Pea	15
Faba Bean	40
Lentil	20
Mustard	20
Chickpea	20
Soybean	20
Dry Bean	30

* Source: Guidelines for Safe Rates of Fertilizer Placed with the Seed, Ministry of Agriculture

CEREAL CROPS

Wheat

Main Characteristics of Varieties

Catagony			Yield	Pro-				- Res	istance	e To				Head	Stem	Rel.	Seed	Volume	
3 ,	ears sted ¹	(%) · Area	Area	tein	I oda-	Sprout-	Stem							Awned	-Solid-	Maturity	Wt.	Wt. ³	Ht. (cm)
			3 & 4	(%)	ing	ing	Rust	Rust	Rust	Smut	Bunt	Spot	FHB	ness	ness ²	(days)	(mg)	(kg/hL)	(011)
CWRS⁴	Relati	ive to A	AAC Bra	andon -											Rel	ative to A	AC Bra	Indon	
AAC Brandon 💩	6	100	100	14.3	G	P	R	R	MR	MR	S		MR	Y	Н	101	35.9	80.7	81
CDC Adamant VB⁵ ☺	5	99	103	+0.1	Р	F	R	Т	MS	S	S	MS	1	Y	SS	-1	-2.4	+0.1	+4
AAC Alida VB⁵ ☺	5	98	98	+0.1	VG	VG	R	R	MR	R	I	MS	MR	Y	Н	0	+1.0	+0.2	+7
Bolles @	5	92	93	+1.0	VG	F	MR	R	MR		S		1	Y	Н	0	+0.3	-1.4	+1
SY Brawn VB⁵ ☺	5	96	101	+0.1	F	F	MR	R	1		MR		I	Y	Н	-2	-3.4	-1.5	+9
AAC Broadacres VB⁵ ☺	4	102	101	-0.2	VG	F	R	R	MR		R		I.	Y	Н	0	+1.7	-0.1	+4
AAC Cameron VB⁵ ☺	5	103	110	-0.3	F	F	MR	MR	S	S	R	I	1	Y	Н	-1	+2.2	-0.6	+17
Carberry 🕲 §	6	94	94	+0.2	VG	F	MR	R	MR	MR	R	MS	MR	Y	Н	+1	-0.6	-0.1	0
Cardale 💩 §	5	93	96	+0.1	F	G	R	R	S	I	MR	MS	MR	Y	Н	-1	-2.1	-1.3	+4
SY Cast 🛛	5	97	99	+0.3	VG	G	R	R	R		R		1	Y	Н	0	-0.3	-1.0	0
AAC Connery @ §	5	97	93	+0.5	VG	G	R	MR	R	MR	1	I	MR	Ν	Н	-1	-0.6	-1.0	+3
SY Crossite @	5	100	101	-0.2	F	G	R	R	R		MS		MR	Y	Н	0	+1.1	-0.8	+8
AAC Darby VB⁵ ☺	1	92	93	+0.1	F		MR	R	R		MS		1	Y	Н	-3	-1.7	-1.8	+6
Daybreak 🕲 VUA	4	99	100	-0.2	F	Р	R	MR	MR		S		1	Y	Н	-1	+2.2	+0.8	+6
AAC Dutton VB⁵ ☺	2	100	104	-0.4	G	F	R	R	MR		R		MR	Y	Н	-1	-1.1	-0.4	+2
AAC Elie 🐵	5	99	99	0.0	G	F	R	R	MR	I	I	T	I	Y	Н	+1	-0.8	-0.1	-2
Ellerslie §	5	93	96	-0.2	VG	F	R	MR	R		S		1	Ν	Н	-2	-3.5	-2.7	+7
CDC Envy ©	4	97	99	-0.4	F	F	I	R	MR		R		I	Y	Н	-2	+0.7	-1.6	+2
AAC Hassler 🕲	2	98	100	+0.1	F	Р	MR	R	R		MS		I	Y	Н	-4	-1.7	-1.9	+8
AAC Hockley ©	4	99	103	+0.1	VG	F	MR	R	R		R		MR	Y	Н	0	-1.8	+0.8	+1
AAC Hodge VB⁵ ☺	4	102	107	-0.3	G	Р	R	R	R		R		MR	Y	Н	-1	-1.3	+0.4	+6
CDC Hughes VB⁵ ☺	5	98	101	0.0	G	G	R	MR	I	MR	MS	I	I	Y	SS	-1	+1.5	+0.1	+2
Jake 🛛 §	5	86	93	+0.8	F	F	R	MR	R		MR		MS	Y	Н	-3	-3.3	-0.8	+7
CDC Landmark VB⁵ ☺	5	103	105	0.0	G	G	R	MS	MR	MR	MS	I	I	Y	SS	-1	+0.5	+0.7	+3
AAC LeRoy VB⁵ ☺	5	98	102	-0.2	F	G	MR	MR	MR		I	MS	MR	Y	Н	-1	-0.4	+0.3	+6
AAC Magnet @ §	5	92	96	+0.3	VG	Р	R	R	I		S	MS	MR	Y	Н	-1	+1.1	-1.2	+5
SY Manness @	4	93	100	-0.2	VG	G	R	R	1		S		I	Y	Н	-1	-5.2	-0.8	-2
SY Obsidian 🛙	5	94	96	-0.1	VG	F	MR	R	MR	R	MS	I	MS	Y	Н	-1	+0.6	-0.2	+3
CDC Ortona 🛛 §	5	94	98	0.0	G	VG	R	R	R		S		I	Ν	Н	-3	-5.1	-2.0	+8
CDC Pilar CLPlus 😂	5	98	97	-0.4	VG	VG	MR	R	MS		MR		I	Y	Н	-1	-0.5	-0.6	-3
AAC Redberry @	5	99	100	0.0	F	G	R	R	R	R	I	MS	I	Y	Н	-3	-1.7	+0.7	+6
Rednet @ §	5	92	97	+0.3	F	F	R	R	R		S		MR	Y	Н	-1	-1.1	0.0	+14
AAC Redstar @	4	92	102	-0.1	F	G	R	MR	MR		MR		MR	Y	Н	-2	-0.5	-1.2	+8
AAC Russell VB⁵ ☺	5	97	101	0.0	G	F	MR	R	R		MR		MR	Y	Н	0	+1.5	-0.1	+4
Sheba 🛛	4	94	97	-0.7	G	G	R	R	R		MR		I	Ν	Н	0	-3.4	-0.5	+8
CDC Silas ©	4	99	99	-0.3	F	F	MR	R	I		MS		I	Y	Н	0	-1.9	-1.3	+3
CDC SKRush ©	5	99	103	-0.1	G	Р	MR	R	MR		I		MR	Y	Н	-1	-3.7	-1.0	+7
CDC Stanley 💩	6	98	100	+0.1	G	G	R	MR	I	MR	S	I	MS	Ν	Н	-1	-3.2	-1.8	+12
AAC Starbuck VB⁵ ☺	5	104	108	-0.2	F	F	I	MR	MR	MR	S	S	MR	Y	Н	0	-0.1	+0.4	+2
Stettler 💩	6	100	99	+0.5	F	G	MR	MS	MR	R	MR	MS	MS	Y	Н	0	-1.1	-0.5	+8
CDC Succession CLPlus VB⁵ ☺	5	98	96	-0.1	VG	VG	MR	MR	I	-	S	-	MS	Y	Н	0	+2.3	-0.9	+3
AAC Tisdale 🛛 §	5	95	98	+0.8	F	Р	R	R	S	MR	MR	MS	MR	Y	Н	-2	+0.1	-0.6	+8
CDC Titanium VB⁵ Չ §	5	98	101	+0.8	Р	Р	I	R	R	MS	I	MS	MR	Y	Н	-2	+0.3	-0.4	+10
	5	89	95	+0.1	F	F	R	R	R		S		I.	Ν	Н	-2	-4.8	-2.2	+6
	6	102	106	0.0	F	G	MR	R	I	MS	S	I	MS	Ν	Н	-3	-1.4	-1.5	+11
-	5	105	101	-0.3	G	G	R	MR	R	S	MR	Т	I	Y	Н	0	-2.2	+0.7	-3
AAC Wheatland VB⁵ ☺	5	104	106	-0.2	VG	G	R	R	I	R	MR	S	I	Y	Н	0	-0.6	+0.1	+1

Wheat (cont'd)

Category	Years	 (%)	Yield	Pro-				Resi	stance	То				Head	Stem	Rel. Ma-	Seed	Vol- ume	Ht.
and Variety	Tested ¹		Area 3 & 4	tein (%)	Lodg- ing	Sprout	- Stem Rust	Leaf Rust	Stripe Rust	Loose Smut	Bunt	Leaf Spot	FHB	Awned- ness	Solid- ness ²	turity (days)	Wt. (mg)	Wt. ³ (kg/hL)	(cm)
CPSR⁴	Relat	ive to A	AC Brai	ndon	-											- Relativ	e to AA	C Brand	on
Accelerate 3 VUA	5	102	109	-1.1	G	Р	R	R	R		S		1	Y	Н	-1	-4.1	-0.7	-3
AAC Foray VB⁵ ☺	5	104	107	-1.5	F	Р	MR	R	1	MS	- I	MS	- I	Y	Н	+1	+7.1	-1.6	+6
UA Forefront ©	3	106	104	-1.2	VG	F	R	R	R		I		MS	Y	Н	+1	+4.3	-1	-3
AAC Penhold @	5	100	99	-0.7	VG	VG	MR	R	MR	I	R	I	MR	Y	Н	-2	+4.3	-0.4	-9
AAC Perform ©	2	111	111	-1.6	VG	VP	R	R	MR		1		MS	Y	Н	+1	0.0	-1.7	+3
CDC Reign @ §	5	100	105	-0.6	G	VG	MR	R	I		S		I	Y	Н	+1	-1.7	-0.6	+3
AAC Rimbey VB⁵ ☺	3	108	108	-1.9	F	VG	R	R	R		I		1	Y	Н	0	+5.4	-1.9	-1
SY Rorke 🛛 §	4	104	107	-1.4	F	F	R	R	S		MS		Ι	Y	Н	+1	-2.8	-0.5	0
SY Rowyn 🛙 §	5	95	99	-0.9	F	F	R	R	MR	I	S	I	MR	Y	Н	0	-4.9	-0.6	-4
AAC Westlock ©	2	109	105	-1.3	G	G	R	R	R		R		MR	Y	Н	+1	+4.8	-1.1	0
CWSWS⁴																			
AC Andrew	5	122	129	-3.0	VG	Р	MR	MS	I.	S	S		1	Y	Н	+1	+0.1	-3.1	+1
AAC Chiffon VB⁵ ☺	5	125	125	-3.3	Ρ	Р	S	I	MR	S	S		S	Y	Н	+2	+1.5	-3.6	+12
AAC Paramount VB⁵ ☺	5	122	122	-3.3	VG	Р	I	1	R	MR	S		MS	Y	Н	+1	+0.7	-2.8	+7
Sadash VB⁵ ⊛	5	128	131	-3.7	VG	Р	MR	Ι	R	Ι	S		S	Y	Н	+1	-0.6	-2.7	+4
CWSP⁴																			
Alderon §	5	126	121	-3.0	VG	F	MR	R	MR		MS	I	MS	Ν	Н	+4	+0.1	-7.4	-5
AAC Awesome VB⁵ ☺	5	125	126	-3.0	F	Р	R	MR	R	I	Ι	I	I	Y	Н	+1	+4.2	-1.6	+8
Pasteur	5	112	118	-2.0	VG	G	MR	R	MR	MS	S	1	- I	Ν	Н	+2	+0.4	-1.2	+5
Sparrow VB⁵	5	124	125	-2.6	VG	G	MR	R	MR		I	I	MR	Ν	Н	+4	-0.1	-4.3	+1
WPB Whistler O	4	108	118	-2.9	VG	F	R	R	R		1		MS	Ν	S	+3	+1.5	-4.6	-3
TBA ^{4,6}																			
Alotta O	1		123	-2.2	VG		R	R	R		I		MS	Y	Н	+2	+7.1	-1.9	-1
AAC Spike 🕲	1	94	95	-0.1	VG	G	R	R	R		MR		MR	Y	Н	-1	-2.0	+0.4	-6
AAC Walker VB⁵ ©	1	100	108	-0.2	G	VG	R	R	R		MR		MR	Y	Н	0	-0.6	+0.4	0
AAC Westking ©	1	104	101	0.0	VG	F	MR	R	I	MR	R		MR	Y	Н	-1	+1.3	+0.1	-1
CWHWS⁴																			
AAC Tomkins ©	4	96	95	+0.1	G	F	MR	R	MS		MR		I	Y	Н	-1	-1.0	-1.6	+3
AAC Whitehead VB ^₅ @	4	104	109	-0.5	G	F	R	R	MR		R		Ι	Y	Н	-1	+2.0	-2.2	+3

¹Years tested indicates years tested in Saskatchewan regional trials. Grain yield analysis includes up to three years of data from registration testing at sites in Saskatchewan. ² H = Hollow; SS = Semi-solid; S = Solid.

³ Multiply by 0.8 = lbs./bu.

⁴ Includes direct and indirect comparisons with AAC Brandon.
 ⁵ VB = varietal blend. Information on refuge varieties on page VR13.

⁶ At time of printing, recently registered varieties have not been assigned to a variety designation list by the Canadian Grain Commission. More information on variety market class eligibility can be found at www.grainscanada.gc.ca. Seed of new varieties AAC Spike and AAC Westking is expected to be available fall 2025. Seed of new variety AAC Walker VB is expected to be available 2026. Seed of new variety Alotta expected to be available fall 2024.

Varietal Blend Components

Midge Tolerant Variety	Refuge Variety	Crop Kind	Midge Tolerant Variety	Refuge Variety	Crop Kind
AAC Succeed	CDC Alloy	Durum	CDC Landmark	AAC Viewfield	Wheat
AAC Weyburn	CDC Precision	Durum	AAC Leroy	AAC Redberry	Wheat
CDC Adamant	CDC Bradwell	Wheat	AAC Paramount	AC Andrew	Wheat
AAC Alida	AAC Brandon	Wheat	AAC Rimbey	AAC Penhold	Wheat
AAC Awesome	AC Andrew	Wheat	AAC Russell	AAC Brandon	Wheat
SY Brawn	SY Cast	Wheat	Sadash	AC Andrew	Wheat
AAC Broadacres	AAC Brandon	Wheat	Sparrow	Alderon	Wheat
AAC Cameron	Carberry	Wheat	AAC Starbuck	AAC Brandon	Wheat
AAC Chiffon	AC Andrew	Wheat	CDC Succsssion CLPlus	CDC Pilar CLPlus	Wheat
AAC Darby	AAC Hassler	Wheat	CDC Titanium	Stettler	Wheat
AAC Dutton	AAC Brandon	Wheat	CDC Utmost	Harvest	Wheat
AAC Foray	AAC Penhold	Wheat	AAC Walker	AAC Hockley	Wheat
AAC Hodge	AAC Hockley	Wheat	AAC Wheatland	AAC Brandon	Wheat
CDC Hughes	Cardale	Wheat	AAC Whitehead	AAC Tomkins	Wheat

Durum Wheat

Category	Years	Y	íield (%	5)	· Pro-				Resis	stance	То				Head	Stem	Rel. Ma-	Seed	Vol- ume	Ht.
and Variety	Tested ¹		Area 3 & 4		tein (%)	Lodg- ing	Sprout- ing	Stem Rust	Leaf Rust	Stripe Rust	Loose Smut	Bunt	Leaf Spot	FHB	Awned- ness		turity (days	(ma)	Wt.₄ (kg/hL)	(cm)
CWAD		Rela	tive to S	Strongfi	eld												Rela	ative to S	Strongfie	eld
Strongfield @	6	100	100	100	14.3	Ρ	F	R	R	MR	R	MR	1	S	Y	Н	101	42.9	79.7	87
CDC Alloy @	5	107	109	107	-0.3	F	F	MR	R	R	Ι	R	MS	MS	Y	Н	1	-0.6	0.8	3
AAC Antler 3	2	108	104		0.0	F	F	R	R	R		R		MS	Y	Н	1	-1.9	0.9	2
Brigade 🕲	5	105	113	110	-0.9	F	F	R	R	MR	S	R	Ι	MS	Y	Н	2	+0.6	0.4	7
AAC Congress @	5	109	107	113	-0.5	Ρ	F	MR	R	R	MR	R	MS	MS	Y	Н	1	-0.7	0.5	2
CDC Covert @ §	5	109	107	109	-0.5	G	G	R	R	R		R		S	Y	Н	1	-4.4	0.3	-1
CDC Credence @ §	5	108	110	102	-0.7	F	F	MR	R	MR	MR	R	- I	MS	Y	Н	1	-0.6	0.0	7
CDC Defy	5	111	111	115	-0.9	G	F	MR	R	Ι		R		MS	Y	Н	0	-3.0	1.3	4
AAC Donlow @	5	111	106	111	-0.7	F	G	R	R	R		R		MS	Y	Н	1	-3.0	1.0	0
CDC Dynamic 🛙 §	5	105	106	110	+0.1	F	G	MR	R	MR	Ι	R	I	MS	Y	Н	0	-0.9	0.6	1
CDC Evident O	2	116	114		-0.8	F	F	R	R	R		R		MS	Y	Н	1	-1.2	0.0	2
CDC Flare	5	102	103	108	-0.3	VG	Р	MR	R	S	R	R	Ι	MS	Y	Н	0	+0.6	-0.9	0
CDC Fortitude	5	104	103	98	-0.2	F	F	MR	R	R	MS	R	MS	MS	Y	S	1	-1.2	0.3	-2
AAC GoldNet @ §	5	110	109	109	-0.3	G	G	MR	R	R		R		S	Y	Н	1	-3.0	0.6	4
AAC Grainland	5	105	108	104	-0.2	F	G	MR	R	R	R	R	MS	MS	Y	S	1	-0.4	-0.6	1
CDC Precision @	6	106	109	107	-0.4	G	F	MR	R	R	MS	R	MS	MS	Y	Н	1	-0.7	0.9	2
AAC Schrader ©	3	108	106	117	-0.3	F	F	R	R	R		MR		1	Y	Н	1	-0.9	0.5	5
AAC Spitfire ®	5	108	110	111	-0.4	G	F	R	R	R	MS	R	MS	S	Y	Н	0	0.0	-0.1	-1
AAC Stronghold @	5	101	100	112	-0.3	VG	G	R	R	MR	R	- I	- I	MS	Y	S	2	+0.9	0.7	-2
AAC Succeed VB⁵ ☺ §	5	106	108	105	-0.2	F	F	MR	R	Ι	R	R	MS	MS	Y	Н	0	+1.6	-0.5	2
Transcend @	5	102	105	93	-0.1	F	G	R	R	R	S	R	I	MS	Y	Н	1	-1.1	0.1	7
CDC Vantta O	3	109	97	113	-0.8	G	G	1	R	R		R		MS	Y	Н	3	-0.9	1.0	-8
CDC Verona 💩 §	5	102	106	103	-0.2	G	F	R	R	R	MS	R	MS	MS	Y	Н	1	-0.6	-0.1	2
AAC Weyburn VB⁵ ᢒ	4	111	110	114	-1.1	F	F	MR	R	R		R		MS	Y	S	2	+0.3	-0.2	1

¹ Years tested indicates years tested in Saskatchewan regional trials. Grain yield analysis includes up to three years of data from registration testing at sites in Saskatchewan. ² For further information on irrigated performance please refer to the publication entitled Crop Varieties for Irrigation at *www.irrigationsaskatchewan.com/icdc*.

³H = Hollow; SS = Semi-solid; S = Solid.

⁴ Multiply by 0.8 = lbs./bu.

⁵ VB = varietal blend. Information on refuge varieties on page VR13.

ADDITIONAL INFORMATION

Producers are strongly encouraged to use a combination of the Canadian Food Inspection Agency's List of Registered Varieties *www. inspection.gc.ca* and the Canadian Grains Commission's Variety Designation Lists *www. grainscanada.gc.ca* to determine the registration and grade eligibility status of varieties.

Grain yield, protein content, time to maturity, seed weight, volume weight, and plant height of all varieties of common wheat and durum wheat are compared to **AAC Brandon** and **Strongfield**, respectively. In 2023, the spring wheat and durum varieties supported for registration since 2018 were grown in replicated trials at up to 16 locations. Years tested indicates number of years variety was assessed in regional testing, however, grain yield analysis includes data collected during registration testing at sites in Saskatchewan.

Most varieties have been rated for their relative resistance to pre-harvest sprouting. Under wet post-maturity conditions varieties rated poor have a reduced ability to retain high Hagberg Falling Number values relative to those rated good or very good. Varieties with high test weight retain grade better under adverse harvest weather than those with low test weight. During wet harvest weather, grades drop more rapidly due to sprouting in swathed than in standing crops. **Errors were discovered in calculations of historical sprouting ratings**; corrected sprouting ratings are now reported. Please refer to article in this booklet for detailed explanation.

Solid stemmed wheat variety WPB Whistler and durum varieties such as AAC Grainland, AAC Stronghold, AAC Weyburn VB and CDC Fortitude typically provide the best protection against sawfly cutting. In addition, semi-solid stem spring wheat varieties like CDC Adamant VB, CDC Hughes VB and CDC Landmark VB have been shown to provide limited protection against sawfly cutting. However, preliminary data from observations of hollow stemmed wheat and durum, taken at yield trial sites with high infestations of wheat stem sawfly in recent years have indicated reduced cutting/toppling (below 40 per cent cutting) in the following varieties: Accelerate, AAC Brandon, SY Brawn, Daybreak, CDC Envy, AAC Russell VB, AAC Spike, AAC Starbuck VB, CDC Succession VB CL Plus, SY Manness, CDC Vantta, AAC Viewfield and AAC Whitehead VB. Observations at the same sites indicate a high level of cutting/toppling (above 50 per cent cutting) in the following varieties: Bolles, AAC Broadacres VB, AAC Darby VB, AAC Hassler, AAC Hockley, AAC Hodge VB and AAC Wheatland VB. This information is limited and will be updated as research progresses.

New races of leaf rust and stripe rust continue to evolve. Therefore, the rust resistance in varieties may change from year to year. The seed guide contains the most up-to-date information on rust resistance in current varieties. Early seeding may minimize risk of crop losses for varieties sown in southeastern Saskatchewan that are rated poor or very poor to leaf rust. Field scouting throughout the growing season is encouraged so that timely corrective action can be undertaken if required.

All varieties are at least moderately resistant to shattering. All varieties have moderate resistance to common root rot.

Seed of varieties rated moderately susceptible and susceptible for bunt and loose smut should be treated with a recommended fungicide. Please refer to the Seed Facts section of this booklet or the most recent Guide to

WHEAT ADDITIONAL INFORMATION (CONT'D)

Crop Protection. All wheat and durum varieties exhibit similar susceptibility to ergot infestation.

Varietal Blend (VB) designated varieties possess the same *Sm1* gene, which confers tolerance to Orange Wheat Blossom Midge. To manage against the build-up of midge resistance to the *Sm1* gene, an interspersed refuge is used commercially. These varieties are not immune to wheat midge and can suffer some midge damage when high midge infestation levels occur. More information on midge tolerant wheat cultivars and interspersed refuge can be found at *www.midgetolerantwheat.ca*.

CANADA WESTERN RED SPRING (CWRS)

CDC Adamant VB, **CDC Hughes VB**, and **CDC Landmark VB**, have partially solid stems which may provide protection against the wheat stem sawfly.

Seed of new varieties **AAC Darby VB**, **CDC Envy** and **AAC Hassler** is expected to be available fall 2024. Seed of new varieties **AAC Dutton VB** is expected to be available fall 2025.

CDC Succession CLPlus VB and **CDC Pilar CLPlus** are tolerant to the CLEARFIELD® herbicides Adrenalin SC and Altitude FX.

CANADA PRAIRIE SPRING RED (CPSR)

Seed of new variety **AAC Westlock** is expected to be available in limited quantities fall 2024.

CANADA WESTERN HARD WHITE SPRING (CWHWS)

Varieties in the Hard White market class are intended for whole wheat bread and yellow alkaline noodle markets.

<u>CANADA WESTERN SOFT WHITE SPRING</u> (<u>CWSWS</u>)

Soft white spring wheat may be used as a feedstock in the production of ethanol. Soft white spring wheat varieties are susceptible to pre-harvest sprouting. The leaf spot pathogens that affect other wheat classes also affect soft white cultivars and therefore recommendations for leaf spot control are similar.

CANADA WESTERN SPECIAL PURPOSE (CWSP) SPRING

Varieties in the Special Purpose market class have no defined quality attributes and may have specific end-uses. Most varieties are intended for ethanol and livestock feed purposes. Producers are encouraged to contact the variety distributor or developer regarding uses of these varieties. **WPB Whistler** has solid stems which provides protection against the wheat stem sawfly.

CANADA WESTERN AMBER DURUM (CWAD)

CDC Fortitude, **AAC Grainland**, **AAC Stronghold** and **AAC Weyburn VB** have a solid stem which can provide protection against the wheat stem sawfly. **CDC Flare** is tolerant to the CLEARFIELD® herbicides Adrenalin SC and Altitude FX.

Seed of new variety **AAC Evident** is expected to be available in limited quantities fall 2024. Seed of new variety **AAC Antler** is expected to be available in limited quantities fall 2026.

CWAD varieties are generally more susceptible than CWRS varieties to Fusarium Head Blight. Growing varieties with improved resistance is recommended to reduce infection and disease propagule production as part of an integrated management strategy. AAC Schrader is the first CWAD variety rated as intermediate to Fusarium Head Blight. Brigade, CDC Credence, CDC Defy, AAC Donlow, and Transcend generally express lower Fusarium Head Blight symptoms compared to other MS rated cultivars. These varieties are noted in the table with an MS⁶ rating for FHB resistance. Mycotoxin (DON) production by FHB fungi is generally lower for CDC Defy, AAC Donlow and Transcend.

All durum varieties are susceptible to two new races of loose smut.

Triticale Main Characteristics of Varieties

	Years	Yield (%)		Test	Seed Weight	+ Height		v Resistance To									
Variety	Tested	Area 1 & 2	Area 3	Weight (kg/hL)	Weight (mg)	(cm)	(days)	Lodging	Stem Rust	Leaf Rust	Bunt	Root Rot	Ergot	FHB			
Spring Habit			R	elative to	AC Ultima												
AC Ultima	20	100	100	72.7	43.3	101	104	G	R	R	R	I	MS	I			
Brevis	14	110	111	+3.1	-0.5	-7	+1	VG	R	R	R		I	I			
Bunker 💩	4	92	97	+3.0	+1.1	+5	+1	G	MR	R	R	I.	I	MR			
AAC Delight @	8	104	104	+0.6	+4.2	-2	+2	VG	R	R	R		I	I			
Pronghorn	20	98	100	-0.3	+0.5	+7	+2	G	MR	R	R	I	I	MR			
Sunray	11	104	103	-1.2	-0.4	-1	+1	G	R	R	R		MR	MS			
Taza 🕲	9	103	97	-0.8	+0.5	+6	+2	G	R	R	R		I	S			
Tyndal 🐵	9	98	101	+0.8	-1.2	-6	0	G	R	R	R			MS			
Winter Habit				- Relative	to Pika												
Pika	6	100	100	68		125	Е	F									
Luoma 💩	5	100	96	-1		+1	L	F									
Metzger	5	96	101	-1		-14	Е	G									

ADDITIONAL INFORMATION

Spring triticale matures two to four days later than **AC Andrew** CWSWS wheat; therefore it should be planted as early as possible. Newer triticale varieties yield two to 10 per cent higher than **AC Andrew**. Susceptibility to fusarium head blight is at least as great in triticale as in wheat. **AC Ultima** has an improved Hagberg Falling Number. **Brevis** has shorter and stronger straw. **AAC Delight**, **Tyndal** and **Bunker** are spring forage types and along with **Taza**, have reduced awns.

Winter triticale has winter hardiness equal to that of winter wheat. Luoma and Metzger have reduced awns. Metzger is shorter with stronger straw.

All triticale cultivars are susceptible to ergot infection and similar in reaction. Severe infestation of ergot can occur in any of the available cultivars if environmental conditions are favourable. **Sunray** represents an improvement in ergot resistance.

Fall Rye Main Characteristics of Varieties

Variety	Years Tested	Yielo Area 1 & 2	l (%) Area 3 & 4	Protein (%)	Winter Survival	Re	esistance ⁻ Shatter- ing	To ¹ Ergot ² (%)	Heading Date ³ (days)	Maturity⁴ (days)	Seed Weight (mg)	Volume Weight⁵ (kg/hL)	Height (cm)	Falling Number (sec.)
Open-Pollinated	-	Relative	to Hazlet	-							Relative	to Hazlet		
Hazlet	20	100	100	11.3	VG	G	VG	1.1	Jun 9	Aug 2	36.6	73.4	100	182
Danko	4	102	94	+0.6	VG	VG			-2	-2	-3.7	+0.5	0	
Prima	32	92	96	+0.3	VG	G	F	-0.3	-1	-3	-5.2	-0.8	+11	+48
Hybrid Varieties														
KWS Bono	11	127	128	-1.1	VG	VG		0.0	+1	0	-4.5	-0.3	-12	+104
Brasetto	6	113	122	-0.9	VG	G		0.0	0	+1	-3.5	-1.7	-10	+107
KWS Daniello	7	118	117	-0.6	VG	VG		-0.1	0	0	-4.2	-1.3	-9	+120
KWS Receptor O	4	134	138	-1.0	VG	VG		-0.1	0	-2	-5.8	-0.2	-10	+104
KWS Sandor ©	4	124	129	-1.2	VG	VG		-0.4	0	-1	-5.5	-1.0	-9	+110
KWS Serafino ©	7	127	130	-1.0	VG	VG		-0.2	0	0	-4.7	-0.8	-9	+135
KWS Trebiano 🕄	7	124	126	-0.8	VG	VG		-0.3	0	0	-1.9	-0.6	-7	+123

¹Ratings: VG = Very Good; G = Good; F = Fair.

² Ergot bodies in grain as per cent of total weight during registration testing. All varieties are susceptible to ergot. Current testing does not suitably differentiate genetically controlled resistance to ergot infection (varietal differences) from other factors such as weather, crop development stage, inoculum load and management.

³ Flowering typically occurs seven to 14 days after heading, depending on weather conditions.

⁴ Wet and cool conditions can prolong maturity beyond these dates.

⁵ Multiply by 0.8 = lbs./bu.

ADDITIONAL INFORMATION

Fall rye is much more cold tolerant than winter wheat or winter triticale, with field survival being approximately 30 to 100 per cent better than winter wheat for current fall rye varieties.

A major factor in marketing rye grain into the milling market is sprouting. This is generally measured using the Hagberg falling number test and is measured in seconds. Typically, a falling number of 180 seconds or greater is preferred by the rye milling market. Fall-

Winter Wheat

Main Characteristics of Varieties

ing number is heavily influenced by moisture around harvest time and producers must make sure rye is harvested in a timely manner, similar to wheat crops. There is considerable variation in fall rye varieties for falling number; this must be considered if the milling market is the targeted end-user for rye grain.

Very little recent information on shattering in rye has been obtained, as it has not been observed in field trials recently, thus no information is available for recently released varieties.

For information on irrigated performance please refer to the publication entitled Crop Varieties for Irrigation at www.irrigationsaskatchewan.com/icdc.

Forage Rye

KWS Propower is a hybrid fall rye variety that is suited for silage use.

Category and	Years	Yield	d (%)	Protein	Winter			Resista	ance To			Head	Maturity	Seed	Volume	Height
Variety	Tested ¹	Area 1 & 2	Area 3 & 4	(%)	Survival	Lodg- ing	Stem Rust	Leaf Rust	Stripe Rust	Bunt	FHB	Awned- ness	Rating	Weight (mg)	Wt. ² (kg/hL)	(cm)
CWRW ³	-	Relativ	ve to CD	C Buteo -	-								Rel	ative to C	DC Bute	0
CDC Buteo	25	100	100	12	VG	F	1	1	S	S	MR	Y	Μ	33.7	81.1	90
AAC Coldfront	5	113	117	+0.3	VG	VG	R	R	R	S	I	Y	L	-1.7	+0.3	-7
AAC Elevate @ §	12	107	102	-0.4	G	VG	MR	1	S	MR	1	Y	Μ	2.5	-2.4	-8
Emerson 💩	15	100	95	+0.5	G	VG	R	I	MR	S	R	Y	Μ	-3.8	-0.6	-4
AAC Gateway 💩	14	97	98	+0.5	F	VG	MR	1	MR	S	1	Y	Μ	-0.2	-1.1	-14
AAC Goldrush	10	104	107	+0.2	VG	VG	MR	R	I	S	I	Y	Μ	-0.8	-2.9	-5
Moats @	16	103	101	+0.3	G	F	R	MR	MR	MS	S	Y	Μ	-1.1	-0.6	+1
AAC Network @	8	101	101	+0.5	G	G	R	MR	R	MR	I	Y	L	-2.6	-1.1	-13
Radiant 💩 §	23	102	102	0.0	VG	VG	S	S	S	S	S	Y	L	+1.8	-2.2	-1
AAC Vortex @	7	98	106	+0.5	VG	VG	R	R	R	S	MR	Y	Μ	+0.2	-0.2	-6
AAC Wildfire @	12	111	115	-0.1	VG	G	S	1	MR	MR	MR	Y	VL	+1.2	-2.3	-5
CWSP ³																
AAC Icefield	10	100	98	-0.9	F	G	R	MR	MR	S	I	Y	Μ	-3.0	-1.9	-10
Pintail	15	108	111	-1.7	VG	F	MS	MS	MR	S	S	Ν	М	-3.9	-4.5	-2
¹ Registration trial data	used to su	nnlomont	rogional	trial data												

¹Registration trial data used to supplement regional trial data.

² Multiply by 0.8 = lbs./bu.

³Includes direct and indirect comparisons with CDC Buteo.

WINTER WHEAT ADDITIONAL INFORMATION

Winter wheat can be grown successfully in most areas if seeded into standing stubble within the optimal seeding date period (generally before Sept. 15) and if there is adequate snowfall.

Winter wheat will often escape fusarium head blight (FHB) and orange wheat blossom midge damage if recommended seeding dates are followed.

For information on irrigated performance please refer to the publication entitled Crop Varieties for Irrigation at *www.irrigationsaskatchewan.com/icdc*.

CANADA WESTERN RED WINTER (CWRW)

AAC Vortex is a new variety with very good winter survival and lodging resistance, resistance to all rusts and moderate resistance to FHB.

Seed of **AAC Network** became available in fall 2021.

Radiant and AAC Elevate have tolerance to the wheat curl mite vector that transmits Wheat Streak Mosaic Virus. To preserve the effectiveness of this wheat curl mite toler¬ance gene, agronomic practices that elimi¬nate the "green bridge" of plant material that provides a reservoir for the mite should be followed whenever possible.

AAC Wildfire expresses tolerance to some biotypes of the Russian wheat aphid.

Radiant and **AAC Wildfire** express bronze chaff at maturity.

<u>CANADA WESTERN SPECIAL PURPOSE</u> (<u>CWSP</u>)

Varieties in the Special Purpose market class have no defined quality attributes and may have specific end uses. Most varieties are intended for ethanol and livestock feed purposes. Producers are encouraged to contact the variety distributor or developer regarding specialty uses of these varieties.

The awnless head of **Pintail** may improve palatability when harvested for forage or sinlage.

AAC Icefield is a hard white winter wheat that expresses high milling yield of brightwhite, low-ash flour with good gluten strength at lower pro¬tein concentrations that may be of interest in some niche markets. For more information contact the distributor.

Interpreting Resistance to Sprouting in Wheat

What does resistance to sprouting of wheat in the SaskSeed Guide mean? When a common wheat or durum wheat variety reaches physiological maturity (30 per cent to 35 per cent moisture), the seeds generally will not germinate until dormancy has been overcome. The length of time of this dormancy is referred to as degree of resistance to sprouting. The dormancy period is under genetic control and is a trait of each variety.

How is the length of dormancy period or resistance to sprouting measured?

Specialized field trials are grown at the Swift Current Research and Development Centre. All newly registered varieties and checks with known levels of sprouting response are grown in replicated trials for a minimum of three years. All varieties are given the same time-period between the seed reaching 18 per cent moisture and an initial sampling time. When seed of a variety reaches 18 per cent moisture, a sample of 10 heads from primary tillers are collected and stored at -20°C which stops the after-ripening process. Ten days later another set of 10 heads is collected from the field and stored at -20°C.

The heads of all varieties from the first sampling time are placed upright in a specialized rain-simulator. An initial wetting treatment of about 135mm (5.3 inches) over 5 hours is followed by 30 minutes of misting every 12 hours. Temperature is maintained at 18°C and relative humidity greater than 95 per cent.

After five to six days, the sprouting susceptible checks will have roots visible and coleoptiles visible on multiple kernels while the sprouting resistant checks will have none or very limited visible evidence of sprouting. This difference in sprouting of the checks is used to establish a range in expected sprouting response of the varieties being characterized. Each head is assayed for visible sprouting of a root or coleoptile. The number of heads with visible evidence of sprouting of the 10 heads is recorded.

Following the artificial rain simulation treatment and scoring for number of heads with visible sprouting, the samples are dried down, threshed and percentage of kernels sprouted measured. The same procedure is repeated for the heads collected at the second sampling date.

Thus, four variables are measured, namely, time-one heads sprouted, time-two heads sprouted, time-one kernels sprouted and time-two kernels sprouted. The data is analyzed using a statistical procedure called Least Squares Means. Five categories of resistance to sprouting have been established based on a set of checks that have been tested for many years and have expressed sprouting response consistently regardless of growing season. The more resistant a variety is to these artificial sprouting conditions, the more robust the dormancy is under wet field conditions (dormancy is a measure of pre-harvest sprouting resistance in the field) The reported resistance to sprouting for some varieties has changed between the 2023 Seed Guide and the 2024 Seed Guide which resulted from some issues arising from Covid 19 and staff changes. The January 2024 ratings have been thoroughly reviewed.

How does the ratings for sprouting resistance reported in the Sask Seed Guide relate to Hagberg Falling Number?

Hagberg Falling Number (HFN) measures the changes in the pasting properties of the starch component of the grain caused by alpha-amylase activity. To conduct a HFN test, grain is ground into meal, water is added, mixed with a stirrer, and heated for 60 seconds. The falling number is the number of seconds it takes for the stirrer or plunger to fall to the bottom of the test tube. Alpha amylase is an enzyme that is produced during the germination of grain. Therefore, sprouted kernels and severely sprouted kernels are grain grading factors. HFN can be used as an indicator of the soundness of the grain. Typically, varieties with a high level of resistance to sprouting maintain a relatively high falling number under wet harvest conditions better than varieties with poor sprouting tolerance.

Sprouting resistance measures the level of dormancy of ripened grain under conditions favorable for germination. Hagberg Falling Number measures the breakdown of starch to sugar by the alpha amylase enzyme and the resulting changes to the structural integrity of the starch protein matrix of grain.

Because the amount of alpha amylase in the kernel can negatively affect grain quality, grain millers and manufactures might specify minimum HFN values. HFN measures the pasting properties of starch and the resulting changes to the structural integrity of the starch/protein matrix of grain caused by alpha amylase activity. In summary, a good sprouting resistance rating can be used as an indication/predictor that a variety will remain dormant and maintain a high falling number (and usually better grade) under wet harvest conditions.

For further information contact: Dr. Richard Cuthbert 306-770-4496 or *Richard.Cuthbert@agr.gc.ca* Dr. Ron DePauw 306-315-4545 or *rdepauw@secan.com*

Malting Barley

Main Characteristics of Varieties

Category ¹	Years	2 or 6		Yie (% AAC %)		Relative				- Resis	tance 1	ō				
and Variety	Tested ²		Awns ³	Area	Area 3 & 4		Lodg- ing		Spotted Net Blotch⁵	Spot Blotch	Scald		Other Smuts	Root Rot	Stem Rust	FHB
Malting Acceptance: Re	commen	ded														
AAC Synergy 💩	7	2	R	100	100	М	F	MR	R	R	S	S	I	I	MR	Ι
CDC Churchill @	7	2	R	105	104	М	G	MR	MR	I	S	MS	MR		MR	MS
AAC Connect @	7	2	R	99	95	Μ	G	I	MR	MR	S	S	R	MS	MR	MR
CDC Copeland 💩	7	2	R	92	93	Μ	F	I	I	S	MS	MS	Ι	Ι	MR	I
CDC Fraser @	7	2	R	100	98	Μ	G	MR	R	R	MS	R	R	MS	MR	I
Malting Acceptance: In I	Developr	nent or	⁻ Limited	d Demano	ł											
CDC Bow @	7	2	R	94	93	М	VG	S	MR	Ι	MS	S	Ι	MS	MR	Ι
AB BrewNet @	7	2	R	96	100	L	G	MS	I	MS	I	MS	MR		MR	MR
CDC Copper @	7	2	R	104	100	Μ	G	MR	MR	I	MR	I	MR		1	MS
CDC Goldstar ⁶	7	2	R	99	95	М	G	I	MR	I	S	I	R	S	MR	MS
Legacy	6	6	S	90	85	Μ	G	S	MR	MR	MS	I	MR	MR	MR	MS
AC Metcalfe	7	2	R	87	86	М	F	S	I.	I	MS	R	I	I	MR	1
CDC PlatinumStar ⁶ @ §	7	2	R	94	88	Μ	F	I	MR	S	S	S	R	S	I	MR
AAC Prairie	5	2	R	96	97	М	F	MR	I	I	MS	S	MR		MR	Ι
Other ⁷										_						
Torbellino §	4	2	R	97	93	М	G	MS	MS	MS	I	MS	R		MS	S

¹ These categories are established annually by the Canadian Malting Barley Technical Centre (Call 204-984-4399 for more information)

² Registration and regional trials in Saskatchewan.

³ R = Rough; S = Smooth.

⁴ Relative maturity of the check AAC Synergy is M (on average, 94 days from seeding to swathing ripeness).

⁵ There are two forms of net blotch, netted (*Pyrenophora teres f. teres*) and spotted (*Pyrenophora teres f. maculata*). Generally, in Saskatchewan, the netted form is more prevalent. ⁶ CDC PlatinumStar and CDC Goldstar are available only through a closed loop Identity Preserved program offered by Prairie Malt Limited/Sapporo Breweries and their agents.

⁷ Although not on the CMBTC list, a malting barley market may exist for these varieties.

ADDITIONAL INFORMATION

Growers are reminded that the malting and brewing industry is cautious about using new varieties. The Canadian Malting Barley Technical Centre prepares a list of recommended varieties annually. The recommended list is available on page VR20.

Varietal purity is critical to producing high-quality malt. Malting and grain companies require a minimum 95 per cent varietal purity specification on malting barley deliveries.

Growers are cautioned that most malting varieties, especially two-row barley, are more susceptible to sprouting. Harvesting grain over 16 per cent moisture and then using aeration bins for drying can lead to sprouting and embryo death. Seed with reduced germination is undesirable for seed or malting.

For information on irrigated performance please refer to the publication entitled Crop Varieties for Irrigation at

www.irrigationsaskatchewan.com/icdc.

Lines Tested for Malting and Brewing Quality

Small-scale tests are a good measure of malting potential, but are not sufficient to determine the commercial acceptability of malting varieties. Final acceptance is given only after two years of successful plant scale evaluation. Several carload lots of barley are malted and brewed. The beer is then given the ultimate test—a taste panel. This process normally takes a minimum of three years, since a crop grown in one year will be malted in January-February, brewed in May-June and aged and tasted in October-November of the following year.

Feed and Food Barley

Main Characteristics of Varieties

Category	Years	2 or 6			eld Synergy)	Relative				Resis	stance	То				
and Variety	Tested ¹	Row	Awns ²	Area 1 & 2	Area 3 & 4	Maturity ³	Lodg- ing	Netted Net Blotch⁴		Spot Blotch	Scald		Other Smuts	Root Rot	Stem Rust	FHB
Hulled																
Altorado 🛛	7	2	R	104	99	М	G	S	MR	S	S	MR	MR	MR	MR	Ι
CDC Austenson 💩	7	2	R	102	103	М	G	MS	R	MR	S	S	R	I	Ι	Ι
Bighorn 🕲	6	2	R	113	106	Μ	F	1	1	I	S	1	R		I	I
Brahma 💩	7	2	R	100	99	Μ	G	S	I	S	MS	MS	R	MR	MR	I
Canmore @	7	2	R	96	99	L	G	MS	MR	I	MR	R	R	I	MS	I
Cantu ©	6	2	R	108	104	L	G	I	I	I	S	I.	R		R	I
Claymore @	7	2	R	103	98	L	VG	S	I	I	S	S	R	I	MR	MR
CDC Cowboy @	6	2	R	85	89	L	F	I	MR	I	MS	MS	MR	I	MR	MR
CDC Durango 😂	5	2	R	107	107	Μ	VG	MR	MS	I	MS	S	R		I	I
Ferguson 3	5	2	R	109	105	Μ	G	MS	MS	S	S	S	R		I	I
AB Hague 🛛	6	2	R	100	100	L	G	1	I	I	I.	MR	R		MR	MR
lbex 🛛	6	2	R	105	103	Μ	G	I	I	I	S	S	R		R	I
AAC Lariat 3	4	2	R	107	103	Μ	G	R	MR	I	S	R	R		R	MS
CDC Maverick @	6	2	S	79	83	Μ	F	I	MR	I	MS	S	R	I	MR	MR
Oreana 🛛	7	2	R	98	93	L	VG	S	MR	I	S	S	R	I	I	S
AB Prime ©	5	2	R	107	103	М	G	MR	I	I	I	S	R		R	Т
CDC Renegade @	4	2	S	107	97	Μ	F	1	MR	MS	S	MS	MR		MR	MR
Sirish 🛛	7	2	R	95	91	Μ	VG	MS	MS	MS	MR	S	R		S	MS
AAC Stockton ©	3	2	R	101	103	Μ	F	I	I	I	S	R	R		R	MR
AB Wrangler @	7	2	R	103	101	М	F	I	I	MR	MS	MS	MR		R	MR
AB Advantage 🛛	7	6	S	103	100	VL	VG	MS	I	I	I	MR	I		Ι	S
AB Cattlelac @	7	6	SS	100	100	L	VG	MS	MR	R	I.	1	R		I	S
AC Rosser	11	6	S	101	99	Μ	G	1	MR	MR	S	MS	MR	MR	MR	S
AB Tofield 🕲	6	6	S	106	105	L	G	MS	I	Ι	I		MR		R	S
Hulless																
CDC Clear 💩	7	2	R	78	89	L	G	MS	R	I	MS	R	R	Ι	MR	MR
CDC McGwire @	8	2	R	84	83	М	G	I	MR	I	I	MS	MR	MR	I	MR
Hulled varieties being	tested fo	or adapt	ability in	Westerr	n Canada											
RGT Asteroid © VUA	2	2	R	95	88	L	VG									
Esma 😂 VUA	4	2	R	106	100	М	G									
KWS Kellie 🛛 VUA	4	2	R	107	98	L	G									
RGT Planet 🛛 VUA	3	2	R	102	98	М	G									

¹ Registration and regional trials in Saskatchewan.

² R = Rough; S = Smooth; SS = Semi-Smooth.

³ Relative maturity of the check, AAC Synergy, is M (on average, 94 days from seeding to swathing ripeness).

⁴ There are two forms of net blotch: netted (Pyrenophora teres f. teres) and spotted (Pyrenophora teres f. maculata). Generally, in Saskatchewan, the netted form is more prevalent.

ADDITIONAL INFORMATION

Most available varieties are susceptible to one or more types of smut. Therefore, seed of susceptible varieties should be treated with a registered fungicide on a regular basis.

Two-row barley varieties are generally more resistant to shattering than six-row varieties.

Forage Barley

AB Advantage, AB Cattlelac, AB Tofield and AC Ranger are six-row forage varieties. AB Hague, CDC Cowboy, CDC Maverick and CDC Renegade are two-row forage varieties.

<u>Hulless</u>

In hulless varieties the hull is left in the field; therefore, comparable yields are nine to 12 per cent lower. Hulless seed is more susceptible to damage than hulled seed, so handling should be minimized.

CDC Ascent, CDC Fibar, CDC Marlina, CDC Rattan and CDC Valdres are tworow, high beta-glucan, waxy starch varieties. CDC Hilose is a two-row, high beta-glucan, high amylose starch variety. CDC Carter, CDC McGwire and Roseland are two-row, normal starch varieties.

Irrigation

Disease resistance, straw strength and maturity are more critical when barley is grown under irrigation. Growers should select early, strong-strawed, disease-resistant varieties. For information on irrigated performance please refer to the publication entitled Crop Varieties for Irrigation at

www.irrigationsaskatchewan.com/icdc.

I FY VAR ING BA



provides producers with an indication of which malting barley varieties have the greatest potential for selection and marketing. Each variety on the recommended list has been tested at the CMBTC and all exhibit good malting characteristics. All varieties on the list are registered with the Canadian Food Inspection Agency (CFIA).¹

RECOMMENDED VARIETIES²

VARIETY	AAC CONNECT	CDC FRASER	CDC CHURCHILL	AAC SYNERGY	CDC COPELAND
EXPORT DEMAND	Growing 🛉	Growing	Developing	Peaked	Peaked
DOMESTIC DEMAND	Growing 🛉	Growing	Growing	Declining 🕴	Declining 🕴
PRODUCTION	Increasing 🛉	Increasing 🕇	Increasing	Stable 🔶	Decreasing ↓
SEED DISTRIBUTOR	CANTERRA SEEDS	SeCan	SeCan	FP Genetics	SeCan

VARIETIES IN DEVELOPMENT

These newly registered varieties are undergoing seed propagation and commercial market development. Contact the seed distributor for opportunities to trial these promising new varieties.

VARIETY	AB	AAC	AB
	BREWNET	PRAIRIE	DRAM
SEED DISTRIBUTOR	SeedNet	CANTERRA SEEDS	SeedNet

ADDITIONAL MALTING VARIETIES

Check with your malting barley buyer prior to seeding for additional contracting opportunities including the following varieties:

- AC Metcalfe (SeCan)
- CDC Bow (SeCan)
- Legacy (FP Genetics)
- CDC Copper (FP Genetics)
- Bill Coors 100 (Stamp Seeds)
- CDC GoldStar (CANTERRA SEEDS)³

A list of all Canadian Grain Commission designated malting barley varieties can be seen on the CGC website under "Variety Designation Lists".4

insurance agencies). All other varieties 23.1 ¹The varieties on this recommended list are targeted **CMBTC VOTING MEMBERS** primarily at western Canada and may not reflect malting barley varieties with the greatest potential for selection and marketing in eastern Canada. "Peaked" indicates maximum demand for this variety has Alberta **BOØRTMALT** Cargill Canadian Grain Commission canadienne Commission des grains Grains been reached, with future demand expected to decline. ³Contact Boortmalt for contracting opportunities ⁴ https://www.grainscanada.gc.ca/en/grain-quality/ MANITOBA Prairie Public RICHARDSON SaskBarley VITERR/\ variety-lists/ CROP Breeders cmbtc.com

For inquiries please contact the CMBTC by email at cmbtc@cmbtc.com or call 204-984-4399.

THE CMBTC AND ITS **MEMBERS RECOMMEND:**

CANADIAN MALTING BARLEY **TECHNICAL CENTRI**

Talk with your malting or grain company representative, local elevator operators, or representative seed company about opportunities to grow and market malting barley in your area.

Use certified seed and additional management practices to help ensure high quality malting barley and varietal purity. Malt buyers specify varietal purity >95%.

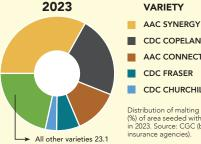
Explore opportunities to contract production of malting barley varieties.

SEEDED AREA BY MAJOR MALTING VARIETY **PERCENTAGE (%) - WESTERN CANADA**

VARIETY

CDC COPELAND

AAC CONNECT



CDC CHURCHILL 0.3 0.9 3.1 Distribution of malting barley varieties as a percentage (%) of area seeded with malting barley in western Canada in 2023. Source: CGC (based on data from provincial crop

2021

28.2

34.8

8.7

3.3

2022 2023

28.5

31.2

9.7

3.8

32.2

22.3

12.3

6.4



Canada

Malteurop

Oat Main Characteristics of Varieties

	Years		eld Camden)	Test	%	Hull	%	Relative	Height		- Resista	ance To	
Variety	Tested ¹	Area 1 & 2	Area 3 & 4	Weight (g/0.5L)	Hull	Colour	Plump	Maturity ²	(cm)	Lodging	Stem Rust	Crown Rust	Smut
CS Camden @	7	100	100	242	24.3	White	82	L	94	VG	S	MS	I
AAC Anthony 🕄	4	103	102	241	25.5	White	95	L	99	G	MS	S	R
CDC Anson ©	4	100	101	243	20.7	White	90	Μ	85	VG	S	MR	R
CDC Arborg @	7	105	106	250	20.1	White	85	М	108	VG	S	I	R
CDC Boyer	7	88	90	232	23.3	White	85	М	105	G	I	I	MS
CDC Byer 🕄	3	101	102	245	22.6	White	86	L	92	VG	S	MR	R
CDC Dancer §	7	88	88	253	19.8	White	86	М	103	G	I	I	R
Derby	7	87	92	247	22.9	White	79	М	107	G	S	S	MS
AAC Douglas @	7	102	99	245	20.7	White	81	М	98	G	I	MR	R
CDC Endure @	7	106	105	245	21.2	White	89	М	102	VG	S	MR	R
CDC Haymaker @	5	82	85	225	24.9	White	87	VL	111	G	S	S	MR
Kalio 🛛	3	96	97	249	21.8	White		М	91	G	S	MR	R
Kyron 🛛	4	105	101	244	23.7	White		М	98	G	S	MR	R
CDC Minstrel 💩	7	95	97	245	21.0	White	92	L	98	VG	I	MS	R
AC Morgan	7	100	102	236	25.1	White	82	L	101	VG	S	S	I
CDC Morrison @	7	91	86	248	24.4	Yellow	83	L	95	VG	I	MS	R
CDC Nasser	7	98	97	233	21.8	White	79	VL	106	G	MS	S	R
AAC Neville 3	3	98	100	248	25.3	Yellow	85	L	87	VG	I	S	R
CDC Norseman @	7	95	95	241	20.0	White	81	М	102	G	S	MR	MS
ORe3542M @	7	97	92	247	22.5	White	95	L	93	VG	S	R	R
ORe Level48 @	5	91	88	250	20.5	White	89	L	95	VG	I	MR	R
ORe Level50 @	5	89	87	248	21.5	White	93	L	98	VG	S	R	R
CDC Ruffian 💩	7	101	97	247	20.4	White	88	L	95	G	S	I	R
Souris 💩	7	97	93	253	21.5	White	72	М	98	VG	MR	MS	R
Summit 💩	7	93	95	256	21.6	White	81	М	94	G	I	I	R
Triactor @	7	103	108	240	22.8	White	80	L	99	G	S	MR	I
AAC Wesley @	5	97	99	246	20.9	White	85	М	91	G	1	MS	R

¹ Registration and regional trials in Saskatchewan.

² Maturity rating L = 98 days.

ADDITIONAL INFORMATION

Although disease pressure is lower in Saskatchewan than in Manitoba, crown rust races capable of attacking most varieties, except those with an MR or R rating, are increasing in Saskatchewan. Early seeding will reduce the likelihood of severe infection.

Producers growing oats for the milling market are advised to check the "approved" varieties list available from the various oat millers.

For information on irrigated performance please refer to the publication entitled Crop Varieties for Irrigation at *www.irrigationsaskatchewan.com/icdc*.

Feed Oat

CDC SO-I and **CDC Nasser** are specialty feed oat varieties with higher digestible energy for cattle.

Forage Oat

CDC Baler, **CDC Haymaker** and **Murphy** are forage oat varieties available for annual forage production in Saskatchewan.

Hulless Oat

AC Gwen is a hulless variety available for production in Saskatchewan. The hull is part of normal oat yield, thus hulless types yield less. They are difficult to handle and store and should be stored at less than 12 per cent moisture.

False Oats or Fatuoids

False wild oats, or fatuoids, are off-types within common oat fields that have an appearance similar to wild oat, most notably a prominent, dark awn and increased hairiness at the base of each floret. They are thought to result from the infrequent cross-pollination between common oat (*Avena sativa*) and true wild oat (*Avena fatua*). As such, their presence will likely be observed more often in fields planted from farm-saved seed. They have been reported within fields of common oat at rates up to one per cent and occur within all oat varieties.

Canary Seed

Main Characteristics of Varieties

Variety	Туре	Years	Yield¹ (%)	Days to Heading	Days to Maturity	Height (cm)	Test Weight (kg/hL)²	Seed Weight (g/1000)
) (° -	Tested			Relative to C	DC Bastia		
CDC Bastia	glabrous	16	100	55	98	99	70.7	8.0
CDC Calvi 🛙	glabrous	12	106	+1	+3	+4	+0.6	+0.3
CDC Cibo @	glabrous	12	107	0	0	-9	-0.5	+0.2
CDC Lumio 🕲	glabrous	8	117	+2	+1	+2	-0.5	+0.4
Cantate	hairy	16	115	0	+3	-3	-7.3	+0.6
Keet	hairy	16	127	+3	+3	+4	-6.1	-0.3

¹ Yield data not collected by Area, 2007-2022.

² Multiply by 0.8 = lbs./bu.

ADDITIONAL INFORMATION

The seed of annual canary grass, more commonly called Canary seed, is used as food for caged and wild birds. **Keet** pedigreed seed has not been produced in recent years.

Seed hulls of **CDC Bastia**, **CDC Calvi**, **CDC Cibo** and **CDC Lumio** do not have the small sharp hairs that cause irritation when Canary seed is threshed and handled and are called glabrous. **CDC Cibo** is yellow-seeded while the other varieties produce brown seed.

Glabrous varieties that have been dehulled are approved for human consumption in Canada and the United States, but markets are currently limited.

Canary seed plants have a dense, shallow root system and growing the crop on sandy soils is not recommended. Canary seed may be grown successfully on stubble, providing adequate moisture is available for rapid germination and emergence. The recommended seeding rate is 34 kg/ha (30 lb./ac.) with germination greater than 85 per cent. Reduced emergence might be expected if Canary seed is seeded below five cm depth.

Canary seed is subject to damage by English grain aphid and bird cherry oat aphid. Aphid populations build up rapidly on leaves and stems, inside the boot and panicles of the plant in July and August and may require an insecticide application to prevent yield loss. Information from the United States indicates that infestations of 10 to 20 aphids on 50 per cent of the stems prior to soft dough stage may cause enough damage to warrant insecticide application. The aphids often hide in the dense head of the Canary seed plant. Damage may occur at populations below these levels.

Canary seed leaf mottle is a foliar disease that can cause yield losses. Leaf mottle is caused by a fungus, *Septoria triseti*, that only affects Canary seed. The disease is inconspicuous at early stages because there is little visual contrast between healthy and diseased leaf area. Stubble-borne inoculum is the source of infection, thus crop rotation is key in limiting the severity of leaf mottle.

In recent years *Fusarium spp.*, particularly *F. graminearum*, were commonly found in a majority of the Saskatchewan Canary seed fields surveyed. The average incidence within fields was generally low (three to four per cent). In most instances there were no obvious infection symptoms and seed plating was required to detect the fungus. In some cases an orange discoloration arising from fusarium infection is visible on the infected panicles in the field.

Canary seed is resistant to shattering. It may be straight-combined or swathed when fully mature. For more information on Canary seed, consult the Ministry of Agriculture publication *Canaryseed*.

OTHER CROPS

BUCKWHEAT

Buckwheat is sensitive to high temperatures and dry weather conditions in the blossom stage, which can reduce seed set and yields. New self-pollinated varieties are being released. Buckwheat is very susceptible to frost at all stages of growth. Delayed seeding is advisable to avoid spring frost.

CARAWAY

Caraway is a biennial spice crop, producing seed in the second year and sometimes in the third year. Seedlings are small, slow in developing and compete poorly with weeds. The crop is usually swathed because of its indeterminate growth habit and seed shattering.

Quinoa

Quinoa (Chenopodium quinoa) is a long season (95 to 120 days to maturity) broadleaf pseudocereal that can be grown on a wide range of soil types. Early in the growing season, it is sensitive to excessive moisture. Though quinoa can tolerate and grow in dry areas, it yields higher in higher moisture areas and under irrigation. Quinoa is frost-tolerant both as a seedling and at maturity. Seeding mid-May, around May 15th, into a well-prepared seedbed is considered best practice due to the long growing season required by the crop. Quinoa can be direct seeded at a 1.5 cm (0.5 in.), though at least one tillage pass prior to planting is preferred for even emergence.

SAFFLOWER

Safflower is an annual oilseed or birdseed crop that can be grown successfully in the Brown Soil Zone. Safflower must be sown early (late-April).

Saffire matures in about 120 days. Seed should be planted shallow but into a firm, moist seedbed at about 30 kg/ha (27 lb./ac.). **Saffire** has moderate resistance to sclerotinia head rot and alternaria leaf spot. Contract production is advised.

CORIANDER

Coriander is an annual spice crop. Seedlings are small, slow to develop and compete poorly with weeds. The large seeded type is earlier maturing than the small seeded type. **CDC Major** is a large-seeded variety and **CDC Minor** is a small-seeded variety. The crop is usually straight-cut to avoid wind damage in swaths. For more information, consult the Ministry of Agriculture publication *Coriander*.

FENUGREEK

Fenugreek is a leguminous spice crop adapted to dryland conditions in the Dark Brown and Brown Soil Zones. The crop should be seeded early to avoid yield and quality loss from fall frost. Contract production is advisable, as markets are limited.

With sufficient moisture, quinoa is tolerant to high temperatures and is resistant to lodging. Quinoa has an indeterminant growth habit. Heights will vary depending on fertility and environmental conditions, but average about 100 cm tall. Quinoa should be straight cut at maturity.

Quinoa is grown exclusively under total production contract, with the seed marketed as whole seed, as ingredients and in value-added markets.

NQ94PT[⊕] is a golden seeded variety with high seed yield and uniform, medium/late maturity. **NQ Red**[⊕] is a red-seeded quinoa variety with high seed yield and medium maturity. **NQ20W®** is a white seed quinoa variety with high yields and early maturity. **NQ20BL®** is a black seeded variety with late maturity and high yield.

For more information on quinoa, contact NorQuin at 1-855-778-4662 or *www.quinoa.com.*

PULSE CROPS

Lentil

Main Characteristics of Varieties

				eld				Resist	ance To	0		
Variety	Herbicide Tolerance ¹	Years Tested ²	(% CDC Area 1 & 2	Maxim) Area 3 & 4	Height (cm)	Days to Flower	Maturity Rating ³	Ascochyta Blight	Anthracnose Race 1	Seed Coat Colour	Cotyledon Colour	Seed Weigl (g/1000)
Small Red												
CDC Maxim	CL	18	100	100	34	51	E/M	MR	MR	gray	red	40
CDC Dazil	CL	13	97	92	33	53	E/M	MR	I	gray	red	35
CDC Impulse 🛛	CL	14	109	103	37	52	E/M	MR	MR	gray	red	44
CDC Nimble 🛛	CL	10	108	109	35	52	E/M	MR	MR	gray	red	38
CDC Proclaim 🛛	CL	13	106	104	34	51	E/M	MR	MR	gray	red	40
CDC Redmoon @		13	113	107	33	52	E/M	MR	MR	gray	red	41
CDC Simmie 🛛	CL	9	107	104	34	53	E/M	MR	MR	gray	red	39
Extra Small Red												
CDC Impala	CL	13	84	82	30	51	Е	MR	MR	gray	red	31
Large Red												1
CDC KR-2 🛙	CL	11	104	90	37	52	М	MR	MR	gray	red	55
CDC Monarch ©	CL	7	120	119	37	52	E/M	MR	MR	gray	red	51
CDC Sublime ©	CL	8	118	107	38	54	E/M	MR	MR	green	red	53
Small Green												
CDC Imvincible	CL	14	94	81	33	49	Е	MR	MR	green	yellow	34
CDC Jimini 🗯	CL	8	108	99	36	50	E/M			green	yellow	38
CDC Kermit 🛛		14	106	97	36	49	E/M	MR	MR	green	yellow	34
CDC Viceroy		6	97	98	34	49	E	MR	MR	green	yellow	33
Medium Green										-		1
CDC Imigreen	CL	11	78	71	44	50	М	MR	S	green	yellow	57
CDC Impress	CL	7	87	71	34	50	М	MR	MS	green	yellow	52
Large Green										-		1
CDC Greenland		19	89	70	38	52	M/L	MR	S	green	yellow	64
CDC Greenstar		15	99	86	40	52	M/L	MR	I	green	yellow	73
CDC Grimm 🛽 🕲	CL	8	94	84	40	55	M/L	MR	MR	green	yellow	75
CDC Impower	CL	12	82	68	41	52	M/L	MR	S	green	yellow	64
CDC Lima 🛛	CL	11	93	92	35	51	M/L	MR	S	green	yellow	74
French Green										<u> </u>		
CDC Marble		14	103	96	36	49	E	MR	1	green marble	yellow	34
CDC Peridot	CL	8	84	94	37	48	E	1		green marble	yellow	38
CDC Pilgrim ©	CL	6	98	93	35	52	E/M			green marble	green	33
Green Cotyledon											5	
CDC QG-3 @	CL	7	92	66	38	53	E/M		MR	green	green	46
CDC QG-4	CL	9	93	91	36	53	E/M	I		green marble	green	33
Spanish Brown										3.00	9.0011	
CDC SB-3 @	CL	8	90	87	35	51	E	1	MR	gray dotted	yellow	38
CDC SB-4 @	CL	8	103	101	34	53	E/M	1	MR	gray dotted	yellow	41
¹ CL indicates Clearfi	-	-	100	101	01	00	_/ IVI	'	ivii x	gray dollod	,0100	- T I

¹ CL indicates Clearfield[®] tolerant variety.

² Co-op and Regional Trials in Saskatchewan since 2006. Comparisons to the check variety, small red lentil CDC Maxim.

³ Normal maturity range in days based on May 1 seeding is E = 100, VL = 110 but maturity can be much earlier in dry years, much later in cool wet years. See page VR10 for more information on maturity range in lentil.

ADDITIONAL INFORMATION

Seed supplies may be limited for recently released varieties such as CDC Simmie, CDC Sublime, CDC Jimini.

Types of Lentils

Small red lentils are the most popular class grown in Saskatchewan. Large red lentils have red cotyledons with a much larger seed size than small red lentils.

Green lentils are classified by seed size, with the small greens sometimes referred

to as Eston-type and the large greens referred to as Laird-type. They have green seed coats with a yellow cotyledon. The large green types represent the highest share of green lentil acres.

French green lentils have a green-marbled seed coat with yellow cotyledons. Seed size is small, most similar to small red lentils. French green lentils retain their shape better than small reds or greens upon cooking. **CDC Marble** has a slightly lighter colour pattern than other French green varieties. Green cotyledon lentils have a green or mar-bled seed coat with green cotyledons and a small-to-medium seed size.

Spanish brown lentils have a grey-dotted seed coat with yellow cotyledons. This market class is sold primarily into Spain. Seed size is small, most similar to small reds.

Chickpea

Variety	Years	Yie (% CDC		Ascochyta	Height	Days to	Maturity	Seed Weight	Seed	Seed or Seed Coat	Tolerance to Solo ADV
	Tested	Area 1	Area 2	Blight ¹	(cm)	Flower		(g/1000)	Shape ²	Colour ³	(imazamox) herbicide
Kabuli											
CDC Lancer ©	5	100	100	4.4	40	52	М	353	RH	В	yes
Amit (B-90) 💩 §	4	89	95	4.4	46	56	L	257	Ro	В	no
CDC Frontier	3	97	103	4.5	44	55	L	349	RH	В	no
CDC Leader	5	94	89	4.6	41	53	М	385	RH	В	no
CDC Orion	4	85	89	5.1	43	51	L	426	RH	В	no
CDC Orkney 3	5	99	103	4.7	43	53	ML	359	RH	В	yes
CDC Palmer 🛛 §	3	96	92	4.9	41	52	ML	413	RH	В	no
CDC Pasqua 🛛	5	86	92	4.6	42	52	L	417	RH	В	yes
CDC Pearl ©	5	98	101	4.4	43	52	ML	291	RH	В	yes
Desi											
CDC Consul	3	96	95	4.0	45	53	М	299	Р	LT	no
CDC Cory §	3	99	101	4.3	46	56	М	269	A/P	Т	yes
CDC Kala 🛛	5	89	87	4.3	40	52	E	237	А	BD	yes
CDC Sunset ©	4	93	98	4.3	43	53	M	284	A/P	LT	yes

¹ Ascochyta Blight at pod filling period: 0-9 scale; 0 = no symptom; 9 = plants are completely blighted. Scores 4-6 are considered intermediate resistance.

² Seed shape: A = angular; P = plump; RH = Ram-head; Ro = Round.
 ³ Seed or seed coat colour: B = beige; BL = black; LT = light tan; T = tan.

ADDITIONAL INFORMATION

Please refer to the 2024 SaskSeed® Guide for pedigreed seed availability. For more details on production, consult the Growing Pulses section of the Saskatchewan Pulse Growers webpage (www.saskpulse.com).

Field Pea

Main Characteristics of Varieties

	Years Yiel	′ield (%)		Protein R			Vine			F	Resista	nce To			Seed	
Variety	Years Tested ¹	1, 2 & South 3	North	Irriga- tion ²	Protein (%)	Relative Maturity	0	Length (cm)	MB ⁴	Powdery Mildew	Fusarium Root Rot	 SCB⁵	Bleach- ing	SCD ⁶	Gree- ness ⁷	Weight (g/1000)
Yellow		Relative t	o CDC A	Amarillo												
CDC Amarillo	14	100	100	100	23.0	М	3.5	85	4.5	R	MR	F	na	F	G	230
Abarth 🛛	7	93	90	92	-0.1	Е	3.5	75	5.0	R	I	F	na	G	G	280
AAC Aberdeen 🛙	5	108	107		-1.1	М	3.5	85	4.5	R	I	F	na	F	G	250
AAC Ardill	10	102	99	91	-1.5	М	3.5	85	4.5	R	MR	G	na	G	G	230
AAC Beyond 🛛	5	107	108		+0.3	Е	4.5	80	5.0	R	MR	F	na	F	G	220
Boost 🛛	4	101	101		+1.2	М	4.5	90	4.5	R	MR	G	na	G	G	230
CDC Boundless ©	4	109	105		+0.8	Μ	3.0	90	4.5	R	MR	G	na	G	G	230
CDC Canary 🛙	10	99	100		+0.1	Е	3.5	85	4.5	R	I.	G	na	F	F	230
Caphorn 🛛	4	99	98		+1.7	Μ	4.0	80	5.0	R	MR	F	na	G	G	260
AAC Carver 🛛	7	102	100		-1.3	E	4.0	85	5.0	R	I	G	na	F	G	240
AAC Chrome 🛛	7	106	104		-1.0	Μ	4.5	75	4.5	R	1	G	na	G	G	240
CDC Citrine 🛛	6	108	110		+0.3	Μ	4.0	85	4.0	R	MR	G	na	G	G	220
CDC Engage 😂	4	107	107		+0.7	Μ	3.5	85	4.5	R	I	G	na	G	G	240
CDC Golden	10	92	83	90	+0.7	Е	4.5	75	5.0	R	I	G	na	G	G	230
CDC Hickie 🛛	7	107	106		+0.5	Μ	3.5	85	4.5	R	MR	G	na	G	G	230
CDC Inca 🛛	12	104	102	105	-0.6	М	4.0	85	4.5	R	I	G	na	G	F	230
AAC Julius 🛛	5	110	105		+0.4	E	4.0	85	4.5	R	MR	G	na	G	G	210
CDC Lewochko 🛙	10	104	104		+0.9	М	3.5	90	4.5	R	I	G	na	G	G	230
AAC McMurphy 🛛	3	102	101		+0.6	Μ	3.5	85	4.5	R	MR	G	na	F	G	250
CDC Meadow	12	93	90	91	-0.5	E	4.0	85	5.0	R	I	G	na	G	G	220
AAC Planet ©	3	107	102		+1.2	Μ	3.5	90	4.5	R	MR	G	na	F	G	220
AAC Profit 🛛	6	103	109		+0.8	М	4.5	90	4.5	R	I	F	na	G	G	230
Prostar 🛛 VUA	4	101	101		+1.2	Μ	4.0	80	4.5	R	MR	G	na	G	G	250
CDC Saffron	12	98	92	93	-0.3	E	4.0	80	4.5	R	I	G	na	F	G	250
CDC Spectrum @	12	105	103	94	+0.7	М	3.5	85	4.5	R	I	G	na	G	F	240
CDC Tollefson @	7	108	108		-0.3	М	3.0	90	4.0	R	MR	G	na	G	G	240
CDC 5791	4	107	103		+0.6	М	4.0	90	4.5	R	MR	G	na	G	G	250
CDC 5845 © VUA	4	107	107		+0.6	М	3.5	90	4.0	R	MR	G	na	G	G	240
Green		400	100				4.0	0.5	4 -			-		0		
CDC Forest @	11	102	103		0.0	M	4.0	85	4.5	R		G	F	G	na	230
CDC Greenwater	11	99	93	89	-0.9	M	3.5	90	4.0	R	MR	F	G	F	na	230
CDC Huskie ©	6	110	108		-0.8	M	3.5	85	4.0	R	MR	G	G	G	na	220
CDC Limerick	14	95	91	91	+2.9	M	4.0	85	4.5	R		G	G	G	na	210
CDC Raezer	12	82	80	95	-0.1	E	3.5	80	5.0	R	MR	G	G	G	na	220
	7 13	101 97	99		-0.3 +0.3	M	3.0 4.0	85 85	4.5	R R	MR	G F	G G	G F	na	230
CDC Spruce @ CDC Striker			98						4.5	R S				F G	na	240
	12	82	81	84	1.9	М	3.5	80	4.5	3	MR	VG	G	G	na	240
Maple	7	101	101		+1.0	N/	5.0	80	5.0	P		C	20	VG	20	100
CDC Blazer @ AAC Lorlie	3	101 96	101 94		+1.9 -0.6	M	5.0 4.0	80 85	5.0 4.5	R R	 na	G G	na	VG VG	na	190 240
CDC Mosaic	4	90 81	94 74	 58		M	4.0	85	4.5 4.5	R	na	G	na	VG	na	180
Dun	4	01	74	50	na	IVI	4.0	05	4.5	Л		9	na	VG	na	100
CDC Dakota	11	100	98	95	+1.7	М	3.5	85	4.5	R		G	na	VG	na	205
Forage ⁸																
DL Delicious 🕲 VUA		68	66		+1.4	L	7.5	110	5.0	S		G	na	F	na	200
CDC Horizon	4	88	78	63	+2.2	М	4.0	100	4.5	R		G	na	G	G	170
DL Goldeye 🛽 VUA	2	72	66		+1.8	L	8.0	115	5.0	S		G	na	F	G	145
CDC Jasper 🛙	5	85	85		+2.0	М	4.5	105	4.5	R		G	na	G	G	180
DL Lacross	3	89	93		+0.4	М	7.0	110	5.0	S		G	na	F	F	170

¹ Co-op and regional trials in Saskatchewan.

² For further information on irrigated performance please refer to the publication

^a Mycosphaerella blight score (1-9) 1 = no disease, 9 = completely blighted.

⁵ Seed Coat Breakage.

⁶ Seed Coat Dimpling: VG = 0-5 per cent; G = 6-20 per cent; F = 21-50 per cent.

⁷ Greenness: Good = 0.15 per cent; Fair = 16-40 per cent.
 ⁸ Forage dry matter biomass, as per cent of check, CDC Jasper (111), CDC Horizon (108).

Field Pea (cont'd)

Main Characteristics of Varieties

ADDITIONAL INFORMATION

For detailed production information, consult *www.saskpulse.com/growing-pulses*. The relative maturity of the check variety **CDC Amarillo** is M (Medium), which is on average, 95 days from seeding to swathing ripeness.

Types of Peas Grown in Saskatchewan

Yellow peas are the most widely grown peas in Saskatchewan, followed by green peas and then specialty types such as dun, maple, marrowfat and forage peas. Most varieties have white flowers and are suitable for human consumption or livestock feed markets. Nearly all varieties have a semi-leafless leaf type with tendrils instead of leaflets, which help provide better standability. Marrowfat varieties have large, blocky, green seeds and are used in specialty snack food markets in Asia. They have white flowers and non-pigmented seed coats. Forage peas are grown for biomass, typically in mixture with barley, oat or triticale, which on average produce four to five tonnes per acre of forage dry matter, similar to that of forage barley, but with greater protein concentration. Red peas have red cotyledons. Market development is still underway. Maple peas have purple flowers, pigmented

seed coats with mottled pattern and yellow cotyledons. They are sold as whole seeds mixed with millets and other seeds into domestic bird seed markets internationally. The pigmented seed coats provide natural protection to various root rot diseases and so are typically quick to emerge with good stand establishment. Dun peas have purple flowers, pigmented seed coats (without a mottled pattern) and yellow cotyledons. They are dehulled and sold in human consumption markets similar to yellow pea varieties.

Dry Bean

Main Characteristics of Varieties

Variety	Years	Yie (% CDC B		Days to Flower	Maturity	% Pod	Seed Weight	Growth
	Tested ¹	Irrigation ²	Dryland	,	Rating ³	Clearance⁴	(g/1000)	Habit⁵
Black								
CDC Blackstrap 🛙	14	100	100	53	М	85	195	
CDC Jet	8	94	87	58	L	85	170	П
CDC Superjet	7	98	92	58	L	85	170	II
Pinto								
Island	7	101	98	55	М	79	355	11
Medicine Hat 💩	5	107	99	58	М	72	360	11
CDC WM-2	7	93	87	52	М	79	365	Ш
CDC WM-3 👳	4	91	83	52	М	78	360	П
Navy								
Bolt	6	88	88	58	L	82	190	11
Portage	7	84	81	52	Μ	85	175	11
AAC Shock	4	80	95	51	М	89	186	II
CDC Whitetrack ©	4	90	85	56	М	77	174	П
Small Red								
AC Redbond	3	98	82	51	Μ	65	290	
flor de junio								
CDC Ray	5	113	107	56	L	70	300	
Yellow								
CDC Sunburst 🛙	5	100	91	54	М	78	427	I

¹ Co-op and regional trials grown in narrow rows. Since 2002 CDC Pintium had been the check variety. In 2019 CDC Blackstrap became the new check. Lines that did not have

sufficient direct comparison data to CDC Blackstrap were adjusted based on relative performance to CDC Pintium.

² For further information on irrigated performance please refer to the publication entitled Crop Varieties for Irrigation at www.irrigationsaskatchewan.com/icdc.

³ Maturity ratings based on E = 100 days; L = 110 days for May 20 planting to swathing maturity. See page VR10 for more information.

⁴ Pod clearance: percentage of pods that completely clear the cutterbar at time of swathing (~four cm).

⁵ Growth habit: I = Determinate bush; II = Indeterminate bush; III = Indeterminate vine.

ADDITIONAL INFORMATION

Please refer to the 2024 SaskSeed[®] Guide for pedigreed seed availability. For more details on production, consult the Growing Pulses section of the Saskatchewan Pulse Growers webpage (www.saskpulse.com).

Soybean (Herbicide-Tolerant) Main Characteristics of Varieties

		Company		1.121	Marana	Yield	l ⁴ (%)	Days to
Variety	Canadian Marketing Agent	Maturity Grouping ¹	Type ²	Hilum Colour ³	Years Tested	South Relative	North to NSC Watso	Maturity⁵ on RR2Y
NSC Watson RR2Y	NorthStar Genetics	000.8	RR2Y	IY	8	100	100	0
Amirani R2 🛛	Elite BrettYoung	000.5	RR2	IY	4	87	96	-1
Akras R2	Elite BrettYoung	00.3	RR2	BL	8	110	110	+8
Briggs R2X	SeCan	000.7	RR2X	BL	2		103	+4
CP000621WPX	Winfield United	000.6	RR2X	Y/BL	2	103	101	+3
DKB001-07	Bayer CropScience	00.1	RR2X	BL	2	99	104	+6
DKB002-32	Bayer CropScience	00.2	RR2X	BR	4	102		+6
DKB0005-03	Bayer CropScience	000.5	RR2X	BR	2		110	+2
DKB0008-87	Bayer CropScience	000.8	RR2X	BL	3		111	+4
Hart R2X	SeCan	00.4	R2X	BL	3	105		+8
Mahony R2	SeCan	00.3	RR2	BL	8	109	106	+7
Major R2X	SeCan	00.2	R2X	BR	3		103	+2
Mynarski R2X	SeCan	000.5	R2X	BR	3		98	-1
NSC Arden RR2X	NorthStar Genetics	00.1	RR2X	BL	3	106		+3
NSC Dauphin RR2X	NorthStar Genetics	000.8	RR2X	IY	2		90	0
P001A48X	Corteva (Pioneer)	00.1	RR2X	TN	3		111	+4
P003A97X	Corteva (Pioneer)	00.3	RR2X	GR	3	103		+6
P006A37X	Corteva (Pioneer)	00.6	RR2X	BR	2	112		+8
PV 16s004 R2X	Nutrien (Proven Seeds)	00.4	RR2X	BL	3	97		+9
PV 28s001 R2X	Nutrien (Proven Seeds)	00.1	RR2X	BL	3	104	107	+3
S001-D8X	Syngenta	0.01	RR2X	IY	4	106	113	+1
S003-R5X	Syngenta	0.03	RR2X	IY	3	114		+2
S005-C9X	Syngenta	0.05	RR2X	BL	2	113		+4
S0007-S1X	Syngenta	000.7	RR2X	IY	2		96	-2
S0009-F2X	Syngenta	000.9	RR2X	BR	4		106	0
SI 001XTN	Sevita International	00.1	RR2X	BL	3	101		+6
Sunna R2X	Elite BrettYoung	00.3	RR2X	GR	5	109		+7
TH 33003R2Y ⁶	Thunder Seeds	00.3	RR2	BR	9	104	104	+6
TH 87003 R2X	Thunder Seeds	00.3	RR2X	BL	3	102	100	+7
TH 89004 R2X	Thunder Seeds	00.2	RR2X	BR	2	98		+3
Wolf R2X @	Maizex Seeds	000.7	R2X	BL	2	105	111	+1
Young R2X	SeCan	000.9	R2X	BL	4		107	+4

¹ Maturity Groups are assigned by individual companies to assist growers select varieties suitable for their area; growers should not rely on only one source of information for judging maturity.

² All varieties in this table are Roundup Ready or Roundup Ready Xtend type. RR2/RR2Y indicates Genuity® Roundup Ready 2 Yield® soybean variety; R2X/RR2X indicates Roundup Ready 2 Xtend® soybean variety. RR1 indicates Roundup Ready 1 technology. Other varieties are commercially available. For complete list of commercial varieties see Seed Manitoba 2024 (www.seedmb.ca).

³ Hilum is the point where seed attaches to the pod. BF = Buff; BL = Black; BR = Brown; GR = Grey; Y=Yellow; IY = Imperfect Yellow; TN = Tan.

⁴ Eight year mean yield of the check variety NSC Watson RR2Y was 39 bu./ac.: 35 bu/ac in 2023; 43 bu./ac. in 2022; 36 bu./ac. in 2021; 26 bu./ac. in 2020; 28 bu./ac. in 2019; 35 bu./ac. in 2018; 42 bu./ac. in 2017; 45 bu./ac. in 2016 and 48 bu./ac. in 2015. Typical on-farm yields are 25-38 bu./ac.

⁵ Days to maturity indicates days from seeding to 95 per cent mature pods. Only sites which reached maturity prior to a killing frost were used for calculating days to maturity. Moist growing seasons result in delayed maturity. Data is from Saskatchewan sites from 2016 - 2023 (Note: not all varieties entered into trial each year). Average days to maturity for NSC Watson RR2Y is +/- 110 days.

⁶ TH 33003R2Y is included as a historical check. It is no longer commercially available.

Soybean (Conventional)

Main Characteristics of Varieties

Variety	Canadian Marketing Agent	Company Maturity	Type ²	Hilum Colour ³	Years Tested	Yield⁴ (%)	Days to Maturity⁵
		Grouping ¹		Colour	Teolea	Relative to OAC Prudence	
OAC Prudence	SeCan	00.3	Con	Y	6	100	0
AAC Edward @	SeCan	00.4	Con	Y	4	106	-5
AAC Halli 🛛	Interlake.org Inc.	000.9	Con	Y	4	101	-1
Liska 👳	Prograin	00.6	Con	IY	3	97	+1
Maya 👳	Prograin	00.8	Con	IY	2	89	+2
NSC Watson RR2Y	NorthStar Genetics	00.3	HT check		5	105	-6
Siberia	Prograin	00.2	Con	IY	4	113	-2

¹ Maturity Groups are assigned by individual companies to assist growers select varieties suitable for their area; growers should not rely on only one source of information for judging maturity.

² Varieties tested in this trial are conventional (con) soybean varieties and do not have tolerance to glyphosate. One glyphosate tolerant variety, **NSC Watson RR2Y**, is included as reference only.

³ Hilum is the point where seed attaches to the pod. IY = Imperfect Yellow; Y = Yellow.

⁴ Mean yield of the check variety OAC Prudence in 2023 was 35 bu./ac. Typical dryland on-farm yields are 25-38 bu./ac.

⁵ Average days to maturity for **OAC Prudence** in 2023 was 113 days.

ADDITIONAL INFORMATION

The soybean variety trial is coordinated by Saskatchewan Pulse Growers. Typical onfarm yields are 25 to 38 bu./ac. Soybean is not native to the Canadian Prairies and must be inoculated with soybean inoculant that contains *Bradyrhizobium japonicum* bacteria.

For information on irrigated performance please refer to the publication entitled Crop Varieties for Irrigation at *www.irrigationsaskatchewan.com/icdc.*

Soybean Seeding Tips

Calculate soybean seeding rates based on number of seeds per acre. Soybeans are sold by units of 140,000 seeds.

To obtain the desired plant stand, be aware that increased seed coat damage can occur with soybeans when seeded with drills versus planters. Higher seeding rates with drills can assist with reaching target plant populations. Soybeans require warm soils (10 C) for optimum germination and emergence. Trash management to encourage some blackening of the soil can be advantageous to speed soil warming.

Soybeans are sensitive to late spring frosts once the growing point is above ground. Delay seeding until at least May 10 or later if conditions remain cool. Soybeans are sensitive to cold water at the time of germination. Seed when there is a warming trend in the forecast and a low risk of cold rainwater until after soybeans have germinated.

Soybeans are susceptible to several seed and seedling diseases, so seed treatments should be considered. Soybeans are prone to iron chlorosis, particularly when grown on saturated soils, soils high in calcium carbonates or on soils with salinity problems. Choose your fields and soybean varieties accordingly.

The maximum amount of phosphate plus potassium fertilizer that can be safely placed with the seed is 20 lbs./ac. Amounts higher than 20 lbs./ac. should be banded.

Pre-emergence herbicides should be considered as part of the weed control program. Soybeans are poor competitors with weeds, so keeping soybean fields free of weeds from emergence through early growth may enhance yield.

Inoculants and Nitrogen Fixation with Pulses and Soybeans

Inoculants contain the nitrogen-fixing *Rhizobium* species necessary to ensure nodulation and nitrogen fixation. *Rhizobium* species are specific to each pulse crop. Pea, lentil and faba bean inoculants contain the same *Rhizobium* species, but the individual strain of that species (similar to varieties of crops) may be more effective on one crop or another. Make sure to use the right inoculant for each crop.

Handling Inoculants

Inoculants are products that contain living organisms and should be handled accordingly. Avoid exposure to direct sunlight, heat or freeze-thaw conditions. Consider application method when using in combination with seed treatments, as fungicides can impact *Rhizobia* survival. For best results, apply seed treatments first, allow the seed to dry, then apply the inoculant if using seed-applied products (sequential application). Read inoculant and seed treatment labels for more information on seed compatibility.

Inoculant formulations consist of seed-applied technologies such as liquids, peats and powders, as well as granular formulations. Single inoculant applications are effective for peas, lentils, chickpeas and faba beans. For soybeans, it is recommended to use a double inoculation strategy such as a seed-applied product in combination with a granular formation, on land where soybeans are being grown for the first time. To date, no benefit of double inoculation on other pulse crops has been identified.

Rhizobium Species Required for Effective Nodulation of Pulse Crops							
Peas, Lentils, Faba Beans Rhizobium leguminosarum							
Chickpeas	Rhizobium ciceri						
Dry Beans	Rhizobium phaseoli						
Soybeans	Bradyrhizobium japonicum						

Source: Inoculant Options for Pulse Crops, Saskatchewan Pulse Growers

Faba Bean

Main Characteristics of Varieties

Variety	Years Tested	Low Vicine / Convicine	Yield	Height (cm)	Lodging ³	Maturity (days)	Seed Weight (g/1000)
Coloured Flower (norm	al tannin)⁴		(% Fabelle ¹)				
Fabelle 🛛	11	Yes	100	104	2.4	105	533
Allison 🙂	4	Yes	103	104		106	507
Dosis 🕴	3	Yes	101	106	3.1	103	521
Futura	3	Yes	109	107	2.4	106	530
Victus O	7	Yes	96	101	2.8	105	444
White Flower (low tann	in)⁴		(% Navi²)				
Navi O	6	Yes	100	94	3.2	111	401
DL Nevado 🗯	5	Yes	94	98	1.0	109	425
CDC 1089 😳	5	Yes	104	96	3.9	106	375
CDC 1142 🕲	5	Yes	98	90	3.7	107	341
CDC 1310 O	4	Yes	98	99	4.2	106	341

¹ Long-term average yield of 4609 kg/ha or 69 bu./ac.

² Long term average yield of 3930 kg/ha or 58 bu./ac.

³ Lodging score (1-9) where 1 = completely upright, 9 = completely lodged.

⁴ Faba are classified into Tannin and Zero Tannin (ZT) types. For the purpose of this table comparisons for Tannin types are made to Fabelle and ZT types to Navi.

ADDITIONAL INFORMATION

Faba bean regional trials began in 2006 to accommodate growing interest in this crop as a nitrogen-fixing high protein food and feed grain in moist areas. White-flowered types are zero tannin. All coloured flower types have seed coats that contain tannins and may be suitable for export food markets if seed size and quality match customer demand. Maturity ratings are based on days until swathing maturity but will vary depending on seeding date . Low vicine white flower types have expanding demand in the plantbased protein extraction industry.

Plant breeders in the faba bean industry are moving rapidly to eliminate the antinutritional compounds vicine and convicine (vc) through the introduction of a gene in new varieties that reduces vc by 99 per cent. Vicine-convicine causes rapid onset of anemia in a small percentage of the human population. Low vc status may become mandatory as soon as possible for faba beans that enter food and feed systems.

Faba bean is a partly outcrossing (four to 84 per cent under local conditions) through insect pollination (various bee species). Isolation from other varieties is necessary to maintain varietal purity, especially for flower colour and most importantly, for maintaining low vc status in future. For seed production, isolations of two km or more are recommended at this time to maintain variety purity for low vc status and flower colour. Commercial producers who intend to save their seed should follow similar isolation practices.

Seeding Tips for Faba Bean

Calculate seeding rates based on actual thousand kernel weight of your seed as seed size of faba beans can vary tremendously from lot to lot.

Tannin and zero-tannin faba bean types should be separated by up to 500 m to prevent cross pollination.

Faba beans have a high requirement for phosphorus (P) and can tolerate up to 40 lbs./ac. of seed-placed phosphorus (P_2O_5).

Seed as early as possible as faba beans have good tolerance to spring frosts and are later maturing. Seed into moisture, as the large seeds require adequate moisture to germinate.

Use seed treatment with low tannin types of faba beans.

Seeding large-seeded faba beans can be difficult due to plugging and growers may experience difficulty reaching the targeted seeding rates. A study conducted by the Prairie Agricultural Machinery Institute has identified the following tips and tricks for seeding large-seed faba beans:

- To reach high seeding rates, consider metering from multiple tanks or changing augers/rollers.
- To minimize plugging:
 - Slow down.
 - Increase clearance from metering rollers or augers to the metering housings.
 - Ensure there are no tight radiuses or sags in the distribution hoses.
 - Eliminate flow obstructions, such as screws, in the distribution hoses.
 - Ensure hose clamps are not overtightened, resulting in hose restrictions.
 - Use openers with large-diameter seed openings and minimal change in seed flow direction or seed tube shape.
 - Avoid sharp turns with the drill.

Please refer to the 2024 SaskSeed[®] Guide for pedigreed seed availability. For more details on production, consult the *Growing Pulses* section of the Saskatchewan Pulse Growers webpage (*www.saskpulse.com*).

Varieties of all crop types included in the tables of the Varieties of Grain Crops in the 2024 SaskSeed[®] Guide are reflective of current varieties in the marketplace that have been tested in our trials. A comprehensive database of all registered varieties for each crop kind requiring variety registration can be found at www.inspection.gc.ca.

OILSEED CROPS

Flax

Main Characteristics of Varieties

	Veare	Yield ¹ Years (% CDC Glas)					Seed	Resistance To		
Variety	Tested	Areas Area 3 Area 3 1 & 2 South North & 4		Relative Irrigation ² Maturity ³		Size⁴	Lodging	Powdery Mildew	Fusarium Wilt	
Brown Seed										
CDC Glas 💩	12	100	100	100	100	0	М	VG	MR	MR
CDC Bethune	15	95	94	99	103	-1	М	G	MR	MR
AAC Bravo 🕲	5	98	98	97	98	+1	L	G	MR	MR
CDC Buryu	5	92	99	96	91	0	М	G	MR	MR
CDC Esme ©	5	102	103	99		+3	L	G		MR
CDC Kernen @	6	100	103	102	102	+1	L	G	MR	MR
AAC Marvelous	5	101	103	104	103	+1	М	G	MR	MR
CDC Neela 🛛	5	100	93	97	97	0	М	G	MR	MR
CDC Plava @	5	93	97	96	94	-3	М	G		MR
Prairie Grande	3	86	89	91	98	-3	М	VG	MR	MR
Prairie Sapphire @	6	98	88	95	97	0	М	G	MR	MR
AAC Prairie Sunshine	5	97	96	104	99	+2	М	G		MR
Prairie Thunder @	3	89	94	95	103	-3	М	VG	MR	R
CDC Rowland @	7	101	107	102	103	+3	L	G	MR	MR
CDC Sanctuary	5	98	87	92	100	+1	М	F	MR	MR
CDC Sorrel @	4	91	87	94	99	0	L	G	MR	MR
Topaz 🛛	5	93	102	99	96	-1	М	G	MR	MR
WestLin 60 @	5	89	89	91	93	-2	М	G		MR
WestLin 71 @	5	93	95	94	98	-1	S	VG	MR	MR
WestLin 72 @	5	96	99	100	100	+2	S	VG	MR	MR
Yellow Seed										
AAC Bright @	6	93	95	95	96	+1	М	G	MR	MR
CDC Dorado @	5	87	89	89	90	-2	М	G	MR	MR
VT50 (NuLin 50) 💩	5	94	96	96	98	+1	S	VG		MR
Data from Regional and Co-on	viold trials									

¹ Data from Regional and Co-op yield trials.

² For further information on irrigated performance please refer to the publication entitled Crop Varieties for Irrigation at www.irrigationsaskatchewan.com/icdc.

³ The relative maturity of the check CDC Glas is L (on average 101 days from seeding to swathing ripeness).

⁴ Seed size: S = Small; M = Medium; L = Large.

ADDITIONAL INFORMATION

Flax was last tested in 2023. All cultivar descriptions other than yield are based on data from the Linseed Co-operative Tests. All cultivars are immune to rust. Frozen flax should be analyzed by a feed-testing laboratory to determine if it is free of prussic acid before using it as a livestock feed.

Camelina

Camelina, also known as false flax, is a short-season crucifer oilseed that can be grown on a wide range of soil types. It is well adapted to dryland conditions and does not tolerate excessive soil moisture. Camelina seed is fairly small (1.0 - 1.8 g/1000 seed)and requires shallow seeding. Reduced emergence may be expected when camelina is seeded deeper than 1/2 inch. Camelina plants are resistant to blackleg disease and flea beetles and possess good shatter resistance. Camelina may be straight-combined at full maturity or swathed when pods have turned color from green to yellow. Camelina is grown almost exclusively under contract; both camelina oil and meal are marketed for food, feed and industrial applications. Crop insurance is available for camelina crops grown in Saskatchewan. For more information on camelina, consult the Saskatchewan Agriculture publication, *Camelina*.

SES0787LS ⓐ (Cypress™) is a spring-type camelina cultivar that combines high seed yield, high seed oil content, resistance to downy mildew, improved shatter resistance as well as improved seed size (on average 30 per cent and up to 50 per cent larger than seed of AAC 10CS0048). Its natural height is medium to tall or on average, 85 cm; it flowers after about 46 days and generally reaches maturity, depending on weather conditions, in 85 to 105 days after seeding. In trials conducted from 2015 to 2020 in western Canada, SES0787LS yielded, on average, 42 bu/ac.

SES1154HR ⓐ (NewGold™) is the first

spring-type camelina cultivar with resistance to thifensulfuron-methyl, a Group 2 herbicide. **SES1154HR** is agronomically similar to **SES0787LS** and therefore is high yielding, has high seed oil content and is resistant to downy mildew disease. On average, its seed size is 30 per cent to 50 per cent larger than that of **AAC 10CS0048** camelina.

Under Saskatchewan growing conditions, these two cultivars would yield from 35 to 40 bu./ac. on fallow and 25 to 35 bu./ac. on stubble.

The winter cultivar **Joelle** is characterized as very winter hardy. **Joelle** grows well across a wide variety of environmental conditions. Expected yields are 28 to 32 bu/acre on fallow and 20 to 28 bu/acre on stubble.

Mustard

Main Characteristics of Varieties

Type and Variety	Site	Yield ¹	Plant Height	Hydroxylbenzyl Glucosinolate	Allyl Glucosinolate	Mucilage ² (cS*ml/g	Fixed Oil	Protein	Seed Weight	Maturity		ance to Rust ³
	Years	(%)	(cm)		(%)	(%)	(g/1000)	(days)	2a	2v		
Open-Pollinated Yellow					Relative	to Andante						
Andante	5	100	112	148	na	81.9	28.3	35.6	5.7	84	R	R
AAC Adagio 🛛	4	102	-9	-7	na	+14.8	+1.8	-2.6	-0.7	+10	R	R
AC Pennant	3	99	-16	0	na	-37.7	+1.2	-1.3	-0.1	+8	R	R
AAC Yellow 80	5	109	+1	-4	na	+3.0	+0.8	-0.6	-0.1	0	R	R
Open-Pollinated Brown					Relative to (Centennial E	Brown					
Centennial Brown	6	100	121	na	11.2	na	35.8	30.3	3.0	85	S	S
Amigo	3	93	-12	na	+2.7	na	-3.1	+0.4	-0.3	+13	R	S
AAC Brown 120 @	3	112	+4	na	+0.8	na	+1.5	-0.5	+0.7	+9	R	R
Hybrid Brown					Relative to	Centennial E	Brown				-	
AAC Brown Elite	2	115	+17	na	+1.4	na	+1.6	-0.3	0	+3	S	S
AAC Brown 18 🛛	6	119	+3	na	-0.4	na	+1.6	-1.3	0	0	R	S
Open-Pollinated Oriental					Relativ	e to Cutlas	s				_	
Cutlass	15	100	115	na	11.6	na	41.0	29.1	2.8	91	R	S
Forge	14	97	+10	na	+0.6	na	-2.1	+0.5	-0.2	+1	S	S
AAC Oriental 200 @	3	106	+9	na	+0.1	na	-4.0	+0.9	-0.1	+1	R	S
AC Vulcan	14	98	+1	na	+0.8	na	-0.4	+0.4	+0.1	0	R	S

¹ Yield data not collected by area.

² Mucilage in yellow mustard is a measurement of viscosity of aqueous extracts from seed.

³ Varieties are rated S (Susceptible) or R (Resistant) to White Rust strains.

ADDITIONAL INFORMATION

Three types of mustard are grown in Western Canada: yellow (*Sinapis alba*) and brown and oriental (*Brassica juncea*). Mustard is typically grown under contract, where the contractor specifies the variety to be grown to meet industry specifications for product quality. All mustard varieties have good resistance to blackleg disease and mature, on average, in 91 to 98 days. A unique feature of yellow mustard is high mucilage content. Mucilage is valued by the mustard industry as a stabilizer in prepared food products.

Brown mustard is grown primarily for the Dijon mustard market. **AAC Brown 120** was registered in September 2017 and is not available commercially. **AAC Brown 18** and AAC Brown Elite were registered in August 2018 and November 2023, respectively. AAC Brown 18 and AAC Brown Elite are hybrid varieties. Growers are re¬quired to buy new seed for the hybrid varieties AAC Brown 18 and AAC Brown Elite every year.

Sunflower

Main Characteristics of Hybrids

Hybrid	Herbicide Tolerance	Years Tested	Yield (% 63A21)	Average Maturity (days)	Harvest Moisture (%)
Oilseed (Early Maturir	ng)				
63A21 §		10	100	109	18.6
AC Sierra ¹		9	67	105	15.7
Oilseed (Late Maturin	ıg)				
Cobalt II	Clearfield®	3	76	115	30.4
Talon	ExpressSun [®]	2	92	113	30.1

Varieties not appearing in this table will require more than 125 days to reach maturity.

¹ AC Sierra is open pollinated and not a hybrid.

ADDITIONAL INFORMATION

Sunflower requires 105-125 days to mature, depending on the cultivar and the growing season. Oilseed sunflower has been grown in the Dark Brown and Black Soil Zones in southeastern Saskatchewan. Harvest moisture is a good indication of how quickly these hybrids will be ready to combine in the field. The EM varieties are adapted to production in most areas of Saskatchewan. **AC Sierra** is open pollinated and not a hybrid.

The Saskatchewan Sunflower Committee has been conducting trials in Saskatchewan for the purpose of registration and demonstration since 1983. Sunflowers no longer require three years of yield testing to be sold in Saskatchewan. Saskatchewan Sunflower Committee will publish results from each year. For the complete data set, please contact Sherri Roberts with Saskatchewan Agriculture at *sherri.roberts@gov.sk.ca* or 306-848-2856.

Key Factors for Selecting a Canola Variety

By SaskCanola, Saskatchewan Ministry of Agriculture and Canola Council of Canada

Canola Variety Registration Process in Canada

The Western Canada Canola/Rapeseed Recommending Committee (WCC/RRC) is responsible for determining which new canola varieties are recommended to the CFIA for registration. This recommendation is based on a several parameters and quality standards such as oil, protein, chlorophyll, saturated fatty acid content, disease tolerance, yield and more. The WCC/RRC has influence on current industry standards and oversees the testing procedures that are agreed upon by members to evaluate new varieties for merit. They select the check varieties which are used, ensure they meet the standards and then recommend the varieties for registration to the Canadian Food Inspection Agency Variety Registration Office (CFIA-VRO). As the Committee makes these decisions, it also considers the breeding possibilities for future varieties.

Members of this Committee represent all sectors of the value chain including growers, breeders, pathologists, exporters, processors and crushers, the Canadian Grain Commission, seed growers, CFIA and the CFIA-VRO (non-voting observer).

On behalf of the WCC/RRC, Canola Council of Canada staff coordinate the testing of pre-registration varieties and research trials at many locations across the Prairies. This provides the board with adequate information to make decisions about each potential variety.

Public co-op trials are designed to evaluate the agronomic, quality and disease resistance attributes of canola cultivars. The data collected is combined with previous years' private co-op trial data. Evaluation comparisons are derived from data based on glucosinolates, erucic acid, oil content, saturates, protein and blackleg testing for information purposes. There is a two-step process for a variety to become registered. The first step is the interim recommendation for registration based on one year of private co-op data. A minimum of 12 site years of valid data, collected over one year of private co-op testing is normally required for consideration of candidates for interim registration. The second step is the recommendation for full registration based on one year of private and one year of public co-op trial data. A minimum of 10 additional site years of data, collected over three or more years, is normally required. In the past few years, the WCC/RRC has recommended up to 28 interim and 85 full registrations each year.

The WCC/RRC has sub-committees for various topics including the Specialty and Contract Registration Subcommittee (reviews and recommends rapeseed cultivars such as varieties for industrial use or specialty oil profiles), the Plant Pathology, and Canola Quality.

For more information on the canola variety registration process visit *www.canolacouncil.org*.

Understanding Clubroot Resistance and the Classification System

The Western Canada Canola/Rapeseed Recommending Committee (WCC/RRC) is responsible for determining which new canola varieties are recommended to the CFIA for registration. This recommendation is based on a several parameters and guality standards such as oil, protein, chlorophyll, saturated fatty acid content, disease tolerance, yield and more. The WCC/RRC has influence on current industry standards and oversees the testing procedures that are agreed upon by members to evaluate new varieties for merit. They select the check varieties which are used, ensure they meet the standards and then recommend the varieties for registration to the Canadian Food Inspection Agency Variety Registration Office (CFIA-VRO). As the Committee makes these decisions, it also considers the breeding possibilities for future varieties.

Members of this Committee represent all sectors of the value chain including growers, breeders, pathologists, exporters, processors and crushers, the Canadian Grain Commission, seed growers, CFIA and the CFIA-VRO (non-voting observer).

On behalf of the WCC/RRC, Canola Council of Canada staff coordinate the testing of pre-registration varieties and research trials at many locations across the Prairies. This provides the board with adequate information to make decisions about each potential variety.

Public co-op trials are designed to evaluate the agronomic, quality and disease resistance attributes of canola cultivars. The data collected is combined with previous years' private co-op trial data. Evaluation comparisons are derived from data based on glucosinolates, erucic acid, oil content, saturates, protein and blackleg testing for information purposes. There is a two-step process for a variety to become registered. The first step is the interim recommendation for registration based on one year of private co-op data. A minimum of 12 site years of valid data, collected over one year of private co-op testing is normally required for consideration of candidates for interim registration. The second

step is the recommendation for full registration based on one year of private and one year of public co-op trial data. A minimum of 10 additional site years of data, collected over three or more years, is normally required. In the past few years, the WCC/RRC has recommended up to 28 interim and 85 full registrations each year.

The WCC/RRC has sub-committees for various topics including the Specialty and Contract Registration Subcommittee (reviews and recommends rapeseed cultivars such as varieties for industrial use or specialty oil profiles), the Plant Pathology, and Canola Quality.

For more information on the canola variety registration process visit www.canolacouncil.org.

Key Factors for Selecting a Canola Variety

By SaskCanola, Saskatchewan Ministry of Agriculture and Canola Council of Canada

Testing for Blackleg and Applying the Results On-Farm

Blackleg is not new to canola however the disease is on the rise in recent years and can pose a threat to both yield and trade. Management strategies include extending crop rotations, using a seed treatment, scouting, and using a resistant variety.

Several years ago, a field resistance rating scale was established to help describe the level of resistance based on the average severity ratings compared to Westar, which is an older variety highly susceptible to blackleg. Some varieties are still labeled this way.

R (resistant)- up to 30% of the severity of Westar

MR (moderately resistant)- 30-49% the severity of Westar

MS (moderately susceptible)- 50-69% the severity of Westar

S (susceptible)- 70-100% the severity of Westar

However, sometimes blackleg is still seen within fields where a resistant or moderately resistant variety is grown. Scouting and sending in samples to a lab can provide information required to make an informed decision on choosing a variety that offers the best resistance against the blackleg pathogen races within a field. Blackleg race identification can help to determine if there is a better variety with major gene resistance to the blackleg races within that field. Blackleg race ID results from the lab (Figure 1) will report both the genotype and phenotype of the infected samples. The phenotype will be the important result to look at, which will show the avirulence genes that were detected in the pathogen population.

Genotype:	Phenotype:
#1 AvrLm 1-3-4-5-6-7-9-11	A1-4-5-6-7-11

Figure 1. Results from the lab showing the genotype and phenotype of the blackleg races within the submitted plant samples.

When one of the phenotypes (A1, 4, 5, etc.) matches with a major resistance gene (for example- A4 in Figure 1 matches with Rlm4, Figure 2), the corresponding resistance group (E1) should be on your selected seed variety to have the best chance at providing protection. Only one match is needed for that canola seed variety to be effective against the race within the field; however, the sample taken is representative of the area of the field it was taken in, not the entire field. Not all canola seed is labeled with the resistance group, so contact the seed manufacturer for specific questions.

RESISTANCE	MAJOR
GROUP	RESISTANCE
GROUP	GENE*
A	Rlm1 or LepR3
В	Rim2
С	Rlm3
D	LepR1
E1	Rlm4
E2	Rlm7
F	Rlm9
G	RlmS or LepR2
X	unknown
* Major resistan	ce gene groups

are subject to change.

Figure 2. Resistance groups and major resistance genes.

An in-depth and step by step explanation of how to use the lab results when selecting a variety, and more information about blackleg can be found at *www.blackleg.ca*.

What do we know so far about Verticillium Stripe?

A relatively new disease to Saskatchewan, verticillium stripe (caused by the fungus Verticillium longisporum) was first officially confirmed with typical symptoms and pathogen signs in the province in 2021 but was confirmed to be in western Canada in 2014. This disease prefers hot, dry conditions, which has helped contribute to its spread over the last few years. Symptoms include leaf chlorosis, early ripening, stunting, necrosis and shredding of the stem tissue. Once the plant is fully mature, the stem peels back to reveal tiny microsclerotia, which will be released back into the soil. These microsclerotia may survive up to 10-15 years in the soil and are spread by soil movement but also through wind and combine dispersal of crop debris. This makes it easier to infect neighboring fields at harvest or seeding.

Symptoms may be seen on pods and leaves of infected canola plants; however, they are most noticeable later in the growing season on stems and roots. This disease can be easily confused with other canola diseases such as sclerotinia stem rot and blackleg. When checking for verticillium stripe, the outer stem will peel back to reveal microsclerotia, but there will not be large sclerotia bodies or hollowing of the stem as there is with sclerotinia stem rot. Clipping the base of the stem near the root may help determine if the disease is blackleg or verticillium stripe. Blackleg shows up as blackening in the cross section of the stem, whereas verticillium stripe shows up as a grey starburst pattern. Stem samples can be sent away to disease testing labs for confirmation.

Significant funding has gone towards research for this disease, and there is still much to learn about verticillium stripe. At this point, management practices for verticillium stripe look very similar to clubroot- extending crop rotations, minimizing soil movement, sanitizing equipment, controlling weeds, scouting and testing. Right now, there are no foliar or seed treatment fungicides registered for control of verticillium stripe in canola. Currently there aren't any canola varieties registered with verticillium stripe resistance but there have been differences in susceptibility reported in some germplasm.

For more information on verticillium stripe and identification, visit Canola Encyclopedia.

Key Factors for Selecting a Canola Variety

By SaskCanola, Saskatchewan Ministry of Agriculture and Canola Council of Canada

Pod Shatter vs Pod Drop

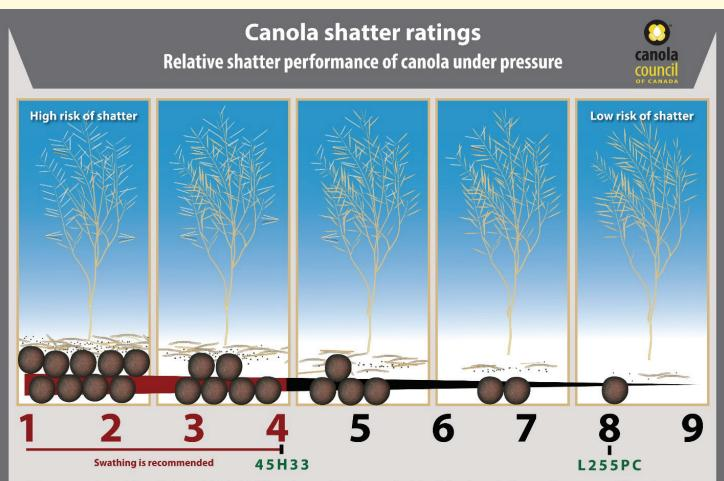
In response to recent difficult harvests, provincial canola grower groups brought forward a motion to WCC/RRC to develop a rating scale for pod shatter in canola. A subcommittee within WCC/RRC was formed with the intent to a) consider in-field issues and grower needs in relation to minimizing harvest losses, and b) identify canola harvest loss details that need to be shared and misunderstandings that need clarification. It was decided that canola shatter ratings be created to help address harvest loss expectations.

Canola harvest losses can be the result of pod drop or pod shatter, which are not the same thing. Pod shatter is highly related to genetic background where one or both sides of the pod will open leaving the replum in the field (which is seen as "white" all over the field). Pod drop is influenced by the environment, and the entire pod will drop off the raceme along with the pedicel. Pod drop occurs more frequently in the lower pods that tend to be heavier and more mature than younger pods higher up the main stem. Varieties with resistance to pod shatter may still have issues with pod drop.

Shatter risk varies between varieties and should be assessed separately when choosing harvest practices. Keep in mind that any variety left out after recommended harvest timing may have issues. A 1-9 rating scale was established where 1 has the highest risk and 9 has the lowest risk (though some shattering may still occur under different environmental conditions). Two designated checks were chosen, 45H33 and L255PC, and each variety is considered relative to these varieties. These ratings do not depict a certain percentage of shatter and are not a promise or performance guarantee.

The ratings are a voluntary initiative, and each seed company will establish their own ratings for each of their varieties following this scale.

For more information visit Canola Encyclopedia.



This represents the level of canola shatter risk (which is different from pod drop) in a canola cultivar. Values do not depict a specific percentage of shatter but allow cultivars to be considered relative to the designated checks (45H33 and L255PC) which anchor the numerical/descriptive claim based on the seed provider data. The ratings are not a promise or performance guarantee given the significant environmental effects impacting the trait as described in stewardship documents. Please consult your retailer for recommendations.

FORAGE CROPS

Annual Forages

Main Characteristics of Varieties

	Site	Days to	Days to Lodging	Forage DM	Nutritional Data ³									
Variety ¹	Years	Heading	Score ²	Yield (kg/ha)	CP (%)	ADF (%)	NDF (%)	TDN (%)	NEG (Mcal/kg)	NEL (Mcal/kg)	Ca (%)	Mg (%)	P (%)	K (%)
Barley														
AAC Lariat 3	4	58	1	7993	9.7	27.1	46.1	69.7	1.04	1.59	0.33	0.15	0.18	1.65
AB Advantage	12	59	2	7941	9.7	30.4	49.3	66.2	0.94	1.51	0.29	0.18	0.19	1.72
AB Cattelac @	16	57	1	7201	10.1	27.8	48.0	69.0	1.02	1.57	0.31	0.19	0.18	1.63
AB Hague 🛛	4	58	1	8009	10.0	27.2	46.6	69.5	1.03	1.59	0.22	0.15	0.18	1.63
AB Maximizer ©	4	58	1	8351	10.4	27.0	45.8	69.8	1.04	1.59	0.21	0.14	0.19	1.61
AB Prime 3	12	56	1	8006	10.1	27.1	46.8	69.6	1.04	1.59	0.24	0.16	0.19	1.57
AB Wrangler @	16	58	1	7556	9.9	25.9	45.9	71.0	1.07	1.62	0.26	0.16	0.18	1.48
Altorado	12	57	1	7971	9.4	26.0	45.5	70.9	1.07	1.62	0.23	0.15	0.18	1.42
Bighorn 🕲	4	57	1	8567	9.8	23.3	41.8	73.7	1.15	1.69	0.27	0.14	0.18	1.40
Cantu 🕄	4	58	1	8680	9.6	25.4	43.7	71.5	1.09	1.64	0.24	0.14	0.17	1.50
CDC Austenson 💩	16	59	1	7433	10.6	28.6	48.6	68.0	0.99	1.55	0.23	0.16	0.19	1.59
CDC Churchill @	4	58	1	8310	9.4	26.5	45.6	70.4	1.06	1.61	0.32	0.17	0.18	1.48
CDC Copeland	16	60	1	7493	9.9	29.3	49.2	67.3	0.97	1.53	0.29	0.17	0.18	1.51
CDC Durango 🗯	4	58	1	8242	10.3	24.0	43.8	73.0	1.13	1.67	0.18	0.14	0.20	1.55
CDC Fraser @	4	54	1	7953	9.4	28.7	49.8	67.9	0.99	1.55	0.24	0.15	0.17	1.65
CDC Renegade ©	12	59	2	7841	9.7	27.7	45.3	69.0	1.02	1.57	0.21	0.16	0.19	1.56
Claymore ©	16	57	1	7839	9.7	28.0	47.6	68.8	1.01	1.57	0.29	0.16	0.19	1.54
Stockford	16	57	1	7245	9.6	28.3	47.5	68.4	1.00	1.56	0.33	0.20	0.19	1.56
Oat														
CDC Arborg @	12	56	1	7767	10.0	32.8	52.8	63.6	0.86	1.44	0.22	0.17	0.19	1.94
CDC Baler	12	59	2	8085	9.5	35.7	58.1	60.5	0.77	1.37	0.23	0.15	0.18	2.06
CDC Haymaker 🛛	12	61	1	8044	9.6	35.2	58.5	61.0	0.79	1.38	0.24	0.17	0.18	2.16
OT6036	4	50	1	5908	9.4	31.4	55.3	65.1	0.91	1.48	0.26	0.22	0.18	1.66
OT6037	4	51	1	6379	9.3	32.6	57.1	63.9	0.87	1.45	0.24	0.22	0.19	1.81

¹ Early spring seeding at recommended rates for cereal crops. Barley harvested at soft dough stage, oats harvested at late milk stage, wheat harvested at early dough stage and triticale harvested at soft dough stage.

² Lodging Score: 1 = upright to 9 = flat

³ CP = crude protein; ADF = acid detergent fiber; NDF = neutral detergent fiber; TDN = total digestible nutrient; NEG = net energy gain; NEL = net energy for lactation; Ca = calcium; Mg = magnesium; P = phosphorus; K = potassium. The values are based on dry matter basis.

ADDITIONAL INFORMATION

For information on more annual forage varieties please refer to the table and interim report on the Wheatlands Conservation Inc. website at *www.wheatlandconservation.ca/research*. This

project is funded through the Saskatchewan Ministry of Agriculture Strategic Field Program and includes some of the more common annual forage types and a few forage mixtures. The three-year project was completed in 2022 and a final report will be available in 2023.

Perennial Forages

Variety trials for select forage perennials varieties were initiated in 2017. The project compared new varieties of economically important grass and legume species against check varieties. The goal was to provide reliable and independent regional performance information for Saskatchewan producers, seed companies and plant breeders. Plots were seeded at Swift Current (Brown Soil Zone), Saskatoon (Dark Brown Soil Zone), Melfort (Black Soil Zone) and Scott (Dark Brown Soil Zone) in the spring of 2017 and data was collected from 2018 to 2020. Forty-eight forage entries of grasses and legumes (including check varieties) were assessed for hay yield and nutritive value. A full report is available within the Completed Projects section of the Saskatchewan Forage Council website.

Breeding Institutions and Seed Distributors of Varieties Listed in this Publication

Crop Kind, Class & Variet	y Breeding Institution	Distributor	Crop Kind, Class & Var	ety Breeding Institution	Distributor
WHEAT			WHEAT (CONT'D)		
Canada Western Red Spring			Canada Western Amber D		
CDC Adamant VB 🛛	U of S - CDC	FP Genetics	CDC Alloy ©	U of S - CDC	FP Genetics
AAC Alida VB 🛛	AAFC (Swift Current)	SeCan Members	AAC Antler O	AAFC (Swift Current)	SeCan Members
Bolles @	U of Minnesota	Seed Depot	Brigade 💩	AAFC (Swift Current)	Proven Seed/Nutrien Ag Solution
AAC Brandon @	AAFC (Swift Current)	SeCan Members	AAC Congress @	AAFC (Swift Current)	CANTERRA SEEDS
SY Brawn VB 🛛	Syngenta Seeds Canada Inc.	Proven Seed/Nutrien Ag Solutions	CDC Covert @ §	U of S - CDC	Proven Seed/Nutrien Ag Solution
AAC Broadacres VB @	AAFC (Swift Current)	Proven Seed/Nutrien Ag Solutions	CDC Credence @ §	U of S - CDC	CANTERRA SEEDS
AAC Cameron VB @	AAFC (Brandon)	CANTERRA SEEDS	CDC Defy @	U of S - CDC	SeCan Members
Carberry @ §	AAFC (Swift Current)	SeCan Members	AAC Donlow @	AAFC (Swift Current)	CANTERRA SEEDS
Cardale @ §	AAFC (Winnipeg)	Seed Depot	CDC Dynamic @ §	U of S - CDC	Proven Seed/Nutrien Ag Solutio
SY Cast @	Syngenta Seeds Canada Inc.	Proven Seed/Nutrien Ag Solutions	CDC Evident O	U of S - CDC	Alliance Seed
AAC Connery @ §	AAFC (Swift Current)	CANTERRA SEEDS	CDC Flare	U of S - CDC	Proven Seed/Nutrien Ag Solutio
SY Crossite @	Syngenta Seeds Canada Inc.	FP Genetics	CDC Fortitude	U of S - CDC	Proven Seed/Nutrien Ag Solution
AAC Darby VB O	AAFC (Brandon)		AAC GoldNet @ §	AAFC (Swift Current)	SeedNet Inc.
Daybreak O VUA	LCRC - Limagrain Canada	CANTERRA SEEDS	AAC Grainland	AAFC (Swift Current)	SeCan Members
AAC Dutton VB ©	AAFC (Brandon)	SeCan Members	CDC Precision	U of S - CDC	Alliance Seed
	AAFC (Swift Current)	Alliance Seed	AAC Schrader ©	AAFC (Swift Current)	FP Genetics
Ellerslie @ §	U of Alberta U of S - CDC	SeCan Members	AAC Spitfire @	AAFC (Swift Current)	SeCan Members
CDC Envy O		Alliance Seed	AAC Stronghold @	AAFC (Swift Current)	SeCan Members
AAC Hassler	AAFC (Brandon)	FP Genetics	Strongfield @	AAFC (Swift Current)	SeCan Members
AAC Hockley O	AAFC (Swift Current)	FP Genetics	AAC Succeed VB @ §	AAFC (Swift Current)	FP Genetics
AAC Hodge VB @	AAFC (Brandon)	FP Genetics	Transcend @	AAFC (Swift Current)	FP Genetics
CDC Hughes VB @	U of S - CDC	Proven Seed/Nutrien Ag Solutions	CDC Vantta O	U of S - CDC	SeCan Members
Jake 🛛 §	U of Alberta	CANTERRA SEEDS	CDC Verona @ §	U of S - CDC	Alliance Seed
CDC Landmark VB @	U of S - CDC	FP Genetics	AAC Weyburn VB O	AAFC (Swift Current)	Alliance Seed
AAC LeRoy VB @	AAFC (Brandon)	Alliance Seed			
AAC Magnet @ §	AAFC (Brandon)	FP Genetics	WINTER WHEAT		
SY Manness @	Syngenta Seeds Canada Inc.	FP Genetics	Canada Western Red Win		
SY Obsidian 🛛	Syngenta Seeds Canada Inc.	Richardson Intl	CDC Buteo	U of S - CDC	SeCan Members
CDC Ortona 🛛 §	U of S - CDC	Proven Seed/Nutrien Ag Solutions	AAC Coldfront @	AAFC (Lethbridge)	SeCan Members
CDC Pilar CLPlus ©	U of S - CDC	Proven Seed/Nutrien Ag Solutions	AAC Elevate @	AAFC (Lethbridge)	SeCan Members
AAC Redberry @	AAFC (Swift Current)	Alliance Seed	Emerson @	AAFC (Lethbridge)	CANTERRA SEEDS
Rednet @ §	U of Alberta	SeedNet Inc.	AAC Gateway @	AAFC (Lethbridge)	Seed Depot
AAC Redstar @	AAFC (Brandon)	SeCan Members	AAC Goldrush @	AAFC (Lethbridge)	FP Genetics
AAC Russell VB 🛛	AAFC (Swift Current)	FP Genetics / Proven Seed	Moats @	U of S - CDC	SeCan Members
Sheba ©	U of Alberta	Penwest Seeds	AAC Network	AAFC (Lethbridge)	SeedNet Inc.
CDC Silas 🛛	U of S - CDC	FP Genetics	Radiant @	AAFC (Lethbridge)	CANTERRA SEEDS
CDC SKRush 😂	U of S - CDC	SeCan Members	AAC Vortex @	AAFC (Lethbridge)	Alliance Seed
CDC Stanley @	U of S - CDC	Proven Seed/Nutrien Ag Solutions	AAC Wildfire	AAFC (Lethbridge)	SeCan Members
AAC Starbuck VB ©	AAFC (Swift Current)	SeCan Members	Canada Western Special I	Purpose	
Stettler @	AAFC (Swift Current)	SeCan Members	AAC Icefield @	AAFC (Lethbridge)	FP Genetics
CDC Succession CLPlus VB C	U of S - CDC	Proven Seed/Nutrien Ag Solutions	Pintail	FCDC (Lacombe)	Mastin Seeds
AAC Tisdale 🛛 §	AAFC (Swift Current)	SeCan Members			
CDC Titanium VB 🛛 §	U of S - CDC	Proven Seed/Nutrien Ag Solutions	TRITICALE		
Tracker @	U of Alberta	CANTERRA SEEDS	Spring Habit		
CDC Utmost VB @ §	U of S - CDC	FP Genetics	Brevis	AAFC (Swift Current)	Wagon Wheel Seed Corp
AAC Viewfield 🛛	AAFC (Swift Current)	FP Genetics	Bunker 💩	FCDC (Lacombe)	FP Genetics
AAC Wheatland VB 🛛	AAFC (Swift Current)	SeCan Members	AAC Delight @	AAFC (Lethbridge)	Fabian Seed Farms
Canada Western Special Pur	pose		Pronghorn	FCDC (Lacombe)	Progressive Seeds
Alderon §	KWS-UK	SeCan Members	Sunray	AAFC (Lethbridge)	SeedNet Inc.
AAC Awesome VB 🛛	AAFC (Lethbridge)	SeCan Members	Taza 💩	FCDC (Lacombe)	Solick Seeds
Pasteur	Wiersum Plant Breeding	SeCan Members	Tyndal 💩	FCDC (Lacombe)	SeCan Members
Sparrow VB	KWS-UK	SeCan Members	AC Ultima	AAFC (Swift Current)	FP Genetics
WPB Whistler O	Wiersum Plant Breeding	SeCan Members	Winter Habit		
WPB Whistler O	Wiersum Plant Breeding	SeCan Members	Luoma 💩	FCDC (Lacombe)	Corns Brothers Farms
Canada Prairie Spring Red			Metzger	FCDC (Lacombe)	Corns Seeds
Accelerate O VUA	LCRC - Limagrain Canada	CANTERRA SEEDS	Pika	FCDC (Lacombe)	Corns Seeds
AAC Foray VB ຍ	AAFC (Winnipeg)	SeCan Members			
UA Forefront ©	U of Alberta	Penwest Seeds	RYE		
AAC Penhold @	AAFC (Swift Current)	SeCan Members	Open-Pollinated		
AAC Perform @	AAFC (Lethbridge)	Alliance Seed	Hazlet	AAFC (Swift Current)	SeCan Members
CDC Reign @ §	U of S - CDC	FP Genetics	Danko	Danko Plant Breeders Ltd	FP Genetics
AAC Rimbey VB O	AAFC (Swift Current)	SeCan Members	Prima	AAFC (Swift Current)	SeCan Members
SY Rorke @ §	Syngenta Seeds Canada Inc.	Proven Seed/Nutrien Ag Solutions	Hybrid Varieties		
SY Rowyn @ §	Syngenta Seeds Canada Inc.	Alliance Seed	KWS Bono	KWS Lochow GMBH	KWS Cereals Canada
AAC Westlock O	AAFC (Lethbridge)	SeCan Members	Brasetto	KWS Lochow GMBH	KWS Cereals Canada
Canada Western Hard White			KWS Daniello	KWS Lochow GMBH	SeedNet Inc.
AAC Tomkins @	AAFC (Swift Current)	FP Genetics	KWS Receptor ©	KWS Lochow GMBH	KWS Cereals Canada
AAC Whitehead VB	AAFC (Swin Current) AAFC (Lethbridge)	FP Genetics	KWS Sandor ©	KWS Lochow GMBH	KWS Cereals Canada
Canada Western Soft White			KWS Serafino ©	KWS Lochow GMBH	SeedNet Inc.
AC Andrew	AAFC (Lethbridge)	SeCan Members	KWS Seraino 🕹	KWS Lochow GMBH	KWS Cereals Canada
AC Andrew AAC Chiffon VB ©					INFO CEICAIS CAIIAUA
	AAFC (Lethbridge)	SeedNet Inc.	Forage	KWS Losbow CMDU	SoodNot Inc.
AAC Paramount VB @	AAFC (Lethbridge)	SeCan Members	KWS Propower ©	KWS Lochow GMBH	SeedNet Inc.
Sadash VB 💩	AAFC (Lethbridge)	SeCan Members			
TBA		Or Oran Marris	CANARY SEED		Dublic role 11 10 00
Alotta O	U of Alberta (CIMMYT)	SeCan Members	CDC Bastia	U of S - CDC	Public release U of S - CDC
AAC Spike 🛛	AAFC (Brandon)	SeCan Members	CDC Calvi o	U of S - CDC	CANTERRA SEEDS
AAC Walker VB O	AAFC (Brandon)	FP Genetics	Cantate	J. Joordans Zaadhandel BV	Hansen Seeds
AAC Westking ©	AAFC (Swift Current)	SeCan Members	CDC Cibo @	U of S - CDC	CANTERRA SEEDS
			Veet	Li of Minnosoto, Li of C. CDC	Dublic release LL of C CDC
			Keet CDC Lumio ©	U of Minnesota; U of S - CDC U of S - CDC	Public release U of S - CDC CANTERRA SEEDS

Breeding Institution

Distributor

Crop Kind, Class & Variety Breeding Institution

Distributor

BARLEY			OAT		
Malting Two-Row	11 (0.000		Hulled	11 (0. 000	50.0 "
CDC Bow @	U of S - CDC	SeCan Members	CDC Anson ©	U of S - CDC	FP Genetics
AB BrewNet 🛛	FCDC (Lacombe)	SeedNet Inc.	AAC Anthony 😂	AAFC (Ottawa)	SeCan Members
CDC Churchill 🛛	U of S - CDC	SeCan Members	CDC Arborg @	U of S - CDC	FP Genetics
AAC Connect @	AAFC (Brandon)	CANTERRA SEEDS	CDC Boyer	U of S - CDC	SeCan Members
CDC Copeland @	U of S - CDC	SeCan Members	CDC Byer ©	U of S - CDC	FP Genetics
CDC Copper @	U of S - CDC	FP Genetics	CS Camden @	Lantmannen SW Seed	CANTERRA SEEDS
CDC Fraser @	U of S - CDC	SeCan Members	CDC Dancer §	U of S - CDC	FP Genetics
CDC Goldstar 🛛	U of S - CDC/Sapporo/PML	CANTERRA SEEDS	Derby	U of S - CDC	Mastin Seeds
AC Metcalfe	AAFC (Brandon)	SeCan Members	AAC Douglas	AAFC (Brandon)	SeCan Members
CDC PlatinumStar @ §	U of S - CDC/Sapporo/PML	CANTERRA SEEDS	CDC Endure	U of S - CDC	Alliance Seed
AAC Prairie @	AAFC (Brandon)	CANTERRA SEEDS	Kalio 🛛	Lantmannen SW Seed	CANTERRA SEEDS
AAC Synergy 💩	AAFC (Brandon)	FP Genetics	Kyron 🛛	Lantmannen SW Seed	CANTERRA SEEDS
Torbellino §	Syngenta Seeds Canada Inc.	FP Genetics	CDC Minstrel @	U of S - CDC	FP Genetics
Malting Six-Row	.,		AC Morgan	AAFC (Lacombe)	SeCan Members
Legacy	Busch Ag Res. Inc.	Proven Seed/FP Genetics	CDC Morrison @	U of S - CDC	CANTERRA SEEDS
	Busch Ay Res. Inc.	FIOVEIT SEEU/FF Genetics			
Hulled - Feed Two-Row			CDC Nasser	U of S - CDC	T & L Seeds
Altorado 👳	Highland Specialty Grains	Proven Seed/Nutrien Ag Solutions	AAC Neville ©	AAFC (Brandon)	SeCan Members
RGT Asteroid O VUA	RAGT	SeCan Members	CDC Norseman @	U of S - CDC	SeCan Members
CDC Austenson @	U of S - CDC	SeCan Members	ORe3542M @	Oat Advantage	SeCan Members
Bighorn O	Highland Specialty Grains		ORe Level48		
•		Proven Seed/Nutrien Ag Solutions		Oat Advantage	Seed Depot
Brahma 💩	Highland Specialty Grains	Proven Seed/Nutrien Ag Solutions	ORe Level50 @	Oat Advantage	Seed Depot
Canmore 🛛	FCDC (Lacombe)	CANTERRA SEEDS	CDC Ruffian @	U of S - CDC	FP Genetics
Cantu 🕲	Highland Specialty Grains	Proven Seed/Nutrien Ag Solutions	Souris 💩	NDSU	Seed Depot
Claymore @	Highland Specialty Grains	Proven Seed/Nutrien Ag Solutions	Summit @	AAFC (Winnipeg)	FP Genetics
CDC Durango ©	U of S - CDC	SeCan Members	Triactor @	Lantmannen SW Seed	CANTERRA SEEDS
Esma 🛛 VUA	Ackermann Saatzucht	SeCan Members	AAC Wesley	AAFC (Brandon)	FP Genetics
Ferguson 🛛	Highland Specialty Grains	Proven Seed/Nutrien Ag Solutions	Forage		
lbex O	Highland Specialty Grains	Proven Seed/Nutrien Ag Solutions	CDC Arborg @	U of S - CDC	FP Genetics
KWS Kellie © VUA	KWS-GMBH	SeCan Members	CDC Baler	U of S - CDC	FP Genetics
AAC Lariat O	AAFC (Brandon)	CANTERRA SEEDS	CDC Haymaker	U of S - CDC	SeCan Members
			· ·		
Oreana 🛛	Highland Specialty Grains	Proven Seed/Nutrien Ag Solutions	OT6036	Oat Advantage	Alliance Seed
RGT Planet 🙂 VUA	RAGT	SeCan Members	OT6037		
AB Prime 🕲	FCDC (Lacombe)	SeedNet Inc.			
Sirish @	Syngenta Seeds Canada Inc.	FP Genetics	FLAX		
AAC Stockton ©	AAFC (Brandon)	SeCan Members	Brown Seed		
					CoCon Monthere
AB Wrangler ©	FCDC (Lacombe)	CANTERRA SEEDS	CDC Bethune	U of S - CDC	SeCan Members
Hulled - Feed Six-Row			AAC Bravo 💩	AAFC (Morden)	FP Genetics
AC Rosser §	AAFC (Brandon)	SeCan Members	CDC Buryu	U of S - CDC	SeCan Members
Hulless - Food, Malting, Fee			CDC Esme ©	U of S - CDC	SeCan Members
CDC Ascent @	U of S - CDC	SeCan Members	CDC Glas @	U of S - CDC	SeCan Members
CDC Carter	U of S - CDC	SeCan Members	CDC Kernen @	U of S - CDC	SeCan Members
CDC Clear 💩	U of S - CDC	SeCan Members	AAC Marvelous	AAFC (Morden)	FP Genetics
CDC Fibar 💩	U of S - CDC	Tomtene Seeds	CDC Neela @	U of S - CDC	CANTERRA SEEDS
CDC Hilose @	U of S - CDC	Tomtene Seeds	CDC Plava ©	U of S - CDC	SeCan Members
CDC Marlina @	U of S - CDC	Tomtene Seeds	Prairie Grande	AAFC (Morden)	SeCan Members
				. ,	
CDC McGwire @	U of S - CDC	SeCan Members	Prairie Sapphire @	AAFC (Morden)	Alliance Seed
CDC Rattan 🕸	U of S - CDC	Tomtene Seeds	AAC Prairie Sunshine	AAFC (Morden)	SeCan Members
Roseland	AAFC (Brandon)	Wayfinder Farms	Prairie Thunder 💩	AAFC (Morden)	CANTERRA SEEDS
CDC Valdres ©	U of S - CDC	Tomtene Seeds	CDC Rowland @	U of S - CDC	SeCan Members
			CDC Sanctuary	U of S - CDC	SeCan Members
Forage	5000 (La				
AB Advantage 🛛	FCDC (Lacombe)	SeCan Members	CDC Sorrel @	U of S - CDC	SeCan Members
AB Cattlelac 🛛	FCDC (Lacombe)	Alliance Seed	Topaz 🛛	Nutrien Ag Solutions	Alliance Seed
CDC Cowboy 💩	U of S - CDC	SeCan Members	WestLin 60 ©	Nutrien Ag Solutions	Proven Seed/Nutrien Ag Solu
AB Hague @	FCDC (Lacombe)		WestLin 71 @	Nutrien Ag Solutions	Proven Seed/Nutrien Ag Solu
		FP Genetics			•
CDC Maverick 🕸	U of S - CDC	SeCan Members	WestLin 72 @	Nutrien Ag Solutions	Proven Seed/Nutrien Ag Solu
AB Maximizer ©	FCDC (Lacombe)	CANTERRA SEEDS	Yellow Seed		
		FP Genetics	AAC Bright @	AAFC (Morden)	SeCan Members
AC Ranger	AAFC (Brandon)		CDC Dorado @	U of S - CDC	SeedNet Inc.
CDC Renegade 🛛	U of S - CDC	SeCan Members		Nutrien Ag Solutions	
Stockford	Westbred LLC	Proven Seed/Nutrien Ag Solutions	VT50 (NuLin 50) 💩	Nutlett Ay Solutions	Proven Seed/Nutrien Ag Solu
	FCDC (Lacombe)	SeCan Members			
AB Tofield ©			MUSTARD		
			Brown		
CAMELINA			Amigo	AAFC (Saskatoon)	Mustard 21 Canada Inc.
SES0787LS @ (Cypress)	Smart Earth Camelina Corp.	Smart Earth Camelina Corp.	AAC Brown 18 @	AAFC (Saskatoon)	Mustard 21 Canada Inc.
SES1154HR @ (NewGold)	Smart Earth Camelina Corp.	Smart Earth Camelina Corp.	AAC Brown 120 @	AAFC (Saskatoon)	Mustard 21 Canada Inc.
			AAC Brown Elite	AAFC (Saskatoon)	Mustard 21 Canada Inc.
SUNFLOWER			Centennial Brown	AAFC (Saskatoon)	Mustard 21 Canada Inc.
Cobalt II	Nuseed Americas	Nuseed Americas	Oriental	, , , , , ,	
				AAFC (Saskatoon)	Mustard 21 Canada Inc.
AC Sierra	AAFC (Saskatoon)	AAFC (Indian Head)	Cutlass	. ,	Mustard 21 Canada Inc.
Talon	Nuseed Americas	Nuseed Americas	Forge	Colman's of Norwich	Proven Seed/Nutrien Ag Solu
63A21 §	Pioneer Hi-Bred	Pioneer Hi-Bred	AAC Oriental 200 @	AAFC (Saskatoon)	Mustard 21 Canada Inc.
5			AC Vulcan	AAFC (Saskatoon)	Mustard 21 Canada Inc.
QUINOA			Yellow		
NQ Red 🛛	NorQuin	NorQuin	AAC Adagio 🛛	AAFC (Saskatoon)	Mustard 21 Canada Inc.
NQ94PT 💩	NorQuin	NorQuin	Andante	AAFC (Saskatoon)	Mustard 21 Canada Inc.
NQ20W 😂	NorQuin	NorQuin	AC Pennant	AAFC (Saskatoon)	Mustard 21 Canada Inc.
NQ20BL O	NorQuin	NorQuin	AAC Yellow 80	AAFC (Saskatoon)	Mustard 21 Canada Inc.
NGZUDL W	NorQuin	NorQuin		AAI O (Gaskaluuli)	wustaru zir Gallaud IIIC.
SAFFLOWER					

LENTL Small Red CDC Dazil U of S - CDC Sask. Pulse Growers CDC Impulse © U of S - CDC Sask. Pulse Growers CDC Mimble © U of S - CDC Sask. Pulse Growers CDC Nimble © U of S - CDC Sask. Pulse Growers CDC Redmoon © U of S - CDC Sask. Pulse Growers CDC Simmle O U of S - CDC Sask. Pulse Growers CDC Impala U of S - CDC Sask. Pulse Growers CDC Impala U of S - CDC Sask. Pulse Growers CDC March O U of S - CDC Sask. Pulse Growers CDC March O U of S - CDC Sask. Pulse Growers CDC Mimitoible U of S - CDC Sask. Pulse Growers CDC Mimitoible U of S - CDC Sask. Pulse Growers CDC Jimini O U of S - CDC Sask. Pulse Growers CDC Jimini O U of S - CDC Sask. Pulse Growers CDC Imigreen U of S - CDC Sask. Pulse Growers CDC Imigreen U of S - CDC Sask. Pulse Growers CDC Imigreen U of S - CDC Sask. Pulse Growers CDC Greenstar U of S - CDC Sask. P	Crop Kind, Class & Variety	Breeding Institution	Distributor
CDC Dazil U of S - CDC Sask, Pulse Growers CDC Impulse □ U of S - CDC Sask, Pulse Growers CDC Maxim U of S - CDC Sask, Pulse Growers CDC Namble □ U of S - CDC Sask, Pulse Growers CDC Redmoon □ U of S - CDC Sask, Pulse Growers CDC Redmoon □ U of S - CDC Sask, Pulse Growers CDC Impaila U of S - CDC Sask, Pulse Growers Extra Small Red	LENTIL		
CDC Impulse □ U of S - CDC Sask. Pulse Growers CDC Mimble □ U of S - CDC Sask. Pulse Growers CDC Proclaim □ U of S - CDC Sask. Pulse Growers CDC Simmle 0 U of S - CDC Sask. Pulse Growers CDC Simmle 0 U of S - CDC Sask. Pulse Growers CDC Impala U of S - CDC Sask. Pulse Growers Extra Small Red	Small Red		
CDC Maxim U of S - CDC Sask. Pulse Growers CDC Nimble ± U of S - CDC Sask. Pulse Growers CDC Redmoon ± U of S - CDC Sask. Pulse Growers CDC Simmie 0 U of S - CDC Sask. Pulse Growers Extra Small Red	CDC Dazil	U of S - CDC	Sask. Pulse Growers
CDC Nimble u U of S - CDC Sask. Pulse Growers CDC Proclaim u U of S - CDC Sask. Pulse Growers CDC Simmle O U of S - CDC Sask. Pulse Growers Extra Small Red	CDC Impulse @	U of S - CDC	Sask. Pulse Growers
CDC Proclaim ∅ U of S - CDC Sask. Pulse Growers CDC Redmoon ∅ U of S - CDC Sask. Pulse Growers Extra Small Red CDC Impala U of S - CDC Sask. Pulse Growers Large Red CDC KR-2 ∅ U of S - CDC Sask. Pulse Growers CDC Monarch Ø U of S - CDC Sask. Pulse Growers CDC Iminicible U of S - CDC Sask. Pulse Growers CDC Liminicible U of S - CDC Sask. Pulse Growers CDC Kernit ∅ U of S - CDC Sask. Pulse Growers CDC Kernit ∅ U of S - CDC Sask. Pulse Growers CDC Kernit ∅ U of S - CDC Sask. Pulse Growers CDC Imirgreen U of S - CDC Sask. Pulse Growers CDC Imgreen U of S - CDC Sask. Pulse Growers CDC Imgreen U of S - CDC Sask. Pulse Growers CDC Imgreen U of S - CDC Sask. Pulse Growers CDC Greenstar U of S - CDC Sask. Pulse Growers CDC Greenstar U of S - CDC Sask. Pulse Growers CDC Imgreen U of S - CDC Sask. Pulse Growers	CDC Maxim	U of S - CDC	Sask. Pulse Growers
CDC Redmoon ⊕ U of S - CDC Sask. Pulse Growers Extra Small Red	CDC Nimble ©	U of S - CDC	Sask. Pulse Growers
CDC Simmie ● U of S - CDC Sask. Pulse Growers Extra Small Red	CDC Proclaim ©		Sask. Pulse Growers
Extra Small Red U of S - CDC Sask. Pulse Growers Large Red U CDC KR-2 ⊕ U of S - CDC Sask. Pulse Growers CDC Monarch O U of S - CDC Sask. Pulse Growers CDC Momers CDC Monarch O U of S - CDC Sask. Pulse Growers CDC Momers CDC Sublime O U of S - CDC Sask. Pulse Growers CDC Momers CDC Imvincible U of S - CDC Sask. Pulse Growers CDC Momers CDC Kermit ⊕ U of S - CDC Sask. Pulse Growers CDC Viceroy U of S - CDC Sask. Pulse Growers CDC Imigreen U of S - CDC Sask. Pulse Growers CDC Imigreen CDC Greenland CDC Sask. Pulse Growers CDC Greenstar U of S - CDC Sask. Pulse Growers CDC Growers <td>CDC Redmoon @</td> <td>U of S - CDC</td> <td>Sask. Pulse Growers</td>	CDC Redmoon @	U of S - CDC	Sask. Pulse Growers
CDC Impala U of S - CDC Sask. Pulse Growers Large Red CDC KR-2 ∅ U of S - CDC Sask. Pulse Growers CDC KR-2 ∅ U of S - CDC Sask. Pulse Growers CDC Sublime O U of S - CDC Sask. Pulse Growers CDC Invincible U of S - CDC Sask. Pulse Growers CDC Invincible U of S - CDC Sask. Pulse Growers CDC Viceroy U of S - CDC Sask. Pulse Growers CDC Imigreen U of S - CDC Sask. Pulse Growers CDC Imigreen U of S - CDC Sask. Pulse Growers CDC Imigreen U of S - CDC Sask. Pulse Growers CDC Greenstar U of S - CDC Sask. Pulse Growers CDC Greenstar U of S - CDC Sask. Pulse Growers CDC Greenstar U of S - CDC Sask. Pulse Growers CDC Impres U of S - CDC Sask. Pulse Growers CDC Impower U of S - CDC Sask. Pulse Growers CDC Ima @ U of S - CDC Sask. Pulse Growers CDC Ima @ U of S - CDC Sask. Pulse Growers CDC Ima @ U of S - CDC Sask. Pulse Growers CDC Paridot	CDC Simmie ©	U of S - CDC	Sask. Pulse Growers
Large Red CDC KR-2 a U of S - CDC Sask, Pulse Growers CDC Monarch ● U of S - CDC Sask, Pulse Growers Small Green U of S - CDC Sask, Pulse Growers CDC Invincible U of S - CDC Sask, Pulse Growers CDC Limini ● U of S - CDC Sask, Pulse Growers CDC Invincible U of S - CDC Sask, Pulse Growers CDC Kermit ⊕ U of S - CDC Sask, Pulse Growers Medium Green D of S - CDC CDC Imigreen U of S - CDC Sask, Pulse Growers CDC Greenland U of S - CDC Sask, Pulse Growers CDC Greenstar U of S - CDC Sask, Pulse Growers CDC Greenstar U of S - CDC Sask, Pulse Growers CDC Greenstar U of S - CDC Sask, Pulse Growers CDC Imate U of S - CDC Sask, Pulse Growers CDC Imate U of S - CDC Sask, Pulse Growers CDC Marbie U of S - CDC Sask, Pulse Growers CDC Marbie U of S - CDC Sask, Pulse Growers CDC Peridot U of S - CDC Sask, Pulse Growers <t< td=""><td></td><td></td><td></td></t<>			
CDC KR-2 ∅ U of S - CDC Sask, Pulse Growers CDC Sublime O U of S - CDC Sask, Pulse Growers Small Green CDC Imvincible U of S - CDC Sask, Pulse Growers CDC Jimini O U of S - CDC Sask, Pulse Growers CDC Imvincible U of S - CDC Sask, Pulse Growers CDC Kermit ∅ U of S - CDC Sask, Pulse Growers CDC Viceroy U of S - CDC Sask, Pulse Growers Medium Green Medium Green Medium Green CDC Greenland U of S - CDC Sask, Pulse Growers CDC Greenstar U of S - CDC Sask, Pulse Growers CDC Greenstar U of S - CDC Sask, Pulse Growers CDC Greenstar U of S - CDC Sask, Pulse Growers CDC Impower U of S - CDC Sask, Pulse Growers CDC Impower U of S - CDC Sask, Pulse Growers CDC Marble U of S - CDC Sask, Pulse Growers CDC Pligrim O U of S - CDC Sask, Pulse Growers CDC Pligrim O U of S - CDC Sask, Pulse Growers CDC Pligrim O U of S - CDC Sask, Pulse Growers CDC SB-3		U of S - CDC	Sask. Pulse Growers
CDC Monarch ● U of S - CDC Sask. Pulse Growers Small Green			
CDC Sublime ● U of S - CDC Sask. Pulse Growers Small Green U of S - CDC Sask. Pulse Growers CDC Invincible U of S - CDC Sask. Pulse Growers CDC Kermit ● U of S - CDC Sask. Pulse Growers CDC Viceroy U of S - CDC Sask. Pulse Growers Medium Green			
Small Green CDC Innvincible U of S - CDC Sask. Pulse Growers CDC Jimini 0 U of S - CDC Sask. Pulse Growers CDC Kermit ± U of S - CDC Sask. Pulse Growers Medium Green			
CDC Innvincible U of S - CDC Sask. Pulse Growers CDC Kermit ⊕ U of S - CDC Sask. Pulse Growers CDC Viceroy U of S - CDC Sask. Pulse Growers Medium Green Dof S - CDC Sask. Pulse Growers CDC Imigreen U of S - CDC Sask. Pulse Growers Large Green Dof S - CDC Sask. Pulse Growers CDC Greenland U of S - CDC Sask. Pulse Growers CDC Greenstar U of S - CDC Sask. Pulse Growers CDC Greenstar U of S - CDC Sask. Pulse Growers CDC Impower U of S - CDC Sask. Pulse Growers CDC Impower U of S - CDC Sask. Pulse Growers CDC Lima ⊕ U of S - CDC Sask. Pulse Growers CDC Paridot U of S - CDC Sask. Pulse Growers CDC Preirdot U of S - CDC Sask. Pulse Growers CDC QG-3 ⊕ U of S - CDC Sask. Pulse Growers CDC QG-3 ⊕ U of S - CDC Sask. Pulse Growers CDC QG-3 ⊕ U of S - CDC Sask. Pulse Growers CDC SB-3 ⊕ U of S - CDC Sask. Pulse Growers CDC SB-4 ⊕ <td></td> <td>U of S - CDC</td> <td>Sask. Pulse Growers</td>		U of S - CDC	Sask. Pulse Growers
CDC Jimini ● U of S - CDC Sask. Pulse Growers CDC Viceroy U of S - CDC Sask. Pulse Growers Medium Green			
CDC Kermit û U of S - CDC Sask. Pulse Growers Medium Green			
CDC Viceroy U of S - CDC Sask. Pulse Growers Medium Green U of S - CDC Sask. Pulse Growers CDC Imigreen U of S - CDC Sask. Pulse Growers Large Green U of S - CDC Sask. Pulse Growers CDC Greenland U of S - CDC Sask. Pulse Growers CDC Greenstar U of S - CDC Sask. Pulse Growers CDC Impower U of S - CDC Sask. Pulse Growers CDC Impower U of S - CDC Sask. Pulse Growers CDC Marble U of S - CDC Sask. Pulse Growers CDC Marble U of S - CDC Sask. Pulse Growers CDC Peridot U of S - CDC Sask. Pulse Growers CDC QG-3 @ U of S - CDC Sask. Pulse Growers CDC QG-3 @ U of S - CDC Sask. Pulse Growers CDC SB-3 @ U of S - CDC Sask. Pulse Growers CDC SB-3 @ U of S - CDC Sask. Pulse Growers CDC SB-3 @ U of S - CDC Sask. Pulse Growers CDC SB-3 @ U of S - CDC Sask. Pulse Growers CDC SB-3 @ U of S - CDC Sask. Pulse Growers CDC SB-3 @ U of S - CDC S			
Medium Green U of S - CDC Sask. Pulse Growers CDC Impress U of S - CDC Sask. Pulse Growers Large Green			
CDC Imigreen U of S - CDC Sask. Pulse Growers CDC Impress U of S - CDC Sask. Pulse Growers Large Green CDC Greenland U of S - CDC Sask. Pulse Growers CDC Greenstar U of S - CDC Sask. Pulse Growers CDC Greenstar U of S - CDC Sask. Pulse Growers CDC Impower U of S - CDC Sask. Pulse Growers CDC Ima @ U of S - CDC Sask. Pulse Growers CDC Ima @ U of S - CDC Sask. Pulse Growers CDC Marble U of S - CDC Sask. Pulse Growers CDC Pridot U of S - CDC Sask. Pulse Growers CDC Pridot U of S - CDC Sask. Pulse Growers CDC QG-3 @ U of S - CDC Sask. Pulse Growers CDC QG-3 @ U of S - CDC Sask. Pulse Growers CDC QG-3 @ U of S - CDC Sask. Pulse Growers CDC SB-3 @ U of S - CDC Sask. Pulse Growers CDC SB-3 @ U of S - CDC Sask. Pulse Growers CDC SB-4 @ U of S - CDC Sask. Pulse Growers CDC Superjet U of S - CDC Sask. Pulse Growers CDC Superjet U		U of S - CDC	Sask. Pulse Growers
CDC Impress U of S - CDC Sask. Pulse Growers Large Green U of S - CDC Sask. Pulse Growers CDC Greenstar U of S - CDC Sask. Pulse Growers CDC Impower U of S - CDC Sask. Pulse Growers CDC Lima ⊕ U of S - CDC Sask. Pulse Growers CDC Lima ⊕ U of S - CDC Sask. Pulse Growers CDC Marble U of S - CDC Sask. Pulse Growers CDC Marble U of S - CDC Sask. Pulse Growers CDC Marble U of S - CDC Sask. Pulse Growers CDC QG-4 U of S - CDC Sask. Pulse Growers CDC QG-4 ⊕ U of S - CDC Sask. Pulse Growers CDC SB-3 ⊕ U of S - CDC Sask. Pulse Growers CDC SB-3 ⊕ U of S - CDC Sask. Pulse Growers CDC SB-4 ⊕ U of S - CDC Sask. Pulse Growers CDC SB-4 ⊕ U of S - CDC Sask. Pulse Growers CDC SB-4 ⊕ U of S - CDC Sask. Pulse Growers CDC Slackstrap ⊕ U of S - CDC Sask. Pulse Growers CDC Slackstrap ⊕ U of S - CDC Sask. Pulse Growers CDC Uset U of S - CDC Sa		LLof & CDC	Saak Bulaa Crawara
Large Green CDC Greenstar U of S - CDC Sask. Pulse Growers CDC Grimm ● U of S - CDC Sask. Pulse Growers CDC Impower U of S - CDC Sask. Pulse Growers CDC Lima ⊎ U of S - CDC Sask. Pulse Growers CDC Marble U of S - CDC Sask. Pulse Growers CDC Marble U of S - CDC Sask. Pulse Growers CDC Marble U of S - CDC Sask. Pulse Growers CDC Peridot U of S - CDC Sask. Pulse Growers CDC QG-3 @ U of S - CDC Sask. Pulse Growers CDC QG-3 @ U of S - CDC Sask. Pulse Growers CDC QG-3 @ U of S - CDC Sask. Pulse Growers CDC SB-3 @ U of S - CDC Sask. Pulse Growers CDC SB-4 @ U of S - CDC Sask. Pulse Growers CDC SB-4 @ U of S - CDC Sask. Pulse Growers CDC SB-4 @ U of S - CDC Sask. Pulse Growers CDC Superjet U of S - CDC Sask. Pulse Growers CDC Superjet U of S - CDC Sask. Pulse Growers CDC Superjet U of S - CDC Sask. Pulse Growers CDC WM-2 <td></td> <td></td> <td></td>			
CDC Greenland U of S - CDC Sask. Pulse Growers CDC Greenstar U of S - CDC Sask. Pulse Growers CDC Grimm ● U of S - CDC Sask. Pulse Growers CDC Impower U of S - CDC Sask. Pulse Growers CDC Lima □ U of S - CDC Sask. Pulse Growers CDC Marble U of S - CDC Sask. Pulse Growers CDC Marble U of S - CDC Sask. Pulse Growers CDC Peridot U of S - CDC Sask. Pulse Growers CDC Pridot U of S - CDC Sask. Pulse Growers CDC QC G-3 @ U of S - CDC Sask. Pulse Growers CDC QG-3 @ U of S - CDC Sask. Pulse Growers CDC SB-3 @ U of S - CDC Sask. Pulse Growers CDC SB-4 @ U of S - CDC Sask. Pulse Growers CDC SB-4 @ U of S - CDC Sask. Pulse Growers CDC SB-4 @ U of S - CDC Sask. Pulse Growers CDC SB-4 @ U of S - CDC Sask. Pulse Growers CDC SB-4 @ U of S - CDC Sask. Pulse Growers CDC Superjet U of S - CDC Sask. Pulse Growers CDC Superjet U of S - CDC S		0 0 5 - 000	Sask. Pulse Glowers
CDC Greenstar U of S - CDC Sask. Pulse Growers CDC Grimm ● U of S - CDC Sask. Pulse Growers CDC Lima ● U of S - CDC Sask. Pulse Growers CDC Lima ● U of S - CDC Sask. Pulse Growers CDC Marble U of S - CDC Sask. Pulse Growers CDC Marble U of S - CDC Sask. Pulse Growers CDC Peridot U of S - CDC Sask. Pulse Growers CDC Pligrim ● U of S - CDC Sask. Pulse Growers CDC QG-3 ● U of S - CDC Sask. Pulse Growers CDC QG-4 ● U of S - CDC Sask. Pulse Growers Spanish Brown CDC Sask. Pulse Growers CDC SB-3 ● U of S - CDC Sask. Pulse Growers CDC SB-4 ● U of S - CDC Sask. Pulse Growers CDC Blackstrap ● U of S - CDC Sask. Pulse Growers CDC Jet U of S - CDC Sask. Pulse Growers CDC Superjet U of S - CDC Sask. Pulse Growers CDC Superjet U of S - CDC Sask. Pulse Growers CDC WM-3 ● U of S - CDC Sask. Pulse Growers CDC WM-3 ● U of S - CDC Sask.		LL of S. CDC	Sock Bulas Crowers
CDC Grimm ● U of S - CDC Sask. Pulse Growers CDC Impower U of S - CDC Sask. Pulse Growers CDC Lima ∅ U of S - CDC Sask. Pulse Growers French Green			
CDC Impower U of S - CDC Sask. Pulse Growers CDC Marble U of S - CDC Sask. Pulse Growers CDC Marble U of S - CDC Sask. Pulse Growers CDC Marble U of S - CDC Sask. Pulse Growers CDC Peridot U of S - CDC Sask. Pulse Growers CDC QG-3 @ U of S - CDC Sask. Pulse Growers CDC QG-3 @ U of S - CDC Sask. Pulse Growers CDC QG-3 @ U of S - CDC Sask. Pulse Growers Spanish Brown			
CDC Lima ⊕ U of S - CDC Sask. Pulse Growers French Green			
French Green CDC Marble U of S - CDC Sask. Pulse Growers CDC Peridot U of S - CDC Sask. Pulse Growers CDC Pilgrim ● U of S - CDC Sask. Pulse Growers Green Cotyledon CDC QG-3 ⊕ U of S - CDC Sask. Pulse Growers CDC QG-4 ⊕ U of S - CDC Sask. Pulse Growers Spanish Brown CDC SB-3 ⊕ U of S - CDC Sask. Pulse Growers CDC SB-3 ⊕ U of S - CDC Sask. Pulse Growers CDC SB-4 ⊕ U of S - CDC Sask. Pulse Growers CDC SB-4 ⊕ U of S - CDC Sask. Pulse Growers CDC SB-4 ⊕ U of S - CDC Sask. Pulse Growers CDC SB-4 ⊕ U of S - CDC Sask. Pulse Growers CDC Jet U of S - CDC Sask. Pulse Growers CDC Jet U of S - CDC Sask. Pulse Growers CDC Superjet U of S - CDC Sask. Pulse Growers Dito I I I Island AAFC(Lethbridge) Viterra Inc. Medicine Hat ⊕ Seminis Vegetable Seeds CANTERRA SEEDS CDC WM-3 ⊕ U of S - CDC Sask. Pulse Growers <td></td> <td></td> <td></td>			
CDC Marble U of S - CDC Sask. Pulse Growers CDC Peridot U of S - CDC Sask. Pulse Growers CDC Pilgrim ● U of S - CDC Sask. Pulse Growers Green Cotyledon CDC QG-3 ⊕ U of S - CDC Sask. Pulse Growers CDC QG-3 ⊕ U of S - CDC Sask. Pulse Growers Spanish Brown CDC SB-3 ⊕ U of S - CDC Sask. Pulse Growers Spanish Brown CDC SB-3 ⊕ U of S - CDC CDC SB-3 ⊕ U of S - CDC Sask. Pulse Growers CDC SB-4 ⊕ U of S - CDC DRY BEAN U of S - CDC Sask. Pulse Growers CDC Glackstrap ⊕ U of S - CDC DSY BEAN U of S - CDC Sask. Pulse Growers CDC Jet U of S - CDC DCD Slackstrap ⊕ U of S - CDC Sask. Pulse Growers CDC Jet U of S - CDC Sask. Pulse Growers CDC Superjet U of S - CDC Sask. Pulse Growers CDC WM-2 U of S - CDC Sask. Pulse Growers Island AAFC(Lethbridge) Viterra Inc. Medicine Hat ⊕ Seminis Vegetable Seeds CANTERRA SEEDS CDC WM-3 ⊕ U of S - CDC		0 0 0 - 000	Cask. I disc Crowers
CDC Peridot U of S - CDC Sask. Pulse Growers CDC QG-3 @ U of S - CDC Sask. Pulse Growers CDC QG-3 @ U of S - CDC Sask. Pulse Growers Spanish Brown U Of S - CDC Sask. Pulse Growers CDC SB-3 @ U of S - CDC Sask. Pulse Growers Spanish Brown U Of S - CDC Sask. Pulse Growers CDC SB-4 @ U of S - CDC Sask. Pulse Growers CDC SB-4 @ U of S - CDC Sask. Pulse Growers CDC Blackstrap @ U of S - CDC Sask. Pulse Growers CDC Superjet U of S - CDC Sask. Pulse Growers CDC Superjet U of S - CDC Sask. Pulse Growers Pinto Island AAFC(Lethbridge) Viterra Inc. Medicine Hat & Seminis Vegetable Seeds CANTERRA SEEDS CDC WM-2 U of S - CDC Sask. Pulse Growers DCW WM-2 U of S - CDC Sask. Pulse Growers DCW WM-2 U of S - CDC Sask. Pulse Growers CDC WM-3 @ U of S - CDC Sask. Pulse Growers DCW WM-3 @ U of S - CDC Sask. Pulse Growers Dat </td <td></td> <td>LL of S - CDC</td> <td>Sask Pulse Growers</td>		LL of S - CDC	Sask Pulse Growers
CDC Pilgrim ● U of S - CDC Sask. Pulse Growers Green Cotyledon CDC QG-3 ⊕ U of S - CDC Sask. Pulse Growers CDC QG-4 ⊕ U of S - CDC Sask. Pulse Growers Spanish Brown CDC SB-3 ⊕ U of S - CDC Sask. Pulse Growers CDC SB-4 ⊕ U of S - CDC Sask. Pulse Growers CDC SB-4 ⊕ U of S - CDC Sask. Pulse Growers CDC SB-4 ⊕ U of S - CDC Sask. Pulse Growers CDC Blackstrap ⊕ U of S - CDC Sask. Pulse Growers CDC Superjet U of S - CDC Sask. Pulse Growers CDC Superjet U of S - CDC Sask. Pulse Growers Pinto Island AAFC(Lethbridge) Viterra Inc. Medicine Hat ♠ Seminis Vegetable Seeds CANTERRA SEEDS CDC WM-2 U of S - CDC Sask. Pulse Growers CDC WM-3 ⊕ U of S - CDC Sask. Pulse Growers Navy Bolt U of Guelph Hensell District Co-op Portage AAFC (Morden) CANTERRA SEEDS ACC Shock AAFC/U of Guelph Hensell District Co-op CDC Whitetrack ● U of S - CDC McDougal			
Green Cotyledon CDC QG-3 @ U of S - CDC Sask. Pulse Growers Spanish Brown CDC QG-4 @ U of S - CDC Sask. Pulse Growers CDC SB-3 @ U of S - CDC Sask. Pulse Growers CDC SB-4 @ U of S - CDC Sask. Pulse Growers CDC SB-4 @ U of S - CDC Sask. Pulse Growers CDC Blackstrap @ U of S - CDC Sask. Pulse Growers CDC Jet U of S - CDC Sask. Pulse Growers CDC Jet U of S - CDC Sask. Pulse Growers CDC Jet U of S - CDC Sask. Pulse Growers CDC Superjet U of S - CDC Sask. Pulse Growers Pinto Island AAFC(Lethbridge) Viterra Inc. Medicine Hat @ Seminis Vegetable Seeds CANTERRA SEEDS CDC WM-2 U of S - CDC Sask. Pulse Growers CDC WM-3 @ U of S - CDC Sask. Pulse Growers Navy E E Bolt U of Guelph Hensell District Co-op Portage AAFC (Morden) CANTERRA SEEDS AAC Shock AAFC/U of Guelph Hensell District Co-op CDC Whitetr			
CDC QG-3 ⊕ U of S - CDC Sask. Pulse Growers Spanish Brown			
CDC QG-4 ⊕ U of S - CDC Sask. Pulse Growers Spanish Brown CDC SB-3 ⊕ U of S - CDC Sask. Pulse Growers CDC SB-4 ⊕ U of S - CDC Sask. Pulse Growers DRY BEAN Elack CDC Blackstrap ⊕ U of S - CDC Sask. Pulse Growers CDC Blackstrap ⊕ U of S - CDC Sask. Pulse Growers CDC Superjet U of S - CDC Sask. Pulse Growers Pinto Sask. Pulse Growers Island AAFC(Lethbridge) Viterra Inc. Medicine Hat ♠ Seminis Vegetable Seeds CANTERRA SEEDS CDC WM-2 U of S - CDC Sask. Pulse Growers Portage AAFC (Morden) CANTERRA SEEDS Bolt U of Guelph Hensell District Co-op Portage AAFC (Morden) CANTERRA SEEDS AAC Shock AAFC/U of Guelph Hensell District Co-op CDC Whitetrack ● U of S - CDC McDougall Acres	2	U of S - CDC	Sask, Pulse Growers
Spanish Brown CDC SB-3 ⊕ U of S - CDC Sask. Pulse Growers CDC SB-4 ⊕ U of S - CDC Sask. Pulse Growers Black			
CDC SB-3 @ U of S - CDC Sask. Pulse Growers CDC SB-4 @ U of S - CDC Sask. Pulse Growers Black			
DRY BEAN Black CDC Blackstrap ∅ U of S - CDC Sask. Pulse Growers CDC Jet U of S - CDC Sask. Pulse Growers CDC Superjet U of S - CDC Sask. Pulse Growers Pinto Bland AAFC(Lethbridge) Viterra Inc. Medicine Hat ๗ Seminis Vegetable Seeds CANTERRA SEEDS CDC WM-2 U of S - CDC Sask. Pulse Growers CDC WM-3 ∅ U of S - CDC Sask. Pulse Growers Navy E Bolt U of Guelph Hensell District Co-op Portage AAFC (Morden) CANTERRA SEEDS AAC Shock AAFC/U of Guelph Hensell District Co-op CDC Whitetrack ④ U of S - CDC Small Red AAFC (Lethbridge) Viterra Inc. Macross		U of S - CDC	Sask. Pulse Growers
Black CDC Blackstrap @ U of S - CDC Sask. Pulse Growers CDC Jet U of S - CDC Sask. Pulse Growers CDC Superjet U of S - CDC Sask. Pulse Growers Pinto Island AAFC(Lethbridge) Viterra Inc. Medicine Hat @ Seminis Vegetable Seeds CANTERRA SEEDS CDC WM-2 U of S - CDC Sask. Pulse Growers CDC WM-3 @ U of S - CDC Sask. Pulse Growers Navy U Of S - CDC Sask. Pulse Growers Bolt U of Guelph Hensell District Co-op Portage AAFC (Morden) CANTERRA SEEDS AAC Shock AAFC (U of Guelph Hensell District Co-op CDC Whitetrack © U of S - CDC McDougall Acres Small Red AAFC (Lethbridge) Viterra Inc.	CDC SB-4 @	U of S - CDC	
Black CDC Blackstrap @ U of S - CDC Sask. Pulse Growers CDC Jet U of S - CDC Sask. Pulse Growers CDC Superjet U of S - CDC Sask. Pulse Growers Pinto Island AAFC(Lethbridge) Viterra Inc. Medicine Hat @ Seminis Vegetable Seeds CANTERRA SEEDS CDC WM-2 U of S - CDC Sask. Pulse Growers CDC WM-3 @ U of S - CDC Sask. Pulse Growers Navy U Of S - CDC Sask. Pulse Growers Bolt U of Guelph Hensell District Co-op Portage AAFC (Morden) CANTERRA SEEDS AAC Shock AAFC (U of Guelph Hensell District Co-op CDC Whitetrack © U of S - CDC McDougall Acres Small Red AAFC (Lethbridge) Viterra Inc.			
CDC Blackstrap ⊕ U of S - CDC Sask. Pulse Growers CDC Jet U of S - CDC Sask. Pulse Growers CDC Superjet U of S - CDC Sask. Pulse Growers Pinto			
CDC Jet U of S - CDC Sask. Pulse Growers CDC Superjet U of S - CDC Sask. Pulse Growers Pinto Island AAFC(Lethbridge) Viterra Inc. Medicine Hat & Seminis Vegetable Seeds CANTERRA SEEDS CDC WM-2 U of S - CDC Sask. Pulse Growers DC WM-3 U of S - CDC Sask. Pulse Growers Navy Bolt U of Guelph Hensell District Co-op Portage AAFC (Morden) CANTERRA SEEDS AAC Shock AAFC/U of Guelph Hensell District Co-op CDC Whitetrack O U of S - CDC McDougall Acres Small Red AAFC (Lethbridge) Viterra Inc.	Black		
CDC Superjet U of S - CDC Sask. Pulse Growers Pinto			
Pinto Island AAFC(Lethbridge) Viterra Inc. Medicine Hat & Seminis Vegetable Seeds CANTERRA SEEDS CDC WM-2 U of S - CDC Sask. Pulse Growers CDC WM-3 @ U of S - CDC Sask. Pulse Growers Mayy Bolt U of Guelph Hensell District Co-op Portage AAFC (Morden) CANTERRA SEEDS AAC Shock AAFC (U of Guelph Hensell District Co-op CDC Whitetrack © U of S - CDC McDougall Acres Small Red AAFC (Lethbridge) Viterra Inc.			
Island AAFC(Lethbridge) Viterra Inc. Medicine Hat ♠ Seminis Vegetable Seeds CANTERRA SEEDS CDC WM-2 U of S - CDC Sask. Pulse Growers CDC WM-3 ⊕ U of S - CDC Sask. Pulse Growers Navy Boit U of Guelph Hensell District Co-op Portage AAFC (Morden) CANTERRA SEEDS AAC Shock AAFC/U of Guelph Hensell District Co-op CDC Whitetrack ● U of S - CDC McDougall Acres Small Red AAFC (Lethbridge) Viterra Inc.		U of S - CDC	Sask. Pulse Growers
Medicine Hat ♠ Seminis Vegetable Seeds CANTERRA SEEDS CDC WM-2 U of S - CDC Sask. Pulse Growers CDC WM-3 ⊕ U of S - CDC Sask. Pulse Growers Navy Boit U of Guelph Hensell District Co-op Portage AAFC (Morden) CANTERRA SEEDS AAC Shock AAFC/U of Guelph Hensell District Co-op CDC Whitetrack ● U of S - CDC McDougall Acres Small Red AAFC (Lethbridge) Viterra Inc.			
CDC WM-2 U of S - CDC Sask. Pulse Growers CDC WM-3 @ U of S - CDC Sask. Pulse Growers Navy Bolt U of Guelph Hensell District Co-op Portage AAFC (Morden) CANTERRA SEEDS AAC Shock AAFC/U of Guelph Hensell District Co-op CDC Whitetrack I U of S - CDC McDougall Acres Small Red AAFC (Lethbridge) Viterra Inc.			
CDC WM-3 @ U of S - CDC Sask. Pulse Growers Navy Bolt U of Guelph Hensell District Co-op Portage AAFC (Morden) CANTERRA SEEDS AAC Shock AAFC/U of Guelph Hensell District Co-op CDC Whitetrack © U of S - CDC McDougall Acres Small Red AAFC (Lethbridge) Viterra Inc.			
Navy Hensell District Co-op Bolt U of Guelph Hensell District Co-op Portage AAFC (Morden) CANTERRA SEEDS AAC Shock AAFC (U of Guelph Hensell District Co-op CDC Whitetrack © U of S - CDC McDougall Acres Small Red			
Bolt U of Guelph Hensell District Co-op Portage AAFC (Morden) CANTERRA SEEDS AAC Shock AAFC/U of Guelph Hensell District Co-op CDC Whitetrack © U of S - CDC McDougall Acres Small Red AAFC (Lethbridge) Viterra Inc.		U of S - CDC	Sask. Pulse Growers
Portage AAFC (Morden) CANTERRA SEEDS AAC Shock AAFC/U of Guelph Hensell District Co-op CDC Whitetrack © U of S - CDC McDougal Acres Small Red			
AAC Shock AAFC/U of Guelph Hensell District Co-op CDC Whitetrack I U of S - CDC McDougall Acres Small Red AAFC (Lethbridge) Viterra Inc.			•
CDC Whitetrack Image: CDC W	U	. ,	
Small Red AC Redbond AAFC (Lethbridge) Viterra Inc.		•	
AC Redbond AAFC (Lethbridge) Viterra Inc.		U of S - CDC	McDougall Acres
			A fitzenze la c
		AAFC (Lethoridge)	viterra Inc.

CDC Sunburst ພ

flor de junio CDC Ray © Yellow

SOYBEAN see tables on page VR28 - VR29

Abbreviations Used in this List

Rudy Agro

Rudy Agro

U of S - CDC

U of S - CDC

AC	Agriculture Canada (Agriculture and Agri-Food Canada)
AAC	Agriculture Canada (Agriculture and Agri-Food Canada)
AAFC	Agriculture and Agri-Food Canada
CDC	Crop Development Centre
CPS	Crop Production Services
FCDC	Field Crop Development Centre
NDSU	North Dakota State University
NPZ	Norddeutsche Pflanzenzücht
OAC	Ontario Agricultural College
RAGT	Rouergue Auvergne Gévaudan Tarnais
SY	Syngenta Seeds Canada Inc.
U	University
U of S	University of Saskatchewan
USDA	United States Department of Agriculture
I ne distrib	utors listed in this table have distribution rights for the variety within Sa

The distributors listed in this table have distribution rights for the variety within Saskatchewan. Those distribution rights may be different outside of Saskatchewan and/or Western Canada.

Crop Kind, Class & Variety	Breeding Institution	Distributor
FIELD PEA		
Yellow		
Abarth @	Limagrain Netherlands	FP Genetics
AAC Aberdeen @ CDC Amarillo	AAFC U of S - CDC	Wagon Wheel Seed Corp. Sask. Pulse Growers
AAC Ardill	AAFC	Wagon Wheel Seed Corp
AAC Beyond @	AAFC	CANTERRA SEEDS
Boost O	DL Seeds	Pitura Seeds
CDC Boundless ©	U of S - CDC	SeCan
CDC Canary @	U of S - CDC	Sask. Pulse Growers
Caphorn @ AAC Carver @	DL Seeds AAFC	Valesco Genetics CANTERRA SEEDS
AAC Chrome @	AAFC	FP Genetics
CDC Citrine O	U of S - CDC	Sask. Pulse Growers
CDC Engage ©	U of S - CDC	Alliance Seeds
CDC Golden	U of S – CDC	Sask. Pulse Growers
	U of S – CDC U of S - CDC	Sask. Pulse Growers
CDC Inca û AAC Julius ©	AAFC	Sask. Pulse Growers FP Genetics
CDC Lewochko	U of S - CDC	Sask. Pulse Growers FP
AAC McMurphy @	AAFC	Genetics
CDC Meadow	U of S - CDC	Sask. Pulse Growers
AAC Planet ©	AAFC	SeedNet Inc
AAC Profit @	AAFC	FP Genetics
Prostar CDC Saffron	DL Seeds U of S - CDC	CANTERRA SEEDS Sask. Pulse Growers
CDC Spectrum @	U of S - CDC	Sask. Pulse Growers
CDC Tollefson @	U of S – CDC	Sask. Pulse Growers
CDC 5791	U of S – CDC	CANTERRA SEEDS
CDC 5845 OVUA Green	U of S – CDC	Alliance Seed
Blueman §	DL Seeds Inc.	SeedNet Inc.
CDC Forest @	U of S - CDC	Sask. Pulse Growers
CDC Greenwater	U of S - CDC	Sask. Pulse Growers
CDC Huskie 3	U of S - CDC	Sask. Pulse Growers
CDC Limerick	U of S - CDC	Sask. Pulse Growers
CDC Raezer CDC Rider ©	U of S - CDC U of S - CDC	Sask. Pulse Growers Sask. Pulse Growers
CDC Spruce @	U of S - CDC	Sask. Pulse Growers
CDC Striker	U of S - CDC	Sask. Pulse Growers
Maple		
CDC Blazer @	U of S - CDC	Sask. Pulse Growers
AAC Lorlie	AAFC	Wagon Wheel Seed Corp.
CDC Mosaic Dun	U of S - CDC	Sask. Pulse Growers
CDC Dakota §	U of S - CDC	Sask. Pulse Growers
Forage		
DL Delicious 🙂 VUA	DL Seeds	FP Genetics
DL Goldeye O VUA	DL Seeds	Riddell Seed Co.
CDC Horizon § CDC Jasper @	U of S - CDC U of S - CDC	Sask. Pulse Growers Sask. Pulse Growers
DL Lacross	DL Seeds	SeedNet Inc
CHICKPEA Kabuli		
Amit (B-90) @ §	ARO Volcani Centre	AGT Foods Canada
CDC Frontier	U of S - CDC	SPG
CDC Lancer O	U of S - CDC	SPG
CDC Leader	U of S - CDC U of S - CDC	SPG
CDC Orion CDC Orkney ©	U of S - CDC U of S - CDC	SPG SPG
CDC Palmer @ §	U of S - CDC	SPG
CDC Pasqua @	U of S - CDC	SPG
CDC Pearl 0	U of S - CDC	SPG
Desi	11 (0.00-	
CDC Consul	U of S - CDC	SPG
CDC Cory § CDC Kala @	U of S - CDC U of S - CDC	SPG SPG
CDC Sunset ©	U of S - CDC	SPG
FABA BEAN Coloured Flower (normal tanni	n)	
Allison ©	DL Seeds Inc.	Prairie Fava
Dosis 😂	NPZ	SeedNet Inc.
Fabelle @	DL Seeds Inc.	SeedNet Inc.
Futura	NPZ	DL Seeds
Victus ©	DL Seeds Inc. DL Seeds Inc.	Valesco Genetics Valesco Genetics
White Flower (low tannin)		
Navi ©	AGri Obtentions	KGB Meier Farms
DL Nevado 🕴	DL Seeds Inc.	Stamp Seeds
CDC 1089 O	U of S - CDC	Sask. Pulse Growers
CDC 1310 O	U of S - CDC	Sask. Pulse Growers
CDC 1142 ©	U of S - CDC	Sask. Pulse Growers

Notes)
-------	---